

Operator Assisted Drive Test Report

Surat City & nearby Area 25th July to 31st July 2024 by TRAI Regional office Jaipur

<u>Key Performance Indicators:</u> All TSPs have met the Drop Call Rate (DCR) benchmark of 2%. All TSPs have met the Call Setup Success Rate (CSSR) of 95%.

The Operator Assisted Drive Test has been carried out by Regional Office, Jaipur with the help of Service Providers in Surat City and surrounding areas from 9:00 AM to 8:00 PM during 25th July to 31st July. The drive test covered drive route of 222 KMs & 6 no hotspots over a period of 3 days. Approximately 430 calls were made for each of the networks: three 2G networks, one 3G networks and three LTE /5G networks covering four TSPs.

Overview Voice Summary Data Summary

Overview

Regional Office, TRAI Jaipur conducted Operator Assisted Drive Test from 30th July 2024 to 31st July 2024 covering **Surat city & Surrounding Areas**. The performance of Airtel, BSNL, Vodafone Idea and Jio was monitored across various technologies (2G, 3G and 4G). The test results obtained from these drive tests were utilized to assess the network quality for Voice and Data services.

Voice: Coverage, Quality, Handover Success Rate, Call Setup Success Rate, Drop Call Rate and Block Call Rate.

Data: Download Throughputs,

Drive Test Details:

Voice Tests: Calls were made for 90 sec duration with a wait time of 10 sec between calls in all technologies. The drive test covered a drive route of approximately 222 KMs. Approximately 430 calls were made for each of the networks: three 2G (Lock Mode) networks, two 3G (Dual mode) networks and three VoLTE /5G networks covering 4 unique TSPs.

Data Tests:

Dynamic data test was conducted for 218 kms for download throughput in all technologies. 2G – measurement – UE Locked in 2G file size- 500KB

3G - measurement - UE in 3G File Size- 20MB

4G - measurement - UE in LTE /5G File Size- 40MB

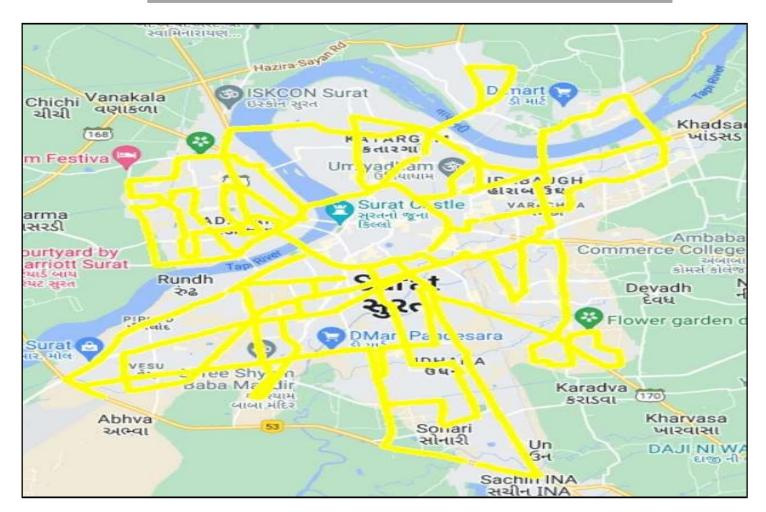
Static data tests on 6 hotspots

- 1. Surat Dist Court (Athwa Lines Area)
- 2. Surat Civil Hospital (Ring road)
- 3. VR Mall (Dummas road)
- 4. Prime Arcade (Adajan)
- 5. PVR INOX (Sarthana)
- 6. APMC Market (Ring road)

Service	Specifications
Download	2G (Locked) - 500KB, 3G (Dual) - 20 MB, 4G (Free) - 40 MB
Upload	2G (Locked) - 100KB, 3G (Dual) - 5 MB, 4G (Free) - 10 MB
Web Browsing	3 links of e/m commerce website www.amazon.in, www.flipkart.com and PayTm
Latency	32 Bytes on www.google.com

Overview

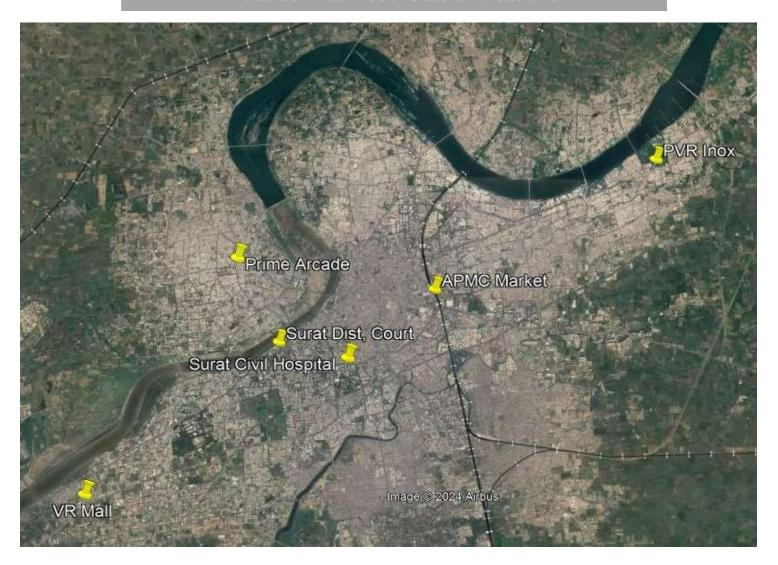
Voice & Dynamic Data Test Drive Route



Date	Test Scenario	Area to be Covered
25-07-2024	Hot Spots- 2G/3G/4G/5G Static Data Tests	Hotspot: Surat Dist Court, Surat Civil Hospital, VR Mall, Prime Arcade
26-07-2024	2G/3G/4G Voice and 3G/4G/5G Dynamic Data	Starting Point : Surat, Ankleshwar, Jagadia, Rajpipla, Kevadiya.
27-07-2024	2G/3G/4G Voice and 3G/4G/5G Dynamic Data	Starting Point: Kevadiya, Nasvadi, Kosindra, Bodeli, Pavijetpur, chhota udaipur
30-07-2024	2G/3G/4G Voice and 3G/4G/5G Dynamic Data	Starting Point: Athwagate, Parlepoint, Pipolod, Magdalla Road, Vesu, City Light, Ghod dod road, Bhimrad, Althan, Bamroli, Sachin, Udhna, Adajan, Katargam, Amroli, Ahwinikumar road
31-07-2024	2G/3G/4G Voice and 3G/4G/5G Dynamic Data &Hot Spots- 2G/3G/4G/5G Static Data Tests	Starting Point: Majura Gate, Bamroli, Pandesara, Udhana, Dindoli, Limbayat, Godadara, Punagam, varachha, Mota Varachha, Ring road. Hotspot:- PVR Indox (Varachha), APMC Market

Overview

Data Service Test- Static Locations

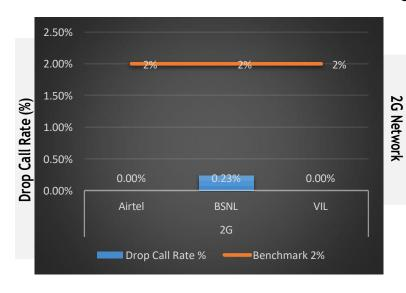


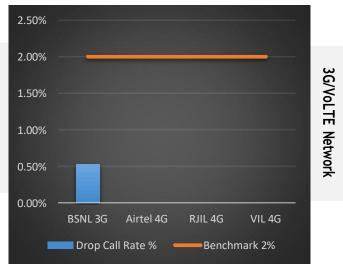
Hotspot Locations

- 1. Surat Dist Court (Athwa Lines Area)
- 2. Surat Civil Hospital (Ring road)
- 3. VR Mall (Dummas road)
- 4. Prime Arcade (Adajan)
- 5. PVR INOX (Sarthana)
- 6. APMC Market (Ring Road)

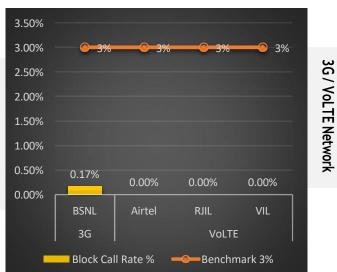
Voice Calls

QoS compliance of the TSPs in **Surat City & Nearby area** for Voice across technologies 2G/3G/4G-VoLTE:









KPIs		2G		3G	4G		
KFIS	Airtel	BSNL	VIL	BSNL	Airtel	RJIL	VIL
Drop Call Rate %	0.00%	0.23%	0.00%	0.53%	0.00%	0.00%	0.00%
Block Call Rate %	0.00%	0.47%	0.00%	0.17%	0.00%	0.00%	0.00%

- a) All TSPs have met the 2% QOS benchmark of Drop Call Rate (DCR%).
- b) Call Block Rate (CBR%) benchmark of 3% was achieved by all TSP's.

Voice Calls

Key Observations

Coverage

a) Percentage of coverage samples for 2G ≥ -85 dBm.

TSDo	2G				
TSPs	Airtel	BSNL	VIL		
Coverage %	99.19%	75.38%	99.99%		

b) Percentage of coverage samples for 3G ≥ -90 dBm

TSPs	3G
	BSNL
Coverage %	74.13%

c) Percentage of coverage samples for LTE ≥ -110 dBm.

TSPs		VoLTE				
	Airtel	JIO	VIL	BSNL		
Coverage %	99.99%	99.99%	99.26%	24.62%		

d) Percentage of time spent on 3G/4G network

TCDo	3 G	VoLTE				
TSPs	BSNL	Airtel	JIO	VIL	BSNL	
Time spent on 3G/4G Network %	99.67%	100%	100%	99.93%	0.25%	

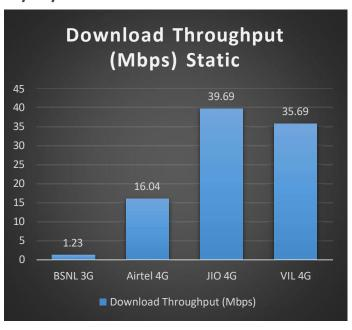
Data Services Static

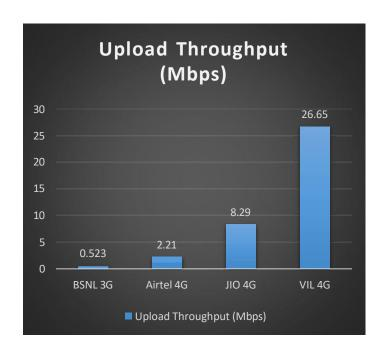
Key Observations

Data was tested at 5 locations .Following services were tested: Data Download/Upload, Latency (www.google.com), and Web browsing (Flipkart, Amazon, Paytm)

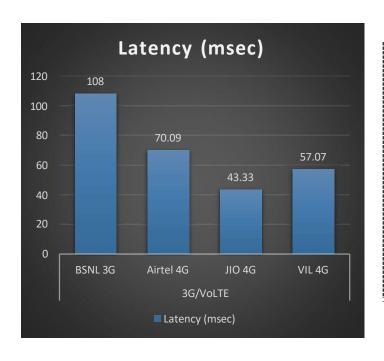
Data Download and Upload Performance Static (Mbps)

3G/4G/ Network:

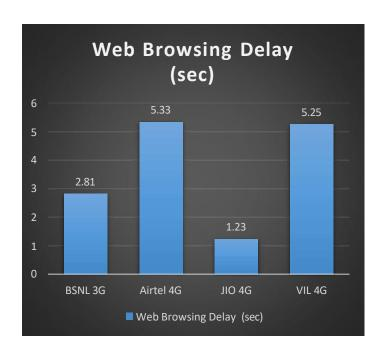




Latency (ms)



Web Browsing (Sec)



Key Observations

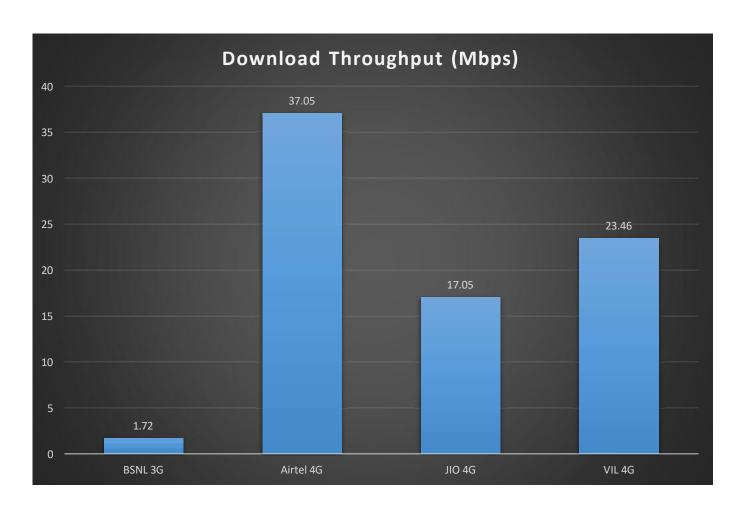
Data Services Dynamic

Dynamic Data was tested for whole voice route. Download Throughput was tested.

Data Download Performance (kbps) - Dynamic

3G/4G/ Network:

	3G/VoLTE				
Data Services Dynamic	BSNL 3G	Airtel 4G	JIO 4G	VIL 4G	
Download Throughput (Mbps)	1.72	37.05	17.05	23.46	



Summary

		2G				
Voice Call	Airtel	BSNL	VIL			
Call Attempt	409	429	461			
Blocked Call Rate (%)	0%	0.47%	0%			
CSSR% (Accessibility)	100%	99.53%	100%			
Drop Call Rate (%)	0%	0.23%	0%			
Mobility HOSR (%)	97.75%	98.39%	98.18%			
Rx Quality (%)	93.74%	95.18%	94.61%			
Average CST Sec	3.74	4.24	3.06			

	3G/VoLTE				
Voice Call	BSNL 3G	Airtel VoLTE	JIO VoLTE	VIL VoLTE	
Call Attempt	450	434	415	466	
Blocked Call Rate (%)	0.17%	0%	0%	0%	
CSSR% (Accessibility)	98.24%	100%	100%	100%	
Drop Call Rate (%)	0.53%	0%	0%	0%	
Mobility HOSR (%)	98.46%	99.9%	99.97%	100%	
Rx Quality (%)	95.02%	91.61%	94.27%	87.61%	
Average CST Sec	3.21	1.34	1.05	0.51	

Summary

	2G				
Data Services Static	Airtel	BSNL	VIL		
Download Throughput (kbps)	162.43	70	124.93		
Upload Throughput (kbps)	61.79	30	57.98		
Web Browsing Delay (sec)	27.60	9.28	32.28		
Latency (msec)	291.32	270	191.67		

Data Camilana Statio	3G / 4G				
Data Services Static	BSNL 3G	Airtel 4G	JIO 4G	VIL 4G	
Download Throughput (Mbps)	1.23	16.04	39.69	35.69	
Upload Throughput(Mbps)	0.523	2.21	8.29	26.65	
Video Streaming Delay (sec)	5.78	0.96	0.29	NA	
Web Browsing Delay (sec)	2.81	5.33	1.23	5.25	
Latency (msec)	108	70.09	43.33	57.07	

Surat Dist Court (Athwa Lines	2G				
Area)	Airtel	BSNL	VIL		
Download Throughput (kbps)	209.46	56	120		
Upload Throughput (kbps)	52.6	23	92.7		
Web Browsing Delay (sec)	26.29	7.8	36.1		
Latency (msec)	185.35	456	170		

Circil Hannital	2G					
Civil Hospital	Airtel	BSNL	VIL			
Download Throughput (kbps)	161.97	76	96.1			
Upload Throughput (kbps)	37.22	44	46.17			
Web Browsing Delay (sec)	28.31	8.6	26.64			
Latency (msec)	264.14	532	191			

VP Mall (dummes read)	2G				
VR Mall (dummas road)	Airtel	BSNL	VIL		
Download Throughput (kbps)	149.47	82	109		
Upload Throughput (kbps)	81.27	51	22.4		
Web Browsing Delay (sec)	27.2	5.2	36		
Latency (msec)	273.98	532	229		

Drimo Aroodo (Adojon)	2G					
<u>Prime Arcade (Adajan)</u>	Airtel	BSNL	VIL			
Download Throughput (kbps)	130.1	87	177			
Upload Throughput (kbps)	69.37	43	124			
Web Browsing Delay (sec)	26.79	6.7	25			
Latency (msec)	278.39	553	163			

PVR INOX (Sarthana)	2G					
	Airtel	BSNL	VIL			
Download Throughput (kbps)	214.66	82	131			
Upload Throughput (kbps)	67.53	36	30.15			
Web Browsing Delay (sec)	28.01	9.3	42			
Latency (msec)	315.18	632	189			

APMC (Market yard)	2G				
APMC (Market yard)	Airtel	BSNL	VIL		
Download Throughput (kbps)	108.94	77	116.47		
Upload Throughput (kbps)	62.76	32	32.48		
Web Browsing Delay (sec)	29	13.7	27.91		
Latency (msec)	430.87	436	208		

Data Services static

Surat Dist Court (Athwa Lines	3G	4G		
<u>Area</u>)	BSNL	Airtel	JIO	VIL
Download Throughput (mbps)	1.92	15.15	68.82	40.7
Upload Throughput (mbps)	0.432	0.6	8.36	28
Video Streaming Delay (Secs.)	5.6	1.18	0.31	NA
Web Browsing Delay (sec)	2.9	5.37	1.09	4.67
Latency (msec)	112	66.48	42	49.7

0	3G	4G			
Civil Hospital	BSNL	Airtel	JIO	VIL	
Download Throughput (mbps)	1.82	16.24	23.85	25.81	
Upload Throughput (mbps)	0.732	1.11	7.95	28.15	
Video Streaming Delay (Secs.)	5.4	0.88	0.28	NA	
Web Browsing Delay (sec)	4.2	5.09	1.23	5.86	
Latency (msec)	124	75.34	35	53.73	

	3G 4G				
VR Mall (dummas road)	BSNL	Airtel	JIO	VIL	
Download Throughput (mbps)	1.72	20.25	31.48	23.4	
Upload Throughput (mbps)	0.652	1.26	8.13	11	
Video Streaming Delay (Secs.)	13.2	0.85	0.30	NA	
Web Browsing Delay (sec)	4.1	5.03	1.24	5.3	
Latency (msec)	118	66.1	43	49.8	

Data Services static

<u>Prime Arcade (Adajan)</u>	3G		4G		
	BSNL	Airtel	JIO	VIL	
Download Throughput (mbps)	1.42	19.25	56.33	41	
Upload Throughput (mbps)	0.814	1.17	8.7	36	
Video Streaming Delay (Secs.)	12.8	1.04	0.27	NA	
Web Browsing Delay (sec)	6.2	5.37	1.31	5	
Latency (msec)	114	74.48	56	73	

DVB INOV (Southann)	3G	4G			
PVR INOX (Sarthana)	BSNL	Airtel	JIO	VIL	
Download Throughput (mbps)	1.53	16.16	31.95	26.7	
Upload Throughput (mbps)	0.35	1.22	8.61	24	
Video Streaming Delay (Secs.)	7.2	0.89	0.30	NA	
Web Browsing Delay (sec)	3.4	6.01	1.3	5.7	
Latency (msec)	127	72.6	42	61.87	

	3G		4G	
APMC (Market yard)	BSNL	Airtel	JIO	VIL
Download Throughput (mbps)	1.32	16.04	25.74	56.53
Upload Throughput (mbps)	0.65	7.88	8	32.73
Video Streaming Delay (Secs.)	8.5	0.91	0.28	NA
Web Browsing Delay (sec)	3.1	5.13	1.26	4.95
Latency (msec)	118	65.52	42	54.3

Coverage Details

RF Coverage relates to the geographical footprint within the system that has sufficient RF signal strength to provide for a call session. The Coverage rate is calculated on the basis of % of samples in which the Rx level \geq -85 dBm, RSCP is \geq -90 dBm & RSRP \geq -110dBm. The details are as follows.

TSP	Coverage Rate %
Airtel 2G	99.19%
BSNL 2G	75.38%
VIL 2G	99.99%
BSNL 3G	74.13%
BSNL 4G	24.62%
Airtel VoLTE	99.99%
Jio VoLTE	99.99%
VIL VoLTE	99.26%



Coverage Details

TSP-AIRTEL

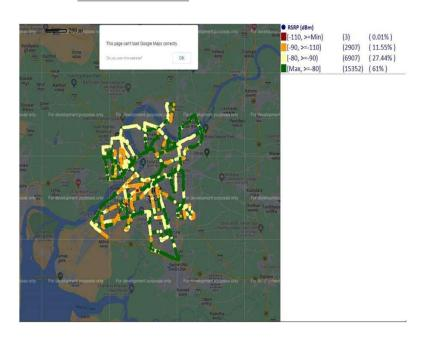
Technology	Coverage %
2G	99.19%
VoLTE	99.99%

2G

dygra	This page can't load Google Map	s correctly.	ert purposes only	For development	RxLevel [-95, >=Min) [-85, >=-95)	(2) (197)	(0.01%)
Kachhol Jenes M	Do you can this website?	ОК	Velana	Choryesi 104ini	[-75, >=-85]	(2683)	(10.89%)
NAME OF THE PARTY WASHINGTON		CO CONTRACTOR OF THE PARTY			[Max, >=-75]	(21744)	(88.3%)
Selat Naman V BAF5.53	Saintenan Q			Kamzej sukht			
vat Diren			LASKANA				
only For development purposes	only For Sevelopment purpose	Forgueen	or purposed only	For Sevelopment			
	en Rastoni Botanical		486	28			
		121		Sheet As Face			
		O Victor C		Marki			
1			A District				
- 100 Q		alille	Q Ambaba Survive				
only For development purposes		a or developm					
				Chalthan Tantithaya acetus didigns			
				Marrie O			
	Abhra			SECTIVE SECTION			
Dumas	-						
208		Sachii NA		IL Care Co			
only For development purposes	only. For development purpose	s only For revelopm	withing the poses only	For occul ginen			
	China da travean	Cansad (T)		100			
				1 2/-			

	2G				
Overall RxLevel	# Samples	% PDF	Legen ds		
[Max, >=- 75]	21744	88.30%			
[-75, >=-85)	2683	10.89%			
[-85, >=-95)	197	0.80%			
[-95, >=Min)	2	0.01%			
Total	24626	100.00			

VoLTE



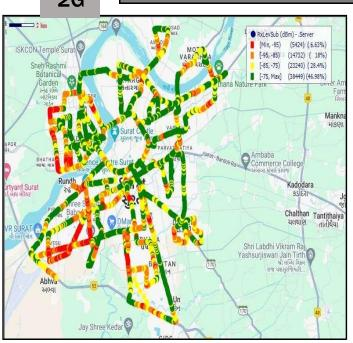
VoLTE /5G			
Overall RSRP	# Samples	% PDF	Legen ds
[Max, >=-80]	15352	61.00%	
[-80, >=-90)	6907	27.44%	
[-90, >=-110)	2907	11.55%	
[-110, >=Min)	3	0.01%	
Total	25169	100.00	·

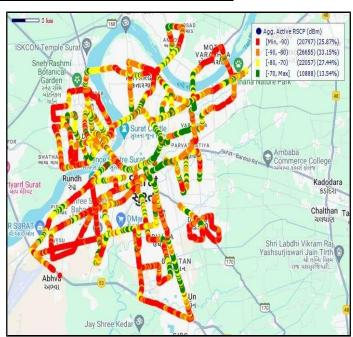
TSP-BSNL

Technology	Coverage %
2 G	75.38%
3G in Auto Mode	74.13%

3G

2G





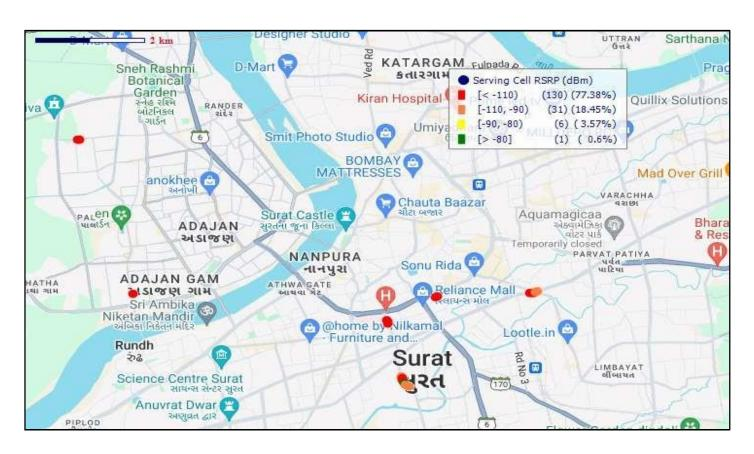
2G				
Overall RxLevel	# Samples	% PDF	Legends	
[Max, >=-75]	38449	46.98%		
[-75, >=-85)	23240	28.4%		
[-85, >=-95)	14732	18%		
[-95, >=Min)	5424	6.62%		
Total	81845	100%		

	3 G		
Overall RSCP	# Samples	% PDF	Legends
[Max, >=-70]	10888	13.54%	
[-70, >=-80)	22057	27.44%	
[-80, >=-90)	26655	33.15%	
[-90, >=Min)	20797	25.87%	
Total	80397	100%	

Coverage Details

TSP-BSNL

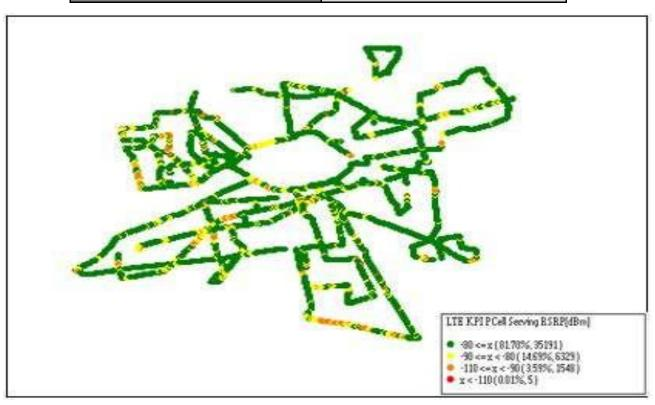
Technology	Coverage %
VoLTE in Auto Mode	24.62%



VoLTE				
Overall RSRP	# Samples	% PDF	Legends	
[Max, >=-80]	1	0.6%		
[-80, >=-90)	6	3.57%		
[-90, >=-110)	31	18.45%		
[-110, >=Min)	130	77.38%		
Total	168	100%		

JIO

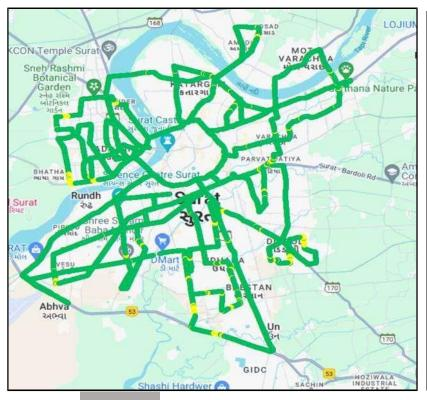
VoLTE	99.99%
Technology	Coverage %



VoLTE /5G				
Overall RSRP	# Samples	% PDF	Legends	
[Max, >=-80]	35191	81.70%		
[-80, >=-90)	6329	14.69%		
[-90, >=-110)	1548	3.59%		
[-110, >=Min)	5	0.02%		
Total	43073	100%		

VIL

Technology	Coverage Rate %
2G	99.99%
VoLTE	99.26%



2G			
Overall RxLevel	# Sample s	% PDF	Legend s
[Max, >=-75]	43629	97.2%	
[-75, >=-85)	1248	2.79%	
[-85, >=-95)	6	0.01%	
[-95, >=Min)	0	0%	
Total	44883	100%	

VolTE

2G

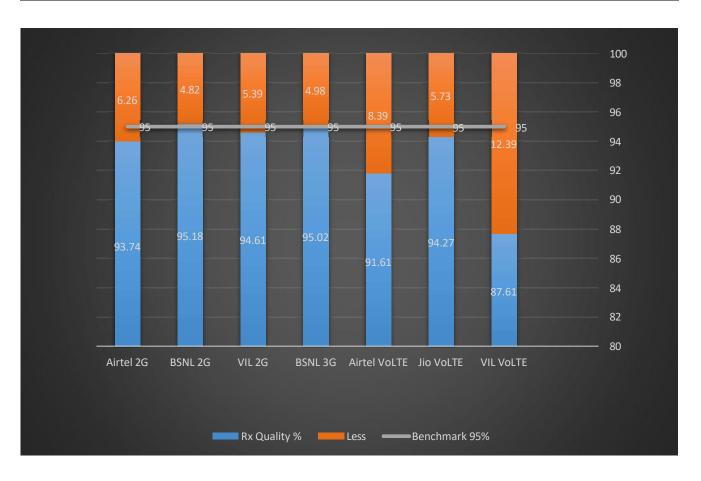


VoLTE /5G			
Overall RSRP	# Samples	% PDF	Legends
[Max, >=- 80]	8993	35.72%	
[-80, >=- 90)	8831	35.08%	
[-90, >=- 110)	7164	28.46%	
[-110, >=Min)	185	0.74%	
Total	25173	100	

II. Quality Details

For measuring voice quality, as per the QoS norms, RxQual <=5 for GSM TSPs, EcNo >= -14 dBm for 3G TSP sand SINR >0 in case of VoLTE is considered to be good, where as quality beyond this benchmark is considered to be bad. The benchmark should usually be \geq 95%.

<u>TSP</u>	Rx Quality %
Airtel 2G	93.74%
BSNL 2G	95.18%
VIL 2G	94.61%
BSNL 3G	95.02%
Airtel VoLTE	91.61%
Jio VoLTE	94.27%
VIL VoLTE	87.61%

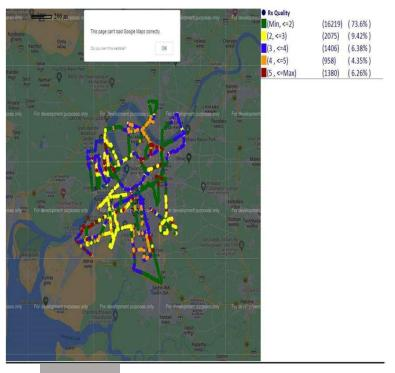


II. Quality Details

Airtel

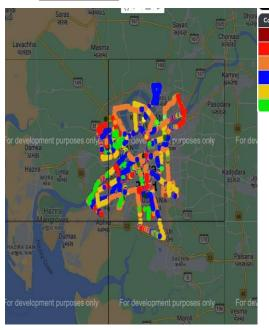
Technology	Rx Quality %
2G	93.74%
VoLTE	91.61%

2G



Overall Rx Quality	# Samples	% PDF	Legends
(Min, <=2)	16219	73.60%	
(2, <=3)	2075	9.42%	
(3 , <=4)	1406	6.38%	
(4 , <=5)	958	4.35%	
(5 , <=Max)	1380	6.25%	
Total	22038	100%	

VoLTE



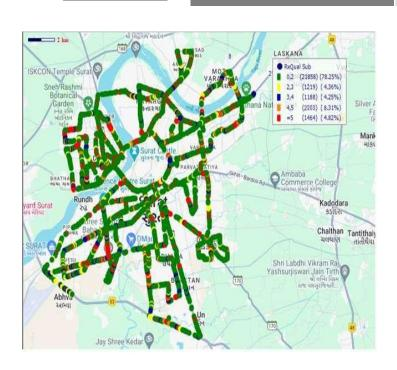
olor	Range	Count	Per
	(Min,<=-6)	(58)	(0.23%)
	(-6,0)	(2048)	(8.16%)
	(0,5)	(5673)	(22.61%)
	(5, 10)	(8578)	(34.19%)
	(10, 15)	(6711)	(26.75%)
	(15, Max)	(2020)	(8.05%)

Overall SINR	# Samples	% PDF	Legends
(Min, <=6)	58	0.23%	
(-6, <=0)	2048	8.16%	
(0, <=5)	5673	22.61%	
(5, <=10)	8578	34.19%	
(10, <=15)	6711	26.74%	
(15, <=Max)	2020	8.05%	
Total	25088	100.00	

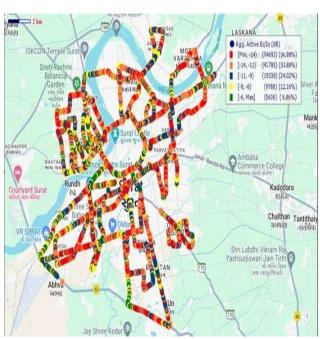
BSNL

Technology	Rx Quality %
2G	95.18%
3G	95.02%

3G



2G



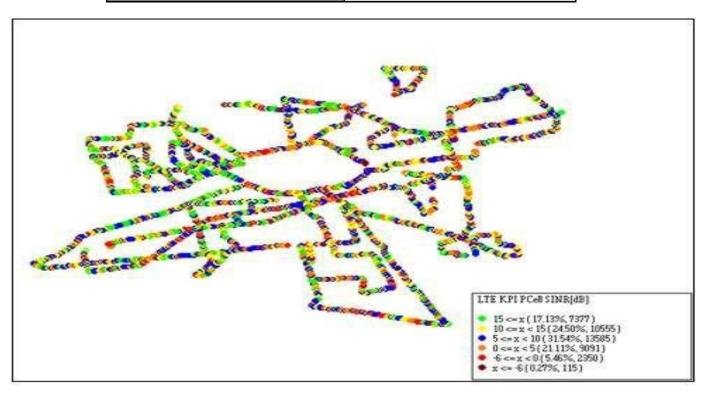
Overall Rx Quality	# Samples	% PDF	Legends
(Min, <=2)	21858	78.25%	
(2, <=3)	1219	4.36%	
(3 , <=4)	1188	4.25%	
(4 , <=5)	2203	8.31%	
(5 , <=Max)	1464	4.83%	
Total	27932	100%	

Overall Ec/No	# Samples	% PDF	Legends
(Max, <=-6)	5606	6.96%	
(-6, <=-9)	9788	12.16%	
(-9, <=-11)	19338	24.02%	
(-11, <=-14)	41785	51.88%	
(-14, <= Min)	04693	4.98%	
Total	81210	100%	

For measuring voice quality, as per the QoS norms, RxQual <= 5 for GSM TSPs, EcNo >= -14 dBm for 3G TSP sand SINR >0 in case of VoLTE is considered to be good, where as quality beyond this benchmark is considered to be bad. The benchmark should usually be \geq 95%.

JIO

Technology	Rx Quality %
VoLTE	94.27%



Overall SINR	# Samples	% PDF	Legends
(Min, <=-6)	115	0.27%	
(-6, <=0)	2350	5.46%	
(0, <=5)	9091	21.11%	
(5, <=10)	13585	31.53%	
(10, <=15)	10555	24.5%	
(15, <=Max)	7377	17.13%	
Total	43073	100%	

VIL

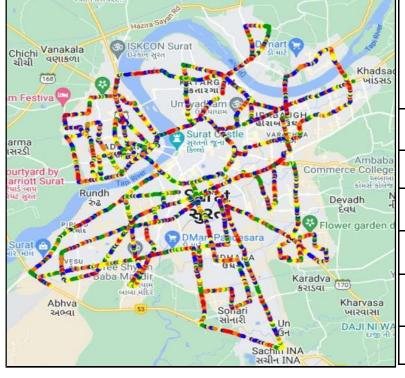
Technology	Rx Quality %
2G	94.61%
4G	87.61%

2G



Overall Rx Quality	# Samples	% PDF	Legends
(Min, <=2)	15648	73.22%	
(2, <=3)	1854	8.68%	
(3, <=4)	1819	8.51%	
(4 , <=5)	898	4.2%	
(5 , <=Max)	1151	5.39%	
Total	21370	100	

VoLTE



Overall SINR	# Samples	% PDF	Legend s
(Min, <=0)	3117	12.39%	
(0, <=5)	4874	19.37%	
(5, <=10)	6199	24.63%	
(10, <=15)	5653	22.46%	
(15, <=Max)	5323	21.15%	
Total	25166	100	

TSP	% of Time Spent on 3G/VoLTE
BSNL 3G	99.67%
BSNL4G	0.25%
Airtel VoLTE	100%
Jio VoLTE	100%
VIL VoLTE	99.93%

