

Operator Assisted Drive Test Report

For

Bengaluru

24th to 28th July 2023 Bengaluru - Devanahalli NH - 70 Kms (27th Jul 2023)

Bengaluru City & Surrounding Area - 350 Kms (24th to 26th & 28th Jul 2023)

TRAI RO, Bengaluru Operator-Assisted

Key Performance Indicators:

- All TSPs have met the 2% QOS benchmark of Drop Call Rate.
- All TSPs have met the 3% QOS benchmark of Call Block Rate except BSNL 2G.
- All 2G/3G/4G TSPs have not met the Rx Quality except BSNL 2G & VIL 2G.
- All 2G/3G/4G TSPs have met the Mobility HOSR except BSNL 3G.

The Operator Assisted Drive Test has been carried out by Regional Office, Bangalore with the help of Service Providers from 24th to 28th Jul 2023 The drive test covered the route of 420 KMs including NH of 70 Kms & 6 hotspots. Approximately 750 calls were made for each of the 7 networks: three 2G networks, one 3G network and three LTE networks covering four TSPs.



Regional Office, TRAI Bengaluru conducted Operator Assisted Drive Test from 24th to 28th Jul 2023 covering various locations in **Bengaluru & surrounding region**. The performance of Airtel, BSNL, Vodafone Idea and Jio were monitored across various technologies (2G, 3G and 4G/4G). The test results obtained from these drive tests were utilized to assess the network quality for Voice and Data services in terms of

Voice: Coverage, Quality, Hand Over Success Rate, Call Setup Success Rate, Drop Call Rate and Block Call Rate.

Data: Download and Upload Throughputs, Web Browsing Delay and Latency

Drive Test Details:

Voice Tests: Calls were made for 90 sec duration with wait time of 10 sec between calls in all technologies. The drive test covered a drive route of approximately 420 KMs including NH of 70 Kms over a period of 5 days from 24th to 28th Jul 2023. Approximately 750 calls were made for each of the 7 networks: three 2G (Lock Mode) networks, one 3G (Dual mode) networks and three 4G network covering 4 unique TSPs.

Data Tests: Dynamic data test (Test Data on Move) was conducted for 420 KMs including NH of 70 Kms over a period of 4 days for download throughput for 3G & 4G technology. Data Tests were performed at 6 static locations; three 2G (Lock mode) networks, one 3G (Dual mode) networks and three 4G (Free mode) networks covering 4 unique TSPs were tested. All the data through put figure mentioned in the report are based on the average value.

* For Voice and Data KPI's, 2G measurement is done with UE locked on 2G, 3G measurement is done with UE in Dual mode (2G & 3G) and 4G measurement is done with UE in Free Mode.

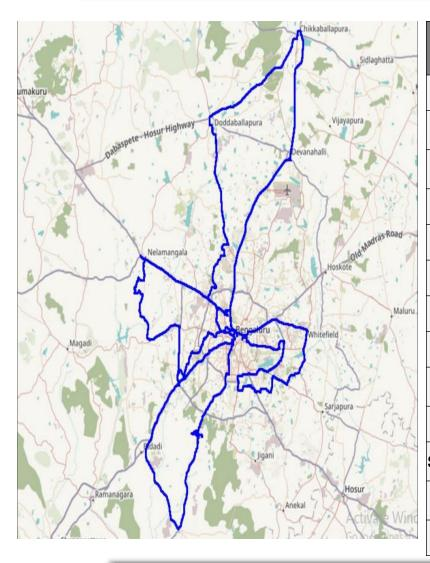
* 3G KPI's which are calculated from UE in Dual Mode (2G & 3G) includes samples and events of 2G.

* 4G KPI's which are calculated from the UE in Free Mode included samples and events of 2G & 3G.

Service	Specifications					
Download	2G (Locked) - 500KB, 3G (Dual) - 20 MB, 4G (Free) - 40 MB					
Upload	2G (Locked) - 100KB, 3G (Dual) - 5 MB, 4G (Free) - 10 MB					
Web Browsing	3 links of e/m commerce website www.amazon.in, www.flipkart.com and PayTm					
Latency	32 Bytes on www.google.com					
Video Streaming	130 secs clip					

Overview

Voice & Dynamic Data Test (Data Test on Move) Drive Route



Areas covered						
TRAI Office	Desara Halli					
Banashankari temple	Bengaluru University					
AOL International Centre	Kommaghatta					
Guhantra Resort	Ramasandra					
Harohalli KSRTC	LK Convention Hall					
Bidadi	Kakkapalya					
ITPL Metro station	Nelamangala Town					
Varthur PS	Devanahalli					
Dechtholan Sarjapura	Chikkaballapur					
Kasavanahalli	Doddaballapur					
Sri Vinayaka Nursery	Yelahanka Air Station					
Gopalan Innovation Mall	Yeshwanthpur					
Garuda Mall						

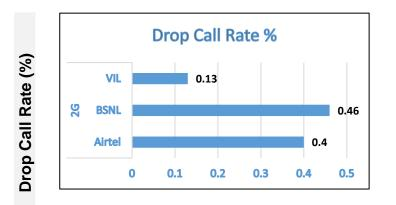
Data Service Test- Static Locations



- 1. Art of Living International Centre
- 2. Majestic Railway Station
- 3. Satellite Bus Stand, Mysuru Road
- 4. BDA Shopping Mall, Koramangala
- 5. Byppanahalli Metro Station
- 6. Manyatta Tech Park

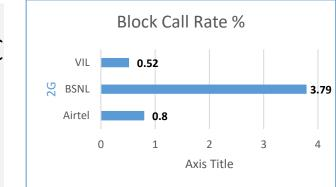
Voice Calls

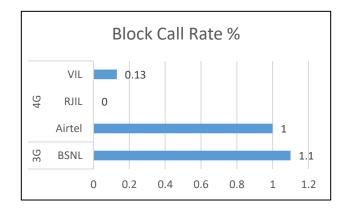
Key Observations



QoS compliance of the TSPs for Voice across technologies 2G/3G/4G-4G:

Drop Call Rate (%) 0.52 VIL 4G JIO 0.13 0.37 Airtel ЗG BSNL 1.7 0.5 0 1 1.5 2





	2G		3G	4G			
KPIs	Airtel	BSNL	VIL	BSNL	Airtel	RJIL	VIL
Drop Call Rate %	0.4	0.46	0.13	1.7	0.37	0.13	0.52
Block Call Rate %	0.8	3.79	0.52	1.1	1	0	0.13

- a) All TSPs have met the 2% QOS benchmark of Drop Call Rate.
- b) All TSPs have met the 3% QOS benchmark of Call Block except BSNL 2G.

Voice Calls

Key Observations

Coverage

a) Percentage of coverage samples for $2G \ge -85$ dBm.

	2G					
TSPs	Airtel	BSNL	VIL			
Coverage%	72	82.7	90.75			

b) Percentage of coverage samples for $3G \ge -90 \text{ dBm } \& \text{LTE} \ge -110 \text{ dBm}$.

	3G	4G		
TSPs	BSNL	Airtel	JIO	VIL
Coverage %	73	98	95.6	97.14

c) Percentage of time spent on 3G/4G network

	3G		4G	
TSPs	BSNL	Airtel	JIO	VIL
Time Spent on 3G/4G%	95.4	100	100	99.84

City Level Summary

Voice Call	2G				
	Airtel	BSNL	VIL		
Call Attempt	751	948	774		
Blocked Call Rate (%)	0.8	3.79	0.52		
CSSR% (Accessibility)	99.21	96.15	99.48		
Drop Call Rate (%)	0.4	0.46	0.13		
Rx Quality (%)	92	96.6	97.56		
Mobility HOSR (%)	98	95.22	97.22		

	3G/4G					
Voice Call	BSNL 3G	Airtel 4G	JIO 4G	VIL 4G		
Call Attempt	879	815	788	763		
Blocked Call Rate (%)	1.1	1	0	0.13		
CSSR% (Accessibility)	98.3	99	99.9	99.87		
Drop Call Rate (%)	1.7	0.37	0.13	0.52		
Rx Quality (%)	91.5	94	89.3	92.48		
Mobility HOSR (%)		99.9	98.3	99.12		

Data Services Static

Data was tested at 6 locations .Following services were tested: Data Download/Upload, Latency (www.google.com), and Web browsing (Flipkart, Amazon, PayTm)

Data Download, Upload Performance (Mbps), Web Browsing delay, Video Streaming and Latency 3G/4G

3G/4G/ Network:



City Level Summary(contd.)

Data Services Static	2G			
	Airtel	BSNL	VIL	
Download Throughput (kbps)	147.64	35.56	89.48	
Upload Throughput (kbps)	16.79	22.25	68.4	
Web Browsing Delay (sec)	133.71	15.17	56.4	
Latency (msec)	244.17	316	116	

	3G/4G					
Data Services Static	BSNL 3G	Airtel 4G	JIO 4G	VIL 4G		
Download Throughput (mbps)	2.456	19.33	27.7	22.7		
Upload Throughput (mbps)	0.71	10.22	6.12	16.83		
Web Browsing Delay (sec)	5.59	7.95	3.05	7.4		
Video Streaming Delay (sec)		0.92	0	0.9		
Latency (msec)	361	58.23	50	55		

Data Services Dynamic	3G/4G					
(Data Test on Move)	BSNL 3G	Airtel 4G	JIO 4G	VIL 4G		
Download Throughput (mbps)	3.55	10.31	16.69	25.07		
Upload Throughput (mbps)	0.96	11.86	2.54	6.36		



City Level Data Services Static(contd.)

Data Services Static – Art of Living	2G				
International Centre	Airtel		BSNL	VIL	
Download Throughput (kbps)	147.78		15.47	65.34	
Upload Throughput (kbps)	8.96		0.55	56.29	
Web Browsing Delay (sec)	141.50		20.8	81.91	
Latency (ms)	253 219		219.8	114	
Data Services Static –Art of Living	4G				
International Centre	BSNL 3G	Airtel	JIO	VIL	
Download Throughput (Mbps)	3.59	7.76	42.13	3 5.47	
Upload Throughput (Mbps)	1.08	2.55	7.25	5 12.17	
Web Browsing Delay (sec)	3.61	5.32	3.09	9.16	
Video Streaming Delay (sec)		0.72	0.00	0.70	
Latency (ms)	213.4	57	39.5	0 47	

Data Services Static – Majestic		2G	
Railway Station	Airtel	BSNL	VIL
Download Throughput (kbps)	105.50	46.04	124
Upload Throughput (kbps)	10.50	17.75	52.2
Web Browsing Delay (sec)	158.44	16.43	44.3
Latency (msec)	232.60	408.4	127

Data Services Static - Majestic	4G			
Railway Station	BSNL 3G	Airtel	JIO	VIL
Download Throughput (Mbps)	0.67	14.55	4.09	4.17
Upload Throughput (Mbps)	0.54	5.46	4.62	23.24
Web Browsing Delay (sec)	8.23	4.80	3.97	4.8
Video Streaming Delay (sec)		0.72	0.00	1.0
Latency (ms)	702.8	62	41.70	46

City Level Data Services Static(contd.)

Data Services Static – Satellite Bus		2G	
Stand	Airtel	BSNL	VIL
Download Throughput (kbps)	194.10	32.71	113.3
Upload Throughput (kbps)	8.86	30.07	79.6
Web Browsing Delay (sec)	52.72	7.743	34.9
Latency (ms)	250	266.2	116
Dete Conviene Static Catallite Due		40	

Data Services Static - Satellite Bus		4	G	
Stand	BSNL 3G	Airtel	JIO	VIL
Download Throughput (Mbps)	1.88	37.60	6.86	37.09
Upload Throughput (Mbps)	0.70	29.20	6.30	24.68
Web Browsing Delay (sec)	4.38	10.96	2.99	6.94
Video Streaming Delay (sec)		0.60	0.00	1.30
Latency (ms)	475.4	52.00	44.36	49

Data Services Static – BDA		2G	
Shopping Mall, Koramangala	Airtel	BSNL	VIL
Download Throughput (kbps)	141.46	30.19	78.40
Upload Throughput (kbps)	24.22	36.40	43.50
Web Browsing Delay (sec)	129.56	7.79	71.39
Latency (msec)	243	248.6	135

Data Services Static – BDA		4	G	
Shopping Mall, Koramangala	BSNL 3G	Airtel	JIO	VIL
Download Throughput (Mbps)	4.304	16.09	67.93	40.79
Upload Throughput (Mbps)	0.858	3.57	7.59	11.02
Web Browsing Delay (sec)	2.81	9.10	2.55	5.49
Video Streaming Delay (sec)		1.12	0.00	0.67
Latency (ms)	185	64.80	37.28	62

City Level Data Services Static(contd.)

Data Services Static – Byppanahalli		2G	
Metro Station	Airtel	BSNL	VIL
Download Throughput (kbps)	165.40	53.24	110.85
Upload Throughput (kbps)	30.84	45.14	91.82
Web Browsing Delay (sec)	175.66	8.309	49.4
Latency (ms)	253	245.4	92

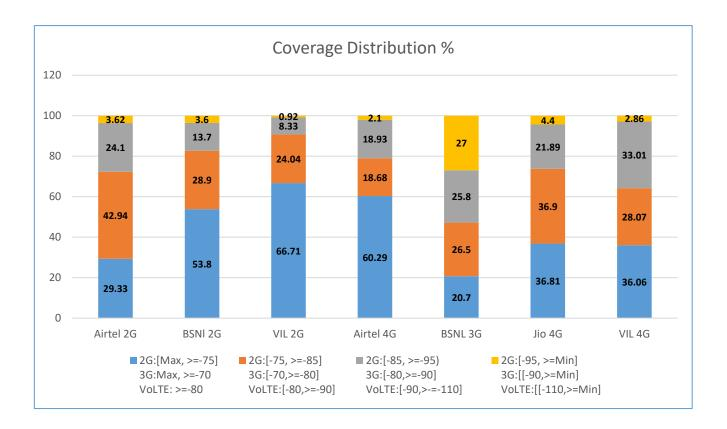
Data Services Static –		3G/	/4G	
Byppanahalli Metro Station	BSNL 3G	Airtel	JIO	VIL
Download Throughput (Mbps)	3.25	14.84	37.31	7.67
Upload Throughput (Mbps)	0.96	6.79	8.54	21.58
Web Browsing Delay (sec)	7.18	9.38	2.86	10.7
Video Streaming Delay (sec)		0.79	0.00	0.70
Latency (ms)	183.8	56	29.98	60

Data Services Static – Manyatta Tech		2G	
Park	Airtel	BSNL	VIL
Download Throughput (kbps)	131.58	35.73	46.9
Upload Throughput (kbps)	17.38	3.59	86.8
Web Browsing Delay (sec)	144.40	29.93	56.4
Latency (msec)	233	507.4	109

Data Services Static – Manyatta		3G/	/4G	
Tech Park	BSNL 3G	Airtel	JIO	VIL
Download Throughput (Mbps)	1.05	25.12	7.58	40.83
Upload Throughput (Mbps)	0.13	13.79	2.44	8.25
Web Browsing Delay (sec)	7.34	8.12	2.83	7.4
Video Streaming Delay (sec)		1.59	0.00	1.31
Latency (ms)	409.6	58	107.38	68

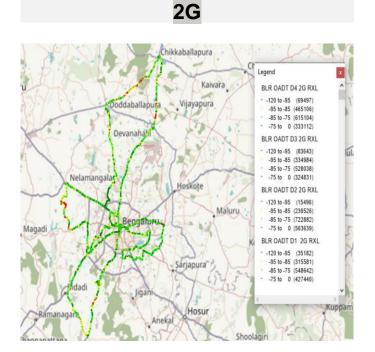
RF Coverage relates to the geographical footprint within the system that has sufficient RF signal strength to provide for a call session. The Coverage rate is calculated on the basis of % of samples in which the Rx level \geq -85 dBm, RSCP is \geq -90 dBm & RSRP \geq -110dBm. The details are as follows.

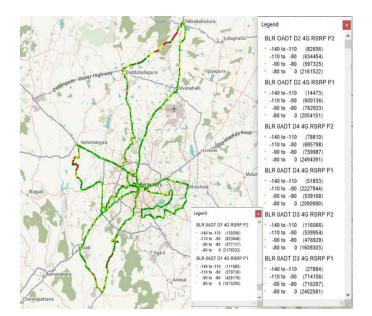
TSP	Coverage Rate %
Airtel 2G	72.27
BSNL 2G	82.7
VIL 2G	90.75
Airtel 4G	97.90
BSNL 3 G	73
Jio 4G	95.6
VIL 4G	97.14



AIRTEL

Technology	Coverage Rate %
2G	72.27
4G	97.90





2G		
Overall RxLevel	# Samples	% PDF
[Max, >=-75]	1649022	29.33
[-75, >=-85)	241466	42.94
[-85, >=-95)	1355197	24.10
[-95, >=Min)	203818	3.62
Total	5622703	100

4G/VoLTE		
Overall RSRP	# Samples	% PDF
[Max, >=-80]	16525836	60.29
[-80, >=-90)	5119610	18.68
[-90, >=-110)	5187812	18.93
[-110, >=Min)	57'6163	2.10
Total	27409421	100

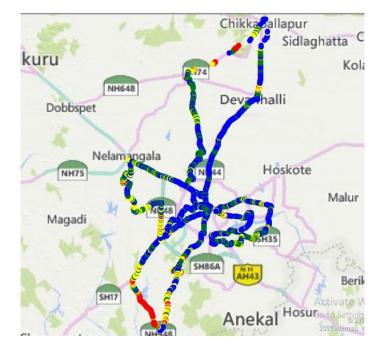
4G

Coverage Details

I. Coverage Details

BSNL		
Technology	Coverage Rate %	
2G	82.7	
3G	73	

2G



Chikka llapur Sidlagh **A**274 NH648 alli Dev Dobbspet Nelamangala Hoskote **NH75** Magadi SH86A AH43 SH17 Anekal Hosur

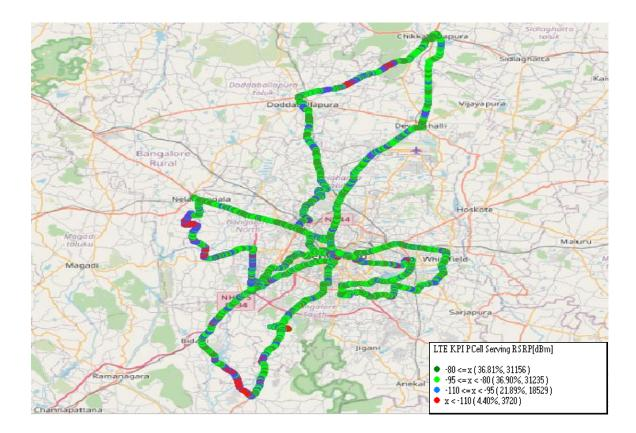
3G

2G		
Overall RxLevel	# Samples	% PDF
[Max, >=-75]	42751	53.8
[-75, >=-85)	22993	28.9
[-85, >=-95)	10922	13.7
[-95, >=Min)	2839	3.6
Total	79505	100

3G		
Overall RSCP	# Samples	% PDF
[Max, >=-70]	17064	20.7
[-70, >=-80)	21833	26.5
[-80, >=-90)	21246	25.8
[-90, >=Min)	22221	27.0
Total	82364	100

I. Coverage Details

Technology	Coverage Rate %
4G	95.60

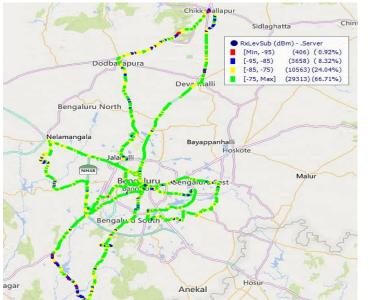


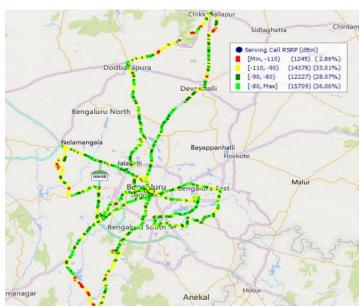
40	4G/VoLTE		
Overall RSRP	# Samples	% PDF	
[Max, >=-80]	31156	36.81	
[-80, >=-90)	31235	36.90	
[-90, >=-110)	18529	21.89	
[-110, >=Min)	3720	4.40	
Total	84640	100	

VIL		
Technology	Coverage Rate %	
2G	90.75	
4G	97.14	

2G



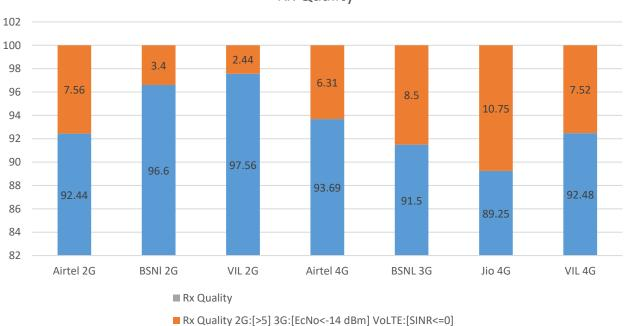




	2G			4G/VoLTE	
Overall RxLevel	# Samples	% PDF	Overall RSRP	# Samples	% PDF
[Max, >=-75]	29313	66.71	[Max, >=-80]	15709	36.06
[-75, >=-85)	10563	24.04	[-80, >=-90)	12227	28.07
[-85, >=-95)	3658	8.33	[-90, >=-110)	14378	33.01
[-95, >=Min)	406	0.92	[-110, >=Min)	1245	2.86
Total	43940	100	Total	43559	100

For measuring voice quality, as per the QoS norms, RxQual <=5 for GSM TSPs, EcNo >= -14 dBm for 3G TSP sand SINR >0 in case of 4G is considered to be good, where as quality beyond this benchmark is considered to be bad. The benchmark should usually be \geq 95%.

TSP	Rx Quality %
Airtel 2G	92.44
BSNL 2G	96.6
VIL 2G	97.56
Airtel 4G	93.69
BSNL 3G	91.5
Jio 4G	89.25
VIL 4G	92.48



Rx Quality

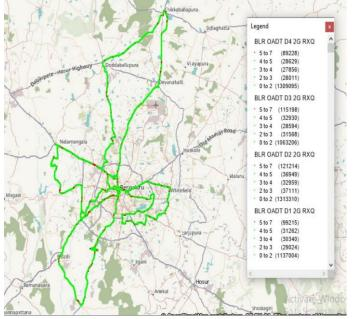
Rx Quality 2G:[<=5] 3G:[EcNo>=-14 dBm] VoLTE:[SINR>0]

II. Quality Details

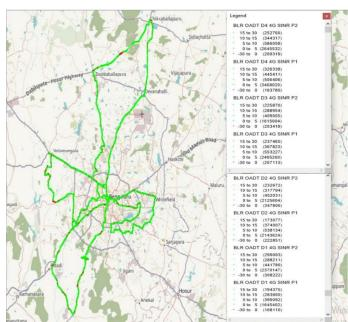
Airtel

Technology	Rx Quality %
2G	92.44
4G	93.69

2G



4G



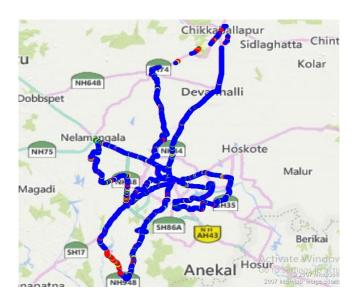
Overall Rx Quality	# Samples	% PDF	Overall SINR	# Samples	% PDF
(Min, <=2)	4822615	85.77			
(0 . 0)	125714	2 24	(Min, <=0)	1821620	6.31
(2, <=3)	120714	2.24	(0, <=5)	18508593	64.12
(3 , <=4)	119749	2.13	(5, <=10)	3885733	13.46
(4 , <=5)	129770	2.31	(10, <=15)	2710177	9.39
(5 , <=Max)	424855	7.56	(15, <=Max)	1941560	6.73
Total	5622703	100	Total	28867683	100

Quality Details

BSNL

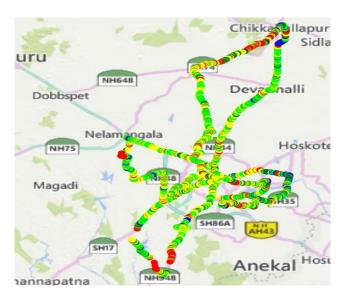
Technology	Rx Quality %
2G	96.6
3G	91.5

2G



Overall Rx Quality	# Samples	% PDF
(Min, <=2)	1728	90.2
(2, <=3)	1952	2.5
(3 , <=4)	1802	2.3
(4 , <=5)	1336	1.7
(5 , <=Max)	2677	3.4
Total	9495	100

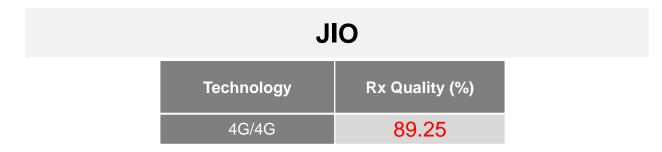
3G

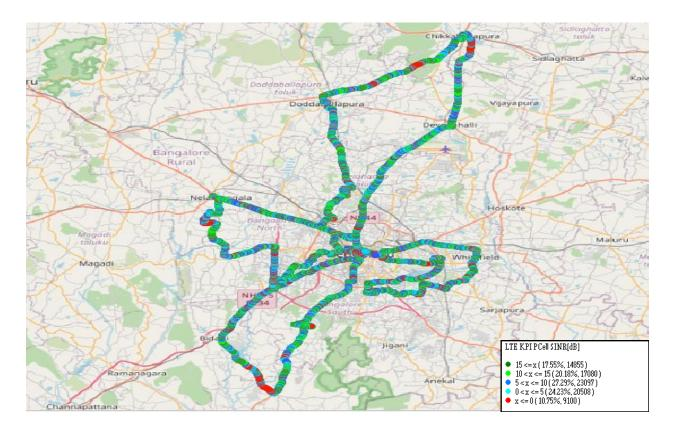


Overall EcNo	# Samples	% PDF
(Max, <=-6)	3448	4.2
(-6, <=-9)	8191	9.9
(-9, <=-11)	33306	40.6
(-11, <=-14)	30455	37
(-14, <= Min)	6970	8.5
Total	51915	100

Quality Details

II. Quality Details



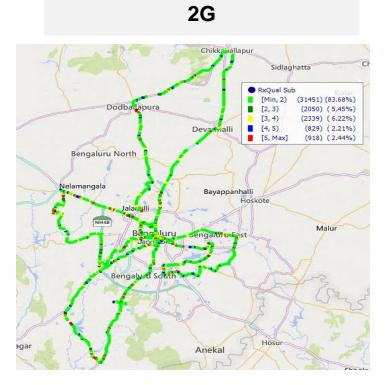


Overall SINR	# Samples	% PDF
(Min, <=0)	9100	10.75
(0, <=5)	20508	24.23
(5, <=10)	23097	27.29
(10, <=15)	17080	20.18
(15, <=Max)	14855	17.55
Total	84640	100

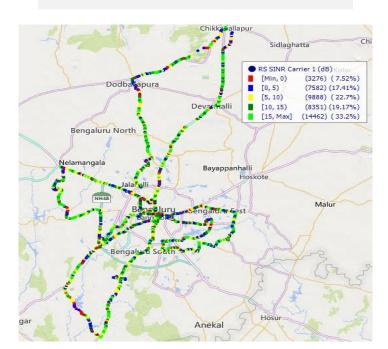
II. Quality Details

VIL

Technology	Rx Quality %
2G	97.56
4G	92.48



4G

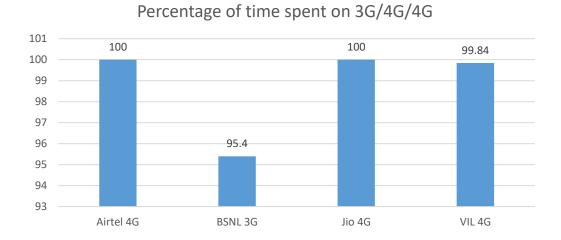


Overall Rx Quality	# Samples	% PDF	Overall SINR	# Samples	% PDF
(Min, <=2)	31451	83.68	(Min, <=0)	3276	7.52
(2, <=3)	2050	5.45	(0, <=5)	7582	17.41
(3 , <=4)	2339	6.22	(5, <=10)	9888	22.7
(4 , <=5)	829	2.21	(10, <=15)	8351	19.17
(5 , <=Max)	918	2.44	(15, <=Max)	14462	33.2
Total	37587	100	Total	43559	100

Quality Details

III. Technology Details

TSP	Time Spent on 3G/4G %
Airtel 4G	100
BSNL 3G	95.4
Jio 4G	100
VIL 4G	99.84



Airtel

Technology	Time Spent %
4G	100



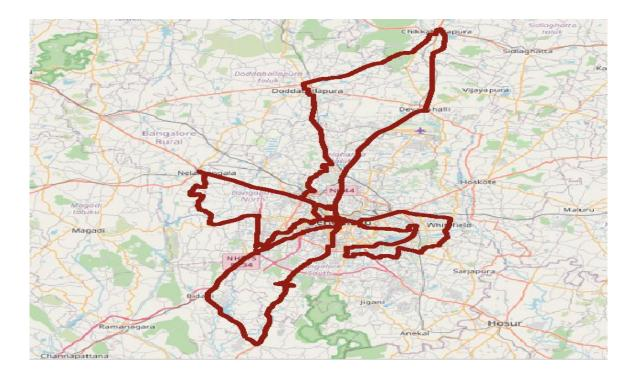
BSNL		
Technology	Time Spent %	
3G	95.4	



III. Technology Details

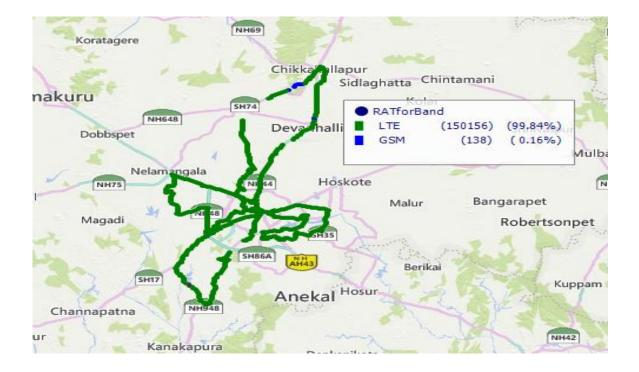
JIO

Technology	Time Spent %
4G	100



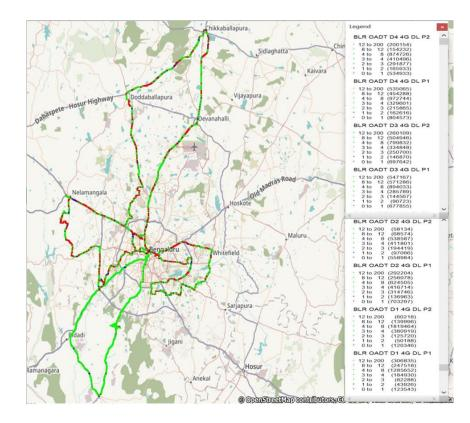
VIL

Technology	Time Spent
4G	99.84



IV. Dynamic Data Test(Data Test on Move)- 4G DL/UL Details

Airtel



DL throughput	No. of Samples	%
0 to 1 Mbps	4221173	19.22
1 to 2 Mbps	894285	4.07
2 to 3 Mbps	1620182	7.38
3 to 4 Mbps	2755098	12.55
4 to 8 Mbps	7809543	35.57
8 to 12 Mbps	2396918	10.92
>12 Mbps	2259886	10.29
Total	21957085	100

	Legend	×
Chikkaballapura. Sidlaghatta	BLR OADT D4 4G UL P2 • 4,000 to 50,000 (383802) • 3,000 to 4,000 (118001) • 2,000 to 3,000 (165898) • 1,000 to 2,000 (217330) • 512 to 1,000 (126332) • 256 to 512 (86603) • 0 to 256 (659981)	
Dabaspete-Hosur Highway Doddaballapura Vijayapura Dabaspete-Hosur Highway Doddaballapura Vijayapura	BLR OADT D4 4G UL P1 4,000 to 50,000 (481415) 3,000 to 4,000 (112135) 2,000 to 3,000 (171377) 4,000 to 3,000 (171377)	
Dabasperu Devanahalli,	 1,000 to 2,000 (249565) 512 to 1,000 (202945) 256 to 512 (152978) 0 to 256 (899632) BLR OADT D3 4G UL P2 	-
t askad	4,000 to 50,000 (1390107) 3,000 to 4,000 (205073) 2,000 to 3,000 (215106) 1,000 to 2,000 (253293) 512 to 1,000 (189849) 256 to 512 (139097) 0 to 256 (943209)	-
Nelamangala Hoskote Maluru	BLR OADT D3 4G UL P1 * 4,000 to 50,000 (415474) * 3,000 to 4,000 (98465) * 2,000 to 3,000 (127470) * 5,000 to 2,000 (123595) * 5,12 to 1,000 (108518) * 2,256 to 5,12 (74802) * 0 to 2,256 (692319) BLR OADT D2 4G UL P2	×
gadi UsbBengaladru Whitefield	4,000 to 50,000 (647981) 3,000 to 4,000 (89359) 2,000 to 3,000 (1553648) 1,000 to 2,000 (196910) 512 to 1,000 (94866) 256 to 512 (83806) 0 to 256 (565972)	ol
Sarjapura	BLR OADT D2 4G UL P1 - 4,000 to 50,000 (1150203) - 3,000 to 4,000 (230275) - 2,000 to 3,000 (252816) - 1,000 to 2,000 (243029) - 512 to 1,000 (178183) - 256 to 512 (124783) - 0 to 256 (711559)	H-U -
Ramanagara	BLR OADT D1 4G UL - 4.000 to 50.000 (1912344) - 3.000 to 4.000 (594554) - 2.000 to 3.000 (137378) - 1.000 to 2.000 (351719) - 512 to 1.000 (221005) - 256 to 512 (102192) - 0 to 256 (186555)	× 1.50
	<	>

UL throughput	No. of samples	%
0 to 256 Kbps	4659227	26.88
250 to 512 Kbps	764261	4.41
512 Kbps to 1 Mbps	1121698	6.47
1 to 2 Mbps	1735441	10.01
2 to 3 Mbps	1223693	7.06
3 to 4 Mbps	1447862	8.35
>4 Mbps	6381326	36.81
Total	17333508	100%

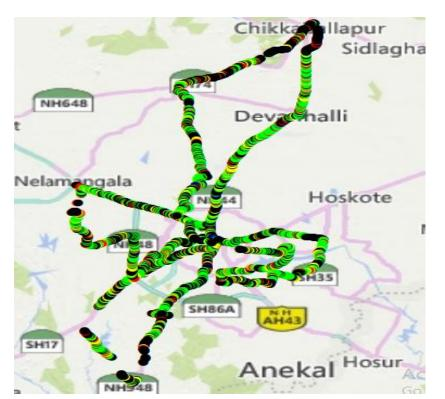
Dynamic Data Test Details

IV. Dynamic Data Test(Data Test on Move)-3G/4G DL/UL Details

BSNL



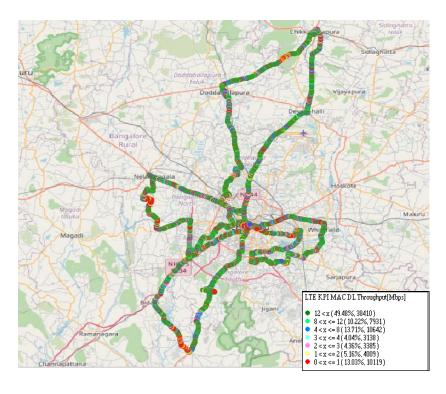
DL throughput	No. of Samples	%
0 to 1 Mbps	19960	28
1 to 2 Mbps	9966	14
2 to 3 Mbps	8496	11.9
3 to 4 Mbps	6936	9.7
4 to 8 Mbps	17508	24.5
8 to 12 Mbps	6959	9.8
>12 Mbps	1533	2.1
Total	46914	100.0

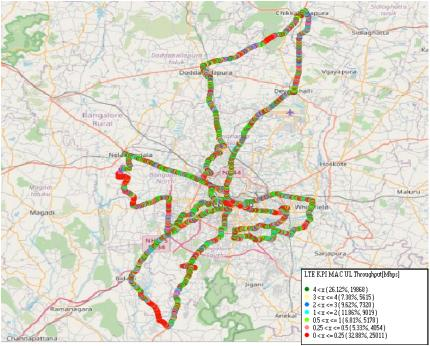


UL throughput	No. of Samples	%
0 to 1 Mbps	29985	39.4
1 to 2 Mbps	5630	7.4
2 to 3 Mbps	6384	8.4
3 to 4 Mbps	32545	42.8
4 to 8 Mbps	900	1.2
8 to 12 Mbps	154	0.2
>12 Mbps	467	0.6
Total	76065	100

IV. Dynamic Data Test(Data Test on Move)-4G DL/UL Details

JIO



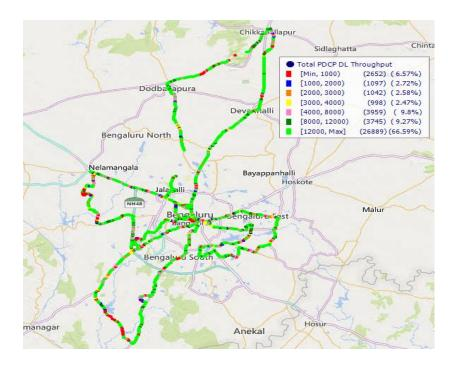


DL throughput	No. of Samples	%
0 to 1 Mbps	10119	13.03
1 to 2 Mbps	4009	5.16
2 to 3 Mbps	3385	4.36
3 to 4 Mbps	3138	4.04
4 to 8 Mbps	10642	13.71
8 to 12 Mbps	7931	10.22
>12 Mbps	38410	49.48
Total	77634	100

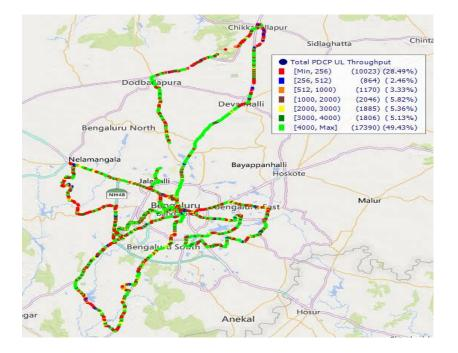
UL throughput	No. of samples	%
0 to 256 kbps Mbps	25011	32.88
256 to 512 kbps	4054	5.33
512 Kbps to 1 Mbps	5178	6.81
1 to 2 Mbps	9019	11.86
2 to 3 Mbps	7320	9.62
3 to 4 Mbps	5615	7.38
>4Mbps	19868	26.12
Total	76065	100

IV. Dynamic Data Test(Data Test on Move)-4G DL/UL Details

VIL



DL throughput	No. of Samples	%
0 to 1 Mbps	2652	6.57
1 to 2 Mbps	1097	2.72
2 to 3 Mbps	1042	2.58
3 to 4 Mbps	998	2.47
4 to 8 Mbps	3959	9.8
8 to 12 Mbps	3745	9.27
>12 Mbps	26889	66.59
Total	40382	100



UL throughput	No. of samples	%
0 to 256 Kbps	10023	28.49
250 to 512 Kbps	864	2.46
512 Kbps to 1 Mbps	1170	3.33
1 to 2 Mbps	2046	5.82
2 to 3 Mbps	1885	5.36
3 to 4 Mbps	1806	5.13
>4Mbps	17390	49.43
Total	35184	100

AIRTEL

V. TRAI My Speed App Test Details-2G

Techology-2G	Art of Living International Centre	Majestic Railway Station	Satellite Bus Stand	BDA Shopping Mall	Byppanahalli Metro Station	Manyatta Tech Park
Download Speed (Mbps)	0.21	0.10	0.21	0.16	0.13	0.07
Upload Speed (Mbps)	0.06	0.07	0.03	0.01	0.02	0.06
Latency	698.9	0	0	0	0	0

AOL International Centre



BDA Shopping Mall



Majestic Railway Station



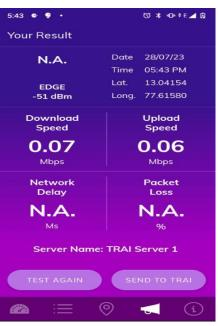
Byppanahalli Metro Station



Satellite Bus Stand



Manyatta Tech Park



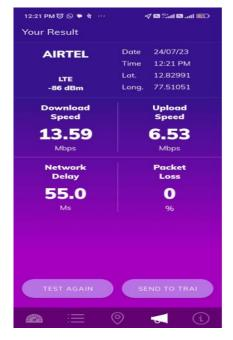
TRAI MySpeed Details

AIRTEL

V. TRAI My Speed App Test Details-4G

Techology-4G/VoLTE	Art of Living International Centre	Majestic Railway Station	Satellite Bus Stand	BDA Shopping Mall	Byppanah alli Metro Station	IVIanvatta
Download Speed (Mbps)	13.59	34.83	50.02	25.12	28.16	13.99
Upload Speed (Mbps)	6.53	4.39	11.55	9.64	29.64	16.64
Latency	55	16.4	16.3	28.0	22.4	0

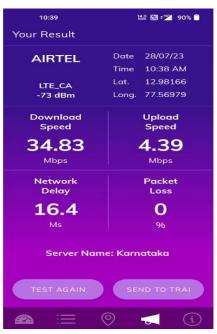
AOL International Centre



BDA Shopping Mall

1:46 🖷 🗐 P 🌿	C 🚾 • 🎢 🧿	
Your Result		
AIRTEL	Date 28/07/23	
	Time 01:45 PM	
LTE	Lat. 12.93033	
-99 dBm	Long. 77.62420	
Download Speed	Upload Speed	
25.12	9.64	
Mbps	Mbps	
Network Delay	Packet Loss	
28.0	0	
Ms	%	
Server Na	me: Karnataka	
TEST AGAIN	SEND TO TRAI	
a :=	0 🗾 i	

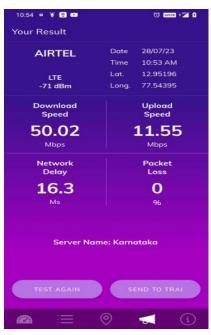
Majestic Railway Station



Byppanahalli Metro Station

4:11 🕅 🗣 🔸	ପି 🛠 🕕 HD 4G 🚄 🗋			
Your Result				
AIRTEL	Date 28/07/23			
	Time 04:09 PM			
LTE	Lat. 12.99084			
-66 dBm	Long. 77.65126			
Download	Upload			
Speed	Speed			
28.16	29.64			
Mbps	Mbps			
Network	Packet			
Delay	Loss			
22.4	0			
Ms	%			
Server Name: Karnataka				
TEST AGAIN	SEND TO TRAI			
	9 🛃 i			

Satellite Bus Stand





V. TRAI MySpeed App Test Details-2G

Techology-2G	Art of Living International Centre	Majestic Railway Station	Satellite Bus Stand	BDA Shopping Mall	Byppan ahalli Metro Station	Manyatta Tech Park
Download Speed (Kbps)	0.18	0.01	0.01	0.10	0.06	0.06
Upload Speed (kbps)	0.18	0.01	0.08	0.06	0.06	0.06
Latency(ms)						

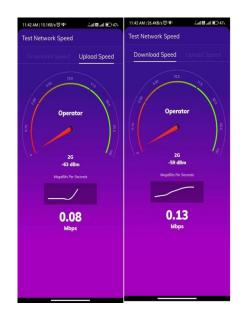
AOL International Centre



Majestic Railway Station



Satellite Bus Stand



BDA Shopping Mall



Byppanahalli Metro Station





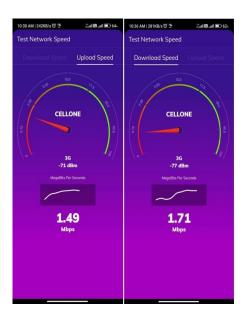
V. TRAI MySpeed App Test Details-3G/4G

Techology-4G/VoLTE	Art of Living International Centre	Majestic Railway Station	Satellite Bus Stand	BDA Shopping Mall	Byppana halli Metro Station	Manyatta Tech Park
Download Speed (Mbps)	5.87	1.71	1.6	5.35	3.18	1.82
Upload Speed (Mbps)	3.34	1.49	2.05	1.89	2.55	0.21
Latency(ms)						

AOL International Centre



Majestic Railway Station



Satellite Bus Stand

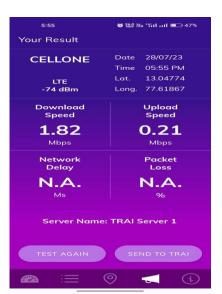


BDA Shopping Mall

🖬 🕐 🌻 ···	🗭 🖞 .iil 46% 🖬 12:18
Your Result	
CELLONE	Date 08/08/23
	Time 12:17 PM
HSPAP	Lat. 12.93065
-79 dBm	Long. 77.63294
Download	Upload
Speed	Speed
5.35	1.89
Mbps	Mbps
Network	Packet
Delay	Loss
FEST OCTO	TRAISENDIO
	9 🔨 (ì)

Byppanahalli Metro Station





V. TRAI MySpeed App Test Details-4G

Techology-4G	Art of Living International Centre	Majestic Railway Station	Satellite Bus Stand	BDA Shopping Mall	Byppanahalli Metro Station	Manyatta Tech Park
Download Speed (Mbps)	43.37	17.91	7.27	29.92	29.90	13.75
Upload Speed (Mbps)	9.62	4.61	3.65	6.49	8.52	8.84
Latency	51.1	41.6	41	45.2	57.1	28.8

AOL International Centre

Time 01:06 PM LTE_CA -77 dBm Lat. 12:83052 Long. 77.51032 Download Speed Speed 43.37 Mbps Packet Loss	JIO	Date	24/07/23
LIE_CA -77 dBm Long. 77.51032 Download Speed Speed 43.37 9.62 Mbps Mbps Network Packet Loss		Time	01:06 PM
Download SpeedUpload Speed43.37 Mbps9.62 MbpsNetwork DelayPacket Loss	LTE_CA	Lat.	12.83052
Speed Speed 43.37 9.62 Mbps Mbps Network Packet Loss	-77 dBm	Long.	77.51032
43.37 9.62 Mbps Mbps Network Packet Loss	Download		Upload
Mbps Mbps Network Packet Delay Loss	Speed		Speed
Network Packet Delay Loss	43.37		9.62
Delay Loss	Mbps		Mbps
	Network		Packet
511 0	Delay		Loss
91.1 U	51.1		0
Ms %	Ms		%

Majestic Railway Station

JIO LTE_CA -75 dBm	Date 28/07/23 Time 10:37 AM Lat. 12.98220 Long. 77.56843
Download	Upload
Speed	Speed
17.91	4.61
Mbps	Mbps
Network	Packet
Delay	Loss
41.6	O
Ms	%

Satellite Bus Stand

JIO	Date	28/07/23
	Time	01:29 PM
LTE_CA	Lat.	12.9537
-74 dBm	Long.	77.5434
Download		Upload
Speed		Speed
7.27		3.65
Mbps		Mbps
Network		Packet
Delay		Loss
41.0		0
Ms		%

BDA Shopping Mall

JIO	Date 28/07/23		
	Time 04:56 PM		
LTE	Lat. 12.93093		
-74 dBm	Long. 77.62307		
Download	Upload		
Speed	Speed		
29.92	6.49		
Mbps	Mbps		
Network	Packet		
Delay	Loss		
45.2	0		
Ms	%		

Byppanahalli Metro Station

JIO	Date 28/07/23		
	Time 04:14 PM		
LTE_CA	Lat. 12.99063		
-81 dBm	Long. 77.65133		
Download Speed	Upload Speed		
29.90	8.52		
Mbps	Mbps		
Network	Packet		
Delay	Loss		
57.1	0		
Ms	%		

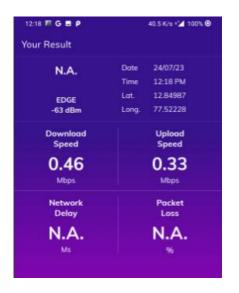
JIO	Date 28/07/23			
1 St Lie	Time 06:20 PM			
LTE_CA	Lat. 13.03970			
-74 dBm	Long. 77.62494			
Download	Upload			
Speed	Speed			
13.75	8.84			
Mbps	Mbps			
Network	Packet			
Delay	Loss			
28.8	0			
Ms	%			

VODAFONE IDEA

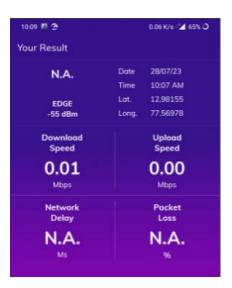
V. TRAI MySpeed App Test Details-2G

Techology-2G	Art of Living International Centre	Majestic Railway Station	Satellite Bus Stand	BDA Shopping Mall	Byppanaha Ili Metro Station	Manyatta Tech Park
Download Speed (Mbps)	0.46	0.01	0.11	0.02	0.19	0.16
Upload Speed (Mbps)	0.33	0.00	0.06	0.04	0.12	0.10
Latency	96	109	106	97	99	105

AOL International Centre



Majestic Railway Station



Satellite Bus Stand

1:36 📕 🖬 🏵		3.65 K/s =12 23% 🔿
Your Result		
Vi India	Date	28/07/23
	Time	01:36 PM
EDGE	Lat.	12.93030
-51 dBm	Long.	77.62440
Download Speed		Upload Speed
0.11		0.06
Mbps		Mbps
Network		Packet
Delay		Loss
887.5		28
Ms		96

BDA Shopping Mall

32 💵 G 🖪 🞯 P		(R) 🖅 18% 🖗
our Result		
N.A.	Date	28/07/23
	Time	04:32 PM
EDGE	Lat.	12.93418
-59 dBm	Long.	77.62408
Download Speed		Upload Speed
0.02		0.04
Mbps		Mbps
Network		Packet
Delay		Loss
N.A.		N.A.
Ms		96

Byppanahalli Metro Station

5.25 🎹 G 🖬 🏵		11.8 K/s 🖓 26% 🔿
'our Result		
Vi India	Date	28/07/23
	Time	05:25 PM
EDGE	Lat.	12.99084
-51 dBm	Long.	77.65126
Download Speed		Upload Speed
0.19		0.12
Mbps		Mbps
Network		Packet
Delay		Loss
N.A.		0
Ms		96

6:04 🖬 🖬 G 🖪		🖓 • 📶 14% C
/our Result		
Vi India	Date	28/07/23
	Time	06:04 PM
EDGE	Lat.	13.04124
0 dBm	Long.	77.61728
Download Speed		Upload Speed
0.16		0.10
Mbps		Mbps
Network Delay		Packet Loss
N.A.		N.A.
Ms		96

VODAFONE IDEA

V. TRAI MySpeed App Test Details-4G

Techology-4G/VoLTE	Art of Living International Centre	Majestic Railway Station	Satellite Bus Stand	BDA Shopping Mall	Byppanaha Ili Metro Station	Manyatta Tech Park
Download Speed (Mbps)	24.06	9.41	24.88	22.67	30.59	61.18
Upload Speed (Mbps)	20.20	13.04	13.71	4.69	29.89	24.86
Latency	60	66	62	61	67	62

AOL International Centre



Majestic Railway Station



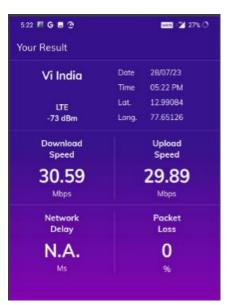
Satellite Bus Stand

1:33 🕅 🥭	un - 24% O
Your Result	
Vi India	Date 28/07/23
	Time 01:33 PM
LTE	Lat. 12.93038
-75 dBm	Long. 77.62441
Download	Upload
Speed	Speed
24.88	13.71
Mbps	Mbps
Network	Packet
Delay	Loss
N.A.	0
Ms	96

BDA Shopping Mall

4:31 🕅 G 🞯 P 🖪		@ 🔤 + 🎽 17% 🖲
/our Result		
Vi India	Date	28/07/23
	Time	04:31 PM
LTE	Lat.	12.93418
-87 dBm	Long.	77.62408
Download Speed		Upload Speed
22.67		4.69
Mbps		Mbps
Network Delay		Packet Loss
N.A.		0
Ms		95

Byppanahalli Metro Station



6:03 🖪 🖩 G 🗉 🤥		R 111 24 145 0
/our Result		
Vi India	Date	28/07/23
	Time	06:03 PM
LTE	Lat.	13.04097
-68 dBm	Long.	77.61653
Download Speed		Upload Speed
61.18		24.86
Mbps		Mbps
Network		Packet
Delay		Loss
N.A.		N.A.
Ms		96