Information Note to the Press



### TELECOM REGULATORY AUTHORITY OF INDIA



New Delhi, 7<sup>th</sup> July, 2014 (www.trai.gov.in)

#### Highlights on Telecom Subscription Data as on 31st May, 2014

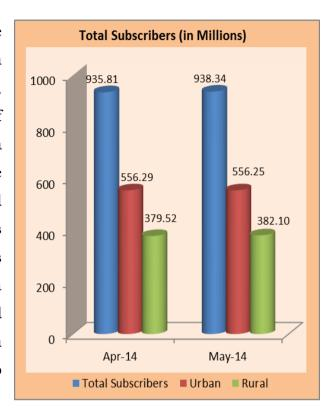
| Particulars                                      | Wireless | Wireline | Total Wireless + Wireline |
|--|----------|----------|---------------------------|
| Total Subscribers (Million)                      | 910.16   | 28.18    | 938.34                    |
| Total Monthly Net Addition (Million)             | 2.71     | -0.18    | 2.54                      |
| Monthly Growth                                   | 0.30%    | -0.62%   | 0.27%                     |
| Urban Subscribers (Million)                      | 533.94   | 22.31    | 556.25                    |
| Urban Subscribers Monthly Net Addition (Million) | 0.07     | -0.11    | -0.04                     |
| Monthly Growth                                   | 0.01%    | -0.49%   | -0.01%                    |
| Rural Subscribers (Million)                      | 376.22   | 5.87     | 382.10                    |
| Rural Subscribers Monthly Net Addition (Million) | 2.64     | -0.07    | 2.58                      |
| Monthly Growth                                   | 0.71%    | -1.14%   | 0.68%                     |
| Overall Teledensity*                             | 73.24    | 2.27     | 75.51                     |
| Urban Teledensity*                               | 139.72   | 5.84     | 145.56                    |
| Rural Teledensity*                               | 43.72    | 0.68     | 44.40                     |
| Share of Urban Subscribers                       | 58.66%   | 79.16%   | 59.28%                    |
| Share of Rural Subscribers                       | 41.34%   | 20.84%   | 40.72%                    |
| No. of Broadband Subscribers (Million)           | 50.38    | 14.95    | 65.33                     |

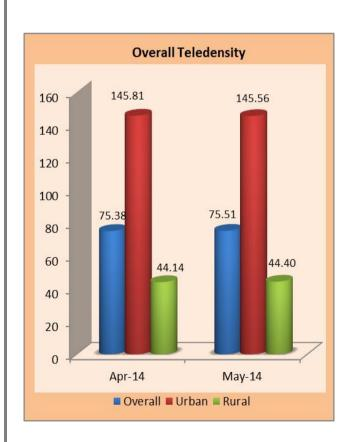
- ❖ Mobile Number Portability requests increased from 119.24 million subscribers at the end of April, 2014 to 121.47 million at the end of May, 2014. In the month of May, 2014 alone 2.23 million requests have been made for MNP.
- \* Active wireless subscribers on the date of Peak VLR in May, 2014 are 790.52 million, 86.86% of the total subscribers.

<sup>\*</sup> Based on the population projections from Census data published by the Office of Registrar General & Census Commissioner of India.

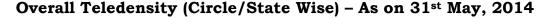
# I. Total Telephone Subscribers

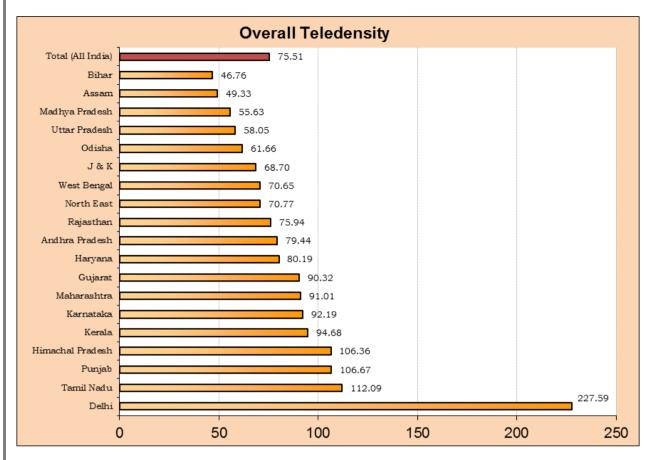
The number telephone of subscribers in India increased from 935.81 million at the end of April, 2014 to 938.34 million at the end of 2014, thereby showing May, monthly growth of 0.27%. The share of urban subscribers has declined from 59.44% to 59.28% whereas share of rural subscribers has increased from 40.56% to 40.72% in the month of May, 2014. The overall Tele-density in India increased from 75.38 at the end of April, 2014 to 75.51 at the end of May, 2014.





Telephone Subscription in the urban areas slightly decreased from 556.29 million at the end of April, 2014 to 556.25 million at the end of May, 2014 whereas subscription in rural areas increased from 379.52 million to 382.10 million during the same period. The monthly growth rate of urban and rural subscription is -0.01% and 0.68% respectively. The overall urban Tele-density has decreased from 145.81 to 145.56 whereas Rural Tele-density increased from 44.14 to 44.40 in this month.



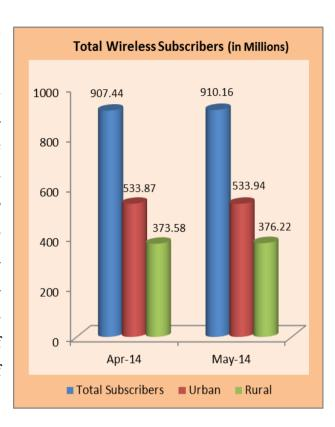


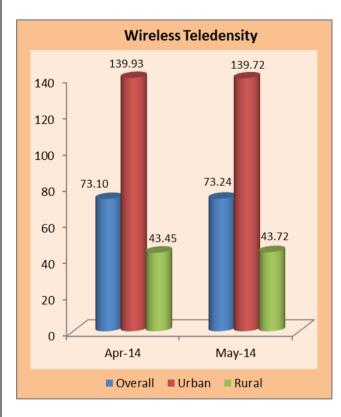
#### Notes:

- 1. Population data/Projections are available state wise only.
- 2. Tele-density figures are derived from the subscriber data provided by the operators and the population projections published by the Office of the Registrar General & Census Commissioner, India.
- 3. Delhi Service area, apart from the State of Delhi, includes wireless subscribers of the areas served by the local exchanges of Ghaziabad & Noida (in UP) and Gurgaon & Faridabad (in Haryana). West Bengal service area includes Kolkata, Maharashtra includes Mumbai and Tamil Nadu includes Chennai

## II. Wireless Segment (GSM, CDMA & FWP)

Total wireless subscriber base increased from 907.44 million at the end of April, 2014 to 910.16 million at the end of May, 2014, registering a monthly growth of 0.30%. The share of urban wireless subscribers has declined from 58.83% to 58.66% whereas share of rural wireless subscribers has increased from 41.17% to 41.34%. The overall wireless Tele-density in India has increased from 73.10 at the end of April, 2014 to 73.24 at the end of May, 2014.

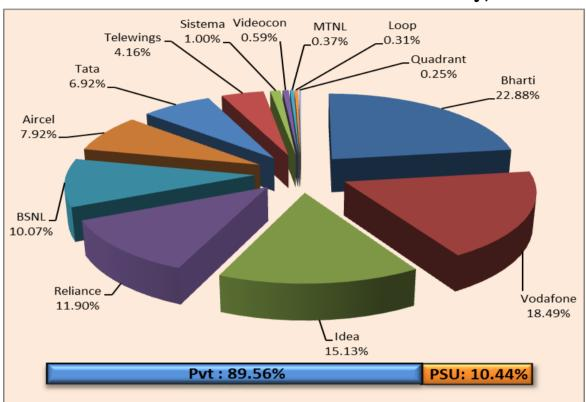




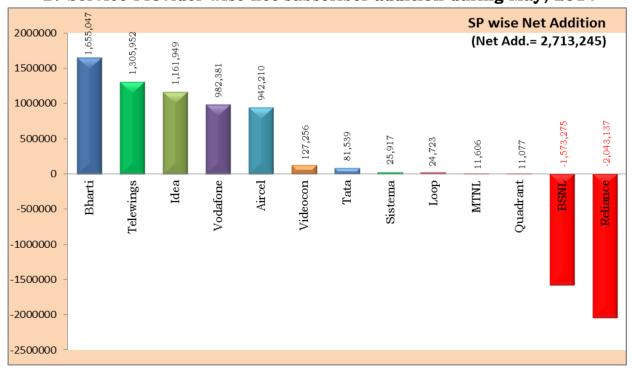
• Wireless subscription in urban areas increased from 533.83 million at the end of April, 2014 to 533.94 million at the end of May, 2014. The wireless subscription in rural areas increased from 373.58 million to 376.22 million during the same period. The urban wireless Teleslightly decreased from density 139.93 to 139.72 whereas rural Teledensity increased from 43.45 to 43.72. Detailed statistics of wireless subscriber base is available Annexure-I.

• Private operators hold 89.56% of the wireless subscriber market share where as BSNL and MTNL, the two PSU operators hold only 10.44% market share. The graphical representations of market shares and shares in net additions of all the service providers during the month of May, 2014 are given below:

#### A. Service Provider wise Market Share as on 31st May, 2014.



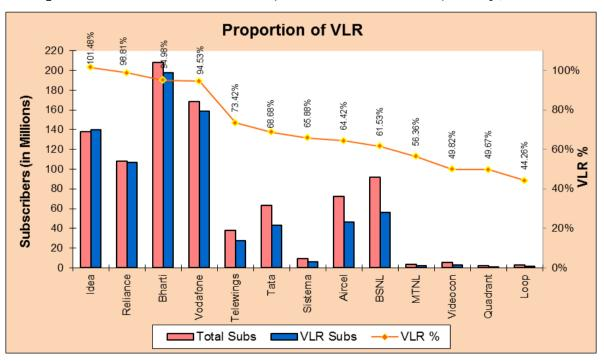
#### B. Service Provider wise net subscriber addition during May, 2014



## III. VLR Data

- Out of the total 910.16 million wireless subscribers, 790.52 million were active on the date of Peak VLR for the month of May, 2014. The proportion of VLR subscribers is approximately 86.86% of the total wireless subscriber base reported by the service providers.
- Service Provider wise, Idea leads the tally with 101.48% (>100% due to more number of inroamers) followed by Reliance (98.81%) and Bharti (94.98%). Loop has the lowest proportion of VLR with 44.26%. Circlewise, West Bengal has the highest proportion of VLR subscribers with 93.70% followed by Madhya Pradesh (93.66%) and Assam (92.78%). Tamil Nadu (incl. Chennai) has the lowest VLR proportion with 74.21%.
- The detailed statistics of proportionate VLR is at Annexure-II & methodology used for reporting subscriber base/active subscribers is at Annexure-IV.

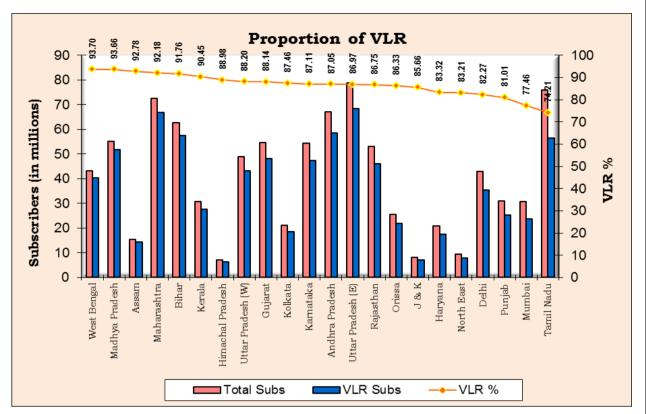
#### A. Proportion of VLR subscribers (Service Provider wise) - May, 2014



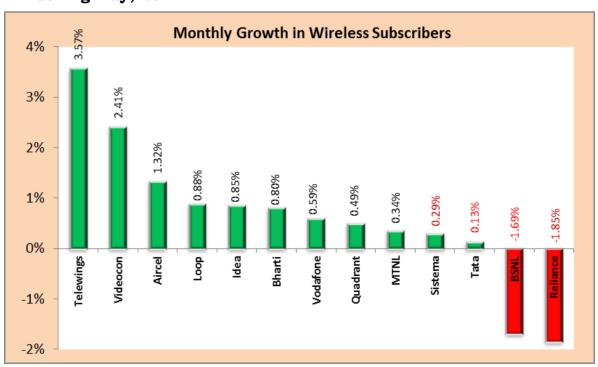
Note: 1. Peak VLR of M/s Idea Cellular is more than its HLR due to more number of inroamers.

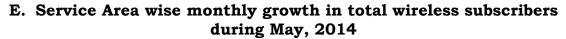
2. Telewings was formerly known as Unitech.

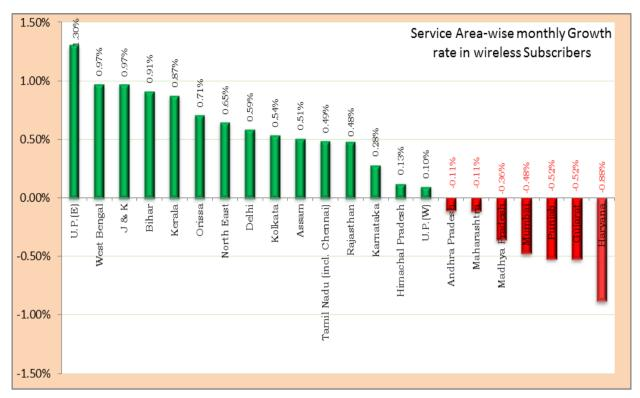
## C. Proportion of VLR subscribers (Service Area wise) - May, 2014



# D. Service Provider wise monthly growth in total wireless subscribers during May, 2014







## IV. Mobile Number Portability

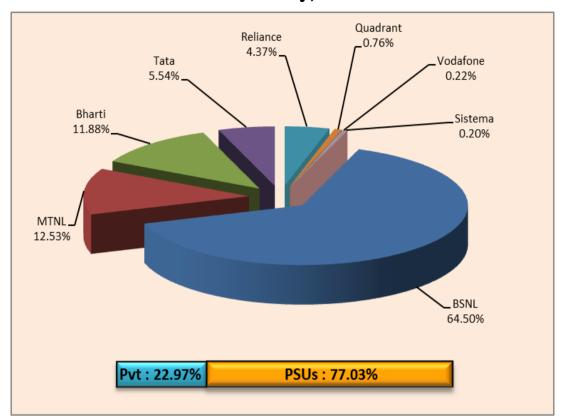
- As per the data reported by the service providers, by the end of May,
   2014 about 121.47 million subscribers have submitted their requests to
   different service providers for porting their mobile number.
- In MNP Zone-I (Northern & Western India) maximum number of requests have been received in Rajasthan (about 12.23 million) followed by Gujarat (about 10.35 million) whereas in MNP Zone-II (Southern & Eastern) maximum number of requests have been received in Karnataka (about 13.77 million) followed by Andhra Pradesh Service area (about 11.28 million).
- In the month of May, 2014, total number of subscribers who have submitted their request for MNP is 2.23 million. The status of MNP requests in various service areas is given below:

| Service Area W                 | ise MNP Status                   | at the end of May | , 2014                           |  |  |  |  |
|--------------------------------|----------------------------------|-------------------|----------------------------------|--|--|--|--|
| Zone -1                        |                                  | Zone - 2          |                                  |  |  |  |  |
| Service Area                   | Number of<br>Porting<br>Requests | Service Area      | Number of<br>Porting<br>Requests |  |  |  |  |
| Delhi                          | 4617475                          | Andhra Pradesh    | 11276351                         |  |  |  |  |
| Gujarat                        | 10348070                         | Assam             | 420759                           |  |  |  |  |
| Himachal Pradesh               | 417900                           | Bihar             | 2824066                          |  |  |  |  |
| Haryana                        | 4568057                          | Karnataka         | 13771341                         |  |  |  |  |
| Jammu & Kashmir                | 23298                            | Kerala            | 4647838                          |  |  |  |  |
| Maharashtra                    | 9504988                          | Kolkata           | 2723137                          |  |  |  |  |
| Mumbai                         | 5361530                          | Madhya Pradesh    | 6892504                          |  |  |  |  |
| Punjab                         | 4193188                          | North East        | 215581                           |  |  |  |  |
| Rajasthan                      | 12229062                         | Orissa            | 2578341                          |  |  |  |  |
| Uttar Pradesh - East           | 6600203                          | Tamil Nadu        | 7227486                          |  |  |  |  |
| Uttar Pradesh - West           | 6433716                          | West Bengal       | 4597741                          |  |  |  |  |
| Total                          | 64,297,487                       | Total             | 57,175,145                       |  |  |  |  |
| Total (Zone-1 + Zone-2)        |                                  |                   | 121,472,632                      |  |  |  |  |
| Net Addition<br>(in May, 2014) |                                  |                   | 2,232,901                        |  |  |  |  |

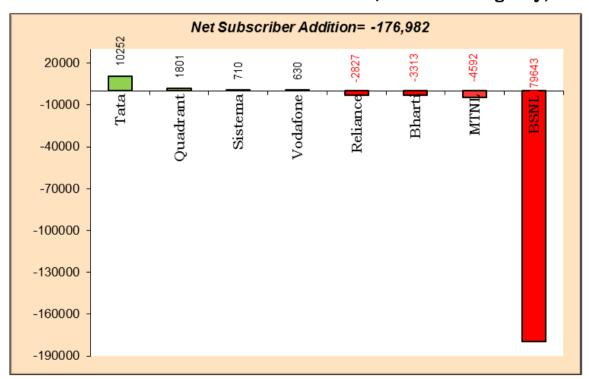
## V. Wireline Segment

- Wireline subscriber base declined from 28.36 million at the end of April, 2014 to 28.18 Million at the end of May, 2014. Net reduction in wireline subscriber base was 0.18 million at the decline rate of 0.62%. The share of urban subscribers has increased from 79.05% to 79.16% whereas share of rural subscribers has decreased from 20.95% to 20.84%.
- The overall wireline Tele-density has slightly decreased from 2.28 in April, 2014 to 2.27 in May, 2014, with urban and rural Teledensity being 5.84 and 0.68 respectively. BSNL and MTNL, the two PSU operators hold 77.03% of the wireline market share. Detailed statistics of wireline subscriber base is at Annexure-III.
- The graphical presentation of market share of all service providers as on 31st May, 2014 is given below:

# F. Service Provider wise Market Share of wireline subscribers as on 31st May, 2014



### G. Wireline Service Provider wise Net addition/decline during May, 2014



Note: M/s Vodafone has informed that they have only Primary Rate Interfaces (PRIs) customer of wireline service.

## VI. Category wise Growth

• As can be seen from the following tables, in Wireless segment, the Circles in Category-B show the highest net addition whereas Circles in Category-C show the highest rate of monthly growth of subscriber base. In Wireline segment, Circles in Category-A show the highest net decline whereas Circles in Category-B show highest monthly decline rate in subscriber base during the month of May, 2014.

### Category wise Net Additions and subscriber base

| Category  | Net Addition<br>month of l | _         | Subscriber Base as on 31 <sup>st</sup> May, 2014 |             |  |  |  |  |
|-----------|----------------------------|-----------|--|-------------|--|--|--|--|
|           | Wireline                   | Wireless  | Wireline   | Wireless    |  |  |  |  |
| Circle A  | -82479                     | 76958     | 11135557   | 324559946   |  |  |  |  |
| Circle B  | -72066                     | 1448848   | 8346013  | 362115469   |  |  |  |  |
| Circle C  | -10239                     | 972202    | 1477724  | 128505053   |  |  |  |  |
| Metro     | -12198                     | 215237    | 7225147  | 94977507    |  |  |  |  |
| All India | -176,982                   | 2,713,245 | 28,184,441                                       | 910,157,975 |  |  |  |  |

## Category-wise Growth Rate in Access Service

| Category  | Monthly Rate<br>(Apr-14 to | of Growth (%)<br>May-14) | Yearly Rate of Growth (%)<br>(May-13 to May-14) |          |  |  |  |  |
|-----------|----------------------------|--------------------------|---|----------|--|--|--|--|
|           | Wireline                   | Wireless                 | Wireline  | Wireless |  |  |  |  |
| Circle A  | -0.74                      | 0.02                     | -6.26   | 4.94     |  |  |  |  |
| Circle B  | -0.86                      | 0.40                     | -9.64   | 4.16     |  |  |  |  |
| Circle C  | -0.69                      | 0.76                     | -7.00   | 5.59     |  |  |  |  |
| Metro     | -0.17                      | 0.23                     | 1.09  | 3.75     |  |  |  |  |
| All India | -0.62                      | 0.30                     | -5.59   | 4.59     |  |  |  |  |

• Metros indicate data for Delhi, Mumbai & Kolkata. Data for Chennai service area has been included in Circle A, as part of Tamil Nadu

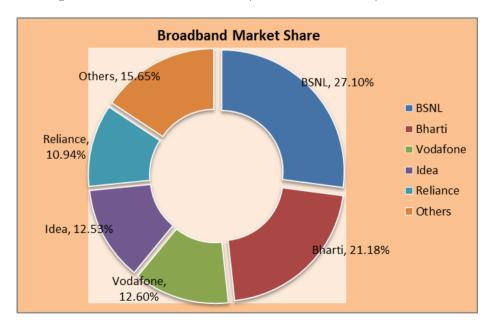
## VII. Broadband (≥ 512 Kbps download)

• As per the reports received from the Broadband service providers, number of broadband subscribers increased from 61.74 Million at the end of Apr-14 to 65.33 million at the end of May-14 with monthly growth rate of 5.82%. Segment wise broadband subscriber base are as below:

| S1. | Segment   | Broadband (in mi | % Change |      |
|-----|---|------------------|----------|------|
| No. |   | Apr-14           | May-14   |      |
| 01  | Wired Subscribers   | 14.91            | 14.95    | 0.25 |
| 02  | Mobile devices users<br>(Phones + Dongles)                        | 46.42            | 49.97    | 7.66 |
| 03  | Fixed Wireless (Wi-Fi,<br>Wi-Max, Point-to-Point<br>Radio & VSAT) | 0.41             | 0.41     | 0.16 |
|     | Total   | 61.74            | 65.33    | 5.82 |

• Top five broadband service providers constitute 84.35% market share of total broadband subscribers at the end of May-14. They are BSNL (17.70 million), Bharti (13.84 million), Vodafone (8.23 million), Idea (8.19 million) and Reliance Communications Group (7.15 million).

#### H. Composition of Broadband (wired+wireless) Market Share



- Top five Wired Broadband Service providers are BSNL (9.98 million), Bharti (1.40 million), MTNL (1.13 million), Beam Telecom (0.39 million) and YOU Broadband (0.39 million).
- Top five Wireless Broadband Service providers are Bharti (12.43 million), Vodafone (8.23 million), Idea (8.19 million), BSNL (7.72 million) and Reliance Communications Group (7.04 Million).

Contact details in case of any clarification:

#### Manish Sinha, Advisor (F&EA), TRAI

Mahanagar Doorsanchar Bhawan Jawahar Lal Nehru Marg, New Delhi - 110002

New Delhi – 110002, Ph: 011-23230752 Fax: 011-23236650

E-mail: manishsinha@trai.gov.in

Authorised to issue:

(Manish Sinha) Advisor (F&EA)

**Note:** Information in this Press Release is based on the data provided by the Service Providers.

|                            |           |           |           |           | Wir       | eless Subs |                       | se                |           |           |                    |                    | Annexure | :-I       |
|----------------------------|-----------|-----------|-----------|-----------|-----------|------------|-----------------------|-------------------|-----------|-----------|--------------------|--------------------|----------|-----------|
|                            |           |           |           |           |           | Page '     |                       | _                 |           |           |                    |                    |          |           |
|                            | Rh        | arti      | Relia     | anco      | Voda      | fone       | Grou <sub>l</sub>     | nta               | Ide       | 22        | Air                | col                | BS       | NII       |
| Circle                     | Apr-14    |           |           | Mav-14    | Apr-14    | Mav-14     |                       |                   | Apr-14    | May-14    | Apr-14             | Mav-14             | Apr-14   | May-14    |
| Andhra Pradesh             | 20114404  | 20191580  | 5433710   | 5198803   | 6258451   | 6231864    | <b>Apr-14</b> 6341294 | May-14<br>6264380 | 12352285  | 12402841  | 2017392            | 2036496            | 9932015  | 9930709   |
|                            |           |           |           | 2225856   |           | 2877553    |                       | 0204300           |           |           |                    |                    | 1295070  |           |
| Assam Bihar                | 4600514   | 4648576   | 2273665   |           | 2847321   |            |                       | 2700271           | 613849    | 618726    | 3788583<br>5329597 | 3825438<br>5332821 |          | 1301538   |
|                            | 22237165  | 22474947  | 9087647   | 9044356   | 7324232   | 7514715    |                       |                   | 6800810   | 6957890   |                    |                    | 3258402  | 3196803   |
| Delhi                      | 10271455  | 10363913  | 7687007   | 7741259   | 9151740   | 9116041    | 2906278               | 2894681           | 5554138   | 5519965   | 3887964            | 4041036            | 4400404  | 0.4.40000 |
| Gujarat                    | 7372596   | 7360092   | 6148098   | 5978141   | 17236757  | 17330026   | 2970564               | 2999174           | 9427794   | 9507851   | 23563              | 23563              | 4123434  | 3440936   |
| Haryana                    | 2441583   | 2441026   | 2088488   | 2037023   | 4958578   | 4967074    | 2553150               | 2557816           | 4238127   | 4222433   | 4092               | 4092               | 3330619  | 3187919   |
| Himachal Pradesh           | 2228736   | 2254692   | 1453414   | 1419295   | 543952    | 549692     | 124047                | 123446            | 566387    | 579203    | 828036             | 829540             | 1434854  | 1432691   |
| J & K                      | 2689238   | 2736722   | 809679    | 784132    | 803763    | 818448     |                       |                   | 379418    | 390058    | 2143408            | 2172823            | 1283922  | 1285886   |
| Karnataka                  | 17224290  | 17369771  | 5592594   | 5457751   | 7174066   | 7177238    | 5903709               | 5982008           | 6760725   | 6747703   | 2601223            | 2680446            | 7071493  | 7092277   |
| Kerala                     | 3730238   | 3758774   | 1907966   | 1980480   | 6677086   | 6703910    | 1689732               | 1697403           | 8806031   | 8905292   | 918                | 918                | 7175488  | 7197738   |
| Kolkata                    | 3895131   | 3899398   | 3645969   | 3700517   | 4715623   | 4746260    | 2867058               | 2837490           | 1358353   | 1353440   | 3087676            | 3153522            | 856548   | 847866    |
| Madhya Pradesh             | 10695374  | 10773067  | 11567723  | 11309609  | 4860890   | 4785527    | 4142805               | 4228760           | 17615776  | 17916003  | 22694              | 22694              | 4523872  | 4144226   |
| Maharashtra                | 10590514  | 10547970  | 7011067   | 6853821   | 15565516  | 15559751   | 6322867               | 6295661           | 19002739  | 19070310  | 1488021            | 1535463            | 6536642  | 6295602   |
| Mumbai                     | 4478975   | 4457868   | 6087466   | 5906333   | 7575012   | 7573551    | 3468062               | 3460713           | 3417770   | 3399044   | 2038952            | 2088581            |          |           |
| North East                 | 3154214   | 3184535   | 860316    | 856831    | 1187803   | 1188994    |                       |                   | 366197    | 365970    | 2371816            | 2398938            | 1540343  | 1546606   |
| Orissa                     | 8004032   | 8076393   | 3574191   | 3594074   | 3449771   | 3463099    | 2114454               | 2144770           | 1125507   | 1124006   | 3689522            | 3721498            | 3342128  | 3355277   |
| Punjab                     | 7558255   | 7543830   | 2853677   | 2806666   | 4725318   | 4694757    | 2387886               | 2395318           | 5901262   | 5894623   | 940802             | 944878             | 4661549  | 4574125   |
| Rajasthan                  | 16004281  | 16137678  | 5804324   | 5720846   | 10126233  | 10237676   | 1994363               | 1964534           | 6095882   | 6169629   | 4710576            | 4786602            | 6035423  | 6019270   |
| Tamil Nadu (incl. Chennai) | 14646630  | 14767148  | 5605140   | 5572484   | 13218395  | 13255512   | 5516477               | 5553624           | 2853605   | 2912166   | 22895536           | 23016412           | 9827685  | 9854088   |
| U.P.(E)                    | 17037098  | 17420366  | 8186026   | 7837339   | 15943480  | 16263373   | 4108929               | 4157855           | 8158364   | 8379541   | 5294759            | 5403834            | 10433685 | 10447693  |
| U.P.(W)                    | 7007593   | 7125815   | 5662138   | 5310591   | 9881548   | 9936373    | 3583334               | 3607474           | 11915796  | 11978168  | 109150             | 109150             | 4482404  | 4429566   |
| West Bengal                | 10599333  | 10702535  | 7038753   | 6999714   | 13066723  | 13283205   | 1132583               | 1108275           | 3247416   | 3305318   | 3875841            | 3963586            | 2041802  | 2033287   |
| Total                      | 206581649 | 208236696 | 110379058 | 108335921 | 167292258 | 168274639  | 62892114              | 62973653          | 136558231 | 137720180 | 71150121           | 72092331           | 93187378 | 91614103  |
| Net Addition               |           | 1655047   |           | -2043137  | _         | 982381     |                       | 81539             | _         | 1161949   |                    | 942210             |          | -1573275  |

|                            |                |         |          |              | Wire    | less Sub    |         | Base    |         |         |         |         | Anne      | kure-l    |          |
|----------------------------|----------------|---------|----------|--------------|---------|-------------|---------|---------|---------|---------|---------|---------|-----------|-----------|----------|
|                            |                |         |          |              |         | Page 2 of 2 |         |         |         |         |         |         |           |           |          |
|                            |                |         |          |              |         | Grou        | •       |         | l       |         |         |         | _         |           |          |
| Circle                     | MTNL Telewings |         | Sist     | Sistema Loop |         |             | Vide    | ocon    | Qua     | drant   | То      |         |           |           |          |
|                            | Apr-14         | May-14  | Apr-14   | May-14       | Apr-14  | May-14      | Apr-14  | May-14  | Apr-14  | May-14  | Apr-14  | May-14  | Apr-14    | May-14    | Net Add. |
| Andhra Pradesh             |                |         | 4817489  | 4935528      |         |             |         |         |         |         |         |         | 67267040  | 67192201  | -7483    |
| Assam                      |                |         |          |              |         |             |         |         |         |         |         |         | 15419002  | 15497687  | 7868     |
| Bihar                      |                |         | 5242326  | 5387944      |         |             |         |         |         |         |         |         | 62044701  | 62609747  | 56504    |
| Delhi                      | 2310934        | 2314934 |          |              | 930887  | 958580      |         |         |         |         |         |         | 42700403  | 42950409  | 25000    |
| Gujarat                    |                |         | 5600894  | 5905502      | 170195  | 174007      |         |         | 1759773 | 1826891 |         |         | 54833668  | 54546183  | -28748   |
| Haryana                    |                |         |          |              |         |             |         |         | 1553109 | 1563614 |         |         | 21167746  | 20980997  | -18674   |
| Himachal Pradesh           |                |         |          |              |         |             |         |         |         |         |         |         | 7179426   | 7188559   | 913      |
| J&K                        |                |         |          |              |         |             |         |         |         |         |         |         | 8109428   | 8188069   | 7864     |
| Karnataka                  |                |         |          |              | 1802637 | 1777389     |         |         |         |         |         |         | 54130737  | 54284583  | 15384    |
| Kerala                     |                |         |          |              | 397683  | 406409      |         |         |         |         |         |         | 30385142  | 30650924  | 26578    |
| Kolkata                    |                |         |          |              | 675555  | 676469      |         |         |         |         |         |         | 21101913  | 21214962  | 11304    |
| Madhya Pradesh             |                |         |          |              |         |             |         |         | 1969864 | 2019497 |         |         | 55398998  | 55199383  | -19961   |
| Maharashtra                |                |         | 6154705  | 6430229      |         |             |         |         |         |         |         |         | 72672071  | 72588807  | -8326    |
| Mumbai                     | 1074068        | 1081674 |          |              |         |             | 2819649 | 2844372 |         |         |         |         | 30959954  | 30812136  | -14781   |
| North East                 |                |         |          |              |         |             |         |         |         |         |         |         | 9480689   | 9541874   | 6118     |
| Orissa                     |                |         |          |              |         |             |         |         |         |         |         |         | 25299605  | 25479117  | 17951    |
| Punjab                     |                |         |          |              |         |             |         |         |         |         | 2262231 | 2273308 | 31290980  | 31127505  | -16347   |
| Rajasthan                  |                |         |          |              | 2153211 | 2143466     |         |         |         |         |         |         | 52924293  | 53179701  | 25540    |
| Tamil Nadu (incl. Chennai) |                |         |          |              | 1016004 | 1016738     |         |         |         |         |         |         | 75579472  | 75948172  | 36870    |
| U.P.(E)                    |                |         | 8636828  | 8903007      |         |             |         |         |         |         |         |         | 77799169  | 78813008  | 101383   |
| U.P.(W)                    |                |         | 6123008  | 6318992      | 218445  | 215906      |         |         |         |         |         |         | 48983416  | 49032035  | 4861     |
| West Bengal                |                |         |          |              | 1714426 | 1735996     |         |         |         |         |         |         | 42716877  | 43131916  | 41503    |
| Total                      | 3385002        | 3396608 | 36575250 | 37881202     | 9079043 | 9104960     | 2819649 | 2844372 | 5282746 | 5410002 | 2262231 | 2273308 | 907444730 | 910157975 | 271324   |
| Net Addition               |                | 11606   |          | 1305952      |         | 25917       |         | 24723   |         | 127256  |         | 11077   |           | 2713245   |          |

|                               |        | Proportion | of VLR o | n the dat | e of Peak | VLR in | the mon | th of May | -14 (%) |       |           | An       | nexure-II |       |
|-------------------------------|--------|------------|----------|-----------|-----------|--------|---------|-----------|---------|-------|-----------|----------|-----------|-------|
| Circle                        | Aircel | Bharti     | BSNL     | Quadrant  | ldea*     | Loop   | MTNL    | Reliance  | Sistema | Tata  | Telewings | Videocon | Vodafone  | Total |
| Andhra Pradesh                | 55.85  | 98.31      | 64.22    |           | 100.58    |        |         | 99.46     |         | 72.33 | 67.54     |          | 90.07     | 87.05 |
| Assam                         | 86.84  | 97.15      | 80.23    |           | 91.38     |        |         | 98.34     |         |       |           |          | 95.27     | 92.78 |
| Bihar                         | 71.14  | 98.60      | 63.98    |           | 107.09    |        |         | 99.68     |         | 51.67 | 79.63     |          | 97.13     | 91.76 |
| Delhi                         | 59.01  | 78.48      |          |           | 96.21     |        | 49.24   | 99.31     | 47.33   | 60.19 |           |          | 93.05     | 82.27 |
| Gujarat                       | 55.11  | 92.50      | 78.40    |           | 101.52    |        |         | 99.29     | 78.93   | 64.52 | 66.30     | 47.87    | 92.96     | 88.14 |
| Haryana                       | 4.47   | 95.33      | 51.00    |           | 99.34     |        |         | 99.40     |         | 73.47 |           | 49.34    | 93.79     | 83.32 |
| Himachal Pradesh              | 58.57  | 97.12      | 79.34    |           | 108.81    |        |         | 95.74     |         | 46.94 |           |          | 97.71     | 88.98 |
| J & K                         | 85.08  | 95.96      | 72.67    |           | 90.43     |        |         | 70.20     |         |       |           |          | 85.70     | 85.66 |
| Karnataka                     | 54.92  | 98.50      | 56.46    |           | 103.12    |        |         | 99.30     | 65.27   | 76.92 |           |          | 91.45     | 87.11 |
| Kerala                        | 127.78 | 97.83      | 76.85    |           | 100.73    |        |         | 97.54     | 61.79   | 70.35 |           |          | 91.97     | 90.45 |
| Kolkata                       | 70.74  | 92.95      | 87.51    |           | 93.69     |        |         | 99.29     | 95.73   | 69.67 |           |          | 92.51     | 87.46 |
| Madhya Pradesh                | 3.36   | 96.89      | 70.30    |           | 104.07    |        |         | 99.39     |         | 71.56 |           | 51.97    | 91.65     | 93.66 |
| Maharashtra                   | 63.67  | 97.60      | 77.54    |           | 103.20    |        |         | 99.37     |         | 74.32 | 68.65     |          | 97.55     | 92.18 |
| Mumbai                        | 52.68  | 84.07      |          |           | 85.37     | 44.26  | 71.59   | 99.34     |         | 61.81 |           |          | 80.23     | 77.46 |
| North East                    | 74.68  | 94.99      | 63.37    |           | 86.57     |        |         | 92.78     |         |       |           |          | 86.71     | 83.21 |
| Orissa                        | 58.92  | 96.89      | 83.73    |           | 103.00    |        |         | 97.65     |         | 66.38 |           |          | 88.84     | 86.33 |
| Punjab                        | 48.51  | 87.86      | 53.39    | 49.67     | 99.03     |        |         | 99.34     |         | 65.77 |           |          | 92.85     | 81.01 |
| Rajasthan                     | 66.57  | 93.98      | 45.73    |           | 105.13    |        |         | 99.46     | 59.31   | 86.09 |           |          | 96.58     | 86.75 |
| Tamil Nadu (incl.<br>Chennai) | 57.41  | 95.52      | 47.23    |           | 83.91     |        |         | 96.38     | 66.20   | 61.43 |           |          | 94.20     | 74.21 |
| U.P. (E)                      | 69.38  | 96.08      | 45.01    |           | 108.31    |        |         | 99.49     |         | 73.26 | 77.18     |          | 101.86    | 86.97 |
| U.P. (W)                      | 24.84  | 90.23      | 54.25    |           | 100.34    |        |         | 99.35     | 56.73   | 65.88 | 78.91     |          | 96.69     | 88.20 |
| West Bengal                   | 76.97  | 96.79      | 83.23    |           | 101.96    |        |         | 99.19     | 73.82   | 51.10 |           |          | 99.00     | 93.70 |
| Total                         | 64.42  | 94.98      | 61.53    | 49.67     | 101.48    | 44.26  | 56.36   | 98.81     | 65.88   | 68.68 | 73.42     | 49.82    | 94.53     | 86.86 |

<sup>\*</sup>Peak VLR in some circles of M/s Idea Cellular, Kerala circle of M/s Aircel and UP(E) circle of Vodafone are more than their HLR due to more number of inroamers.

|                            |          |          |         |         |         | Wii                  | eline Sub | scriber Ba | se      |                  |        |        |        |        |        |        | Annexure-I | II       |
|----------------------------|----------|----------|---------|---------|---------|----------------------|-----------|------------|---------|------------------|--------|--------|--------|--------|--------|--------|------------|----------|
|                            |          |          |         |         |         |                      |           | Group      | )       |                  |        |        |        |        |        |        |            |          |
| Circle                     | BS       | NL       | M       | rnl     | Bh      | Bharti Reliance Tata |           |            | ıta     | Quadrant Sistema |        |        |        | Vod    | afone  | Total  |            |          |
|                            | Apr-14   | May-14   | Apr-14  | May-14  | Apr-14  | May-14               | Apr-14    | May-14     | Apr-14  | May-14           | Apr-14 | May-14 | Apr-14 | May-14 | Apr-14 | May-14 | Apr-14     | May-14   |
| Andhra Pradesh             | 1652001  | 1635489  |         |         | 122449  | 122518               | 87093     | 86690      | 167236  | 167307           |        |        |        |        | 7,980  | 8,040  | 2036759    | 202004   |
| Assam                      | 182709   | 181751   |         |         |         |                      |           |            |         |                  |        |        |        |        | 1,080  | 1,080  | 183789     | 18283    |
| Bihar                      | 364490   | 363041   |         |         |         |                      | 5967      | 5971       | 11544   | 11691            |        |        |        |        | 450    | 480    | 382451     | 38118    |
| Delhi                      |          |          | 1602063 | 1602463 | 1193071 | 1195013              | 184309    | 184350     | 107345  | 108781           |        |        |        |        | 17,640 | 17,700 | 3104428    | 310830   |
| Gujarat                    | 1445557  | 1430574  |         |         | 57540   | 57752                | 94114     | 93623      | 76104   | 76404            |        |        |        |        | 1,500  | 1,500  | 1674815    | 165985   |
| Haryana                    | 446,825  | 442,904  |         |         | 16459   | 16511                | 5512      | 5339       | 25337   | 26009            |        |        |        |        | 60     | 60     | 494193     | 49082    |
| Himachal Pradesh           | 243,891  | 241,307  |         |         |         |                      | 4856      | 4858       | 2510    | 2515             |        |        |        |        |        |        | 251257     | 24868    |
| J & K                      | 186,086  | 184,203  |         |         |         |                      |           |            |         |                  |        |        |        |        |        |        | 186086     | 18420    |
| Karnataka                  | 1516657  | 1499262  |         |         | 494057  | 494268               | 119488    | 119799     | 163218  | 166032           |        |        |        |        | 5,310  | 5,340  | 2298730    | 228470   |
| Kerala                     | 2759947  | 2743889  |         |         | 48478   | 48374                | 50861     | 50522      | 12842   | 13161            |        |        |        |        | 30     | 120    | 2872158    | 2856066  |
| Kolkata                    | 843226   | 836859   |         |         | 104842  | 104326               | 82231     | 82252      | 41506   | 42087            |        |        |        |        | 1770   | 1830   | 1073575    | 1067354  |
| Madhya Pradesh             | 832739   | 831258   |         |         | 226307  | 226283               | 23752     | 23524      | 18713   | 18811            |        |        |        |        | 180    | 180    | 1101691    | 1100056  |
| Maharashtra                | 1866872  | 1851794  |         |         | 70061   | 69938                | 96843     | 96271      | 256165  | 258265           |        |        |        |        | 8,550  | 8,550  | 2298491    | 2284818  |
| Mumbai                     |          |          | 1935190 | 1930198 | 356199  | 350897               | 235349    | 235570     | 523364  | 523461           |        |        |        |        | 9,240  | 9,360  | 3059342    | 3049486  |
| North East                 | 139,019  | 136,832  |         |         |         |                      |           |            |         |                  |        |        |        |        | 60     | 60     | 139079     | 13689    |
| Orissa                     | 333904   | 332724   |         |         |         |                      | 3595      | 3394       | 7352    | 7367             |        |        |        |        | 450    | 450    | 345301     | 34393    |
| Punjab                     | 864667   | 852169   |         |         | 92063   | 91920                | 22447     | 22179      | 17530   | 17345            | 213323 | 215124 |        |        | 360    | 360    | 1210390    | 119909   |
| Rajasthan                  | 789956   | 781025   |         |         | 37498   | 37888                | 22896     | 22760      | 8810    | 8918             |        |        | 55373  | 56083  | 1,350  | 1,410  | 915883     | 908084   |
| Tamil Nadu (incl. Chennai) | 2216617  | 2192395  |         |         | 458834  | 458913               | 146799    | 146601     | 82581   | 83702            |        |        |        |        | 4410   | 4530   | 2909241    | 2886143  |
| U.P.(E)                    | 678253   | 656902   |         |         | 51674   | 51810                | 40529     | 40211      | 14796   | 14962            |        |        |        |        | 690    | 690    | 785942     | 76457    |
| U.P.(W)                    | 499418   | 492648   |         |         | 21090   | 20898                | 6350      | 6303       | 9217    | 9534             |        |        |        |        | 270    | 270    | 536345     | 529653   |
| West Bengal                | 495730   | 491895   |         |         |         |                      | 1998      | 1945       | 3719    | 3789             |        |        |        |        | 30     | 30     | 501477     | 497659   |
| Total                      | 18358564 | 18178921 | 3537253 | 3532661 | 3350622 | 3347309              | 1234989   | 1232162    | 1549889 | 1560141          | 213323 | 215124 | 55373  | 56083  | 61410  | 62040  | 28361423   | 28184441 |
| Net Addition               |          | -179643  | _       | -4592   |         | -3313                |           | -2827      |         | 10252            |        | 1801   |        | 710    |        | 630    |            | -176982  |

### **VLR Subscribers in the Wireless Segment**

**Home Location Register (HLR)** is a central database that contains details of each mobile phone subscriber that is authorized to use the GSM core network. The HLRs store details of every SIM card issued by the mobile phone operator. Each SIM has a unique identifier called an International Mobile Subscriber Identity (IMSI), which is the primary key to each HLR record. The HLR data is stored for as long as a subscriber remains with the mobile phone operator. HLR also manages the mobility of subscribers by means of updating their position in administrative areas. It sends the subscriber data to a Visitor Location Register (VLR).

**Subscriber numbers** reported by the service providers is the difference between the numbers of IMSI registered in service provider's Home Location Register(HLR) and sum of other figures as given below:-

| 1  | Total IMSI's in HLR (A)                                     |
|----|---|
| 2  | Less: $(B=a + b + c + d + e)$                               |
| a. | Test/Service Cards  |
| b. | Employees   |
| c. | Stock in hand/in<br>Distributional Cannels<br>(Active Card) |
| d. | Subscriber Retention period expired                         |
| e. | Service suspended pending disconnection                     |
| 3  | Subscribers Base (A-B)                                      |

**Visitor Location Register** (VLR) is a temporary database of the subscribers who have roamed into the particular area, which it serves. Each base station in the network is served by exactly one VLR; hence a subscriber cannot be present in more than one VLR at a time.

If subscriber is in active stage i.e. he is able to send/receive calls/SMSs he is available both in HLR and VLR. However, it may be possible that the subscriber is registered in HLR but not in VLR due to the reason that he is either switched-off or moved out of coverage area, not reachable etc. In such circumstances he will be available in HLR but not in VLR. This causes difference between subscriber number reported by the service providers and numbers available in VLR.

The VLR data calculated here is on the basis of active subscribers in VLR on the date of Peak VLR of the particular month for which the data is being collected. This data is to be taken from the switches having the purge time of not more than 72 hours.

-----