

#### **Operator Assisted Drive Test Report**

# Panipat to Ambala NH44 26 August . 2023 By TRAI Regional office Jaipur

Key Performance Indicators: All TSPs have met the Drop Call Rate (DCR) benchmark of 2%except VIL 2G. All TSPs have met the Call Setup Success Rate (CSSR) of 95%.

The Operator Assisted Drive Test has been carried out by Regional Office, Jaipur with the help of Service Providers in Panipat to Ambala NH44 area from 9:00 AM to 8:00 PM during 26<sup>th</sup> August 2023. The drive test covered drive route120 kms. Approximately 80 calls were made for each of the TSPs networks: three 2G networks, one 3G networks and three LTE networks covering four TSPs.

Overview

**Voice Summary** 

**Data Summary** 

### Overview

Regional Office, TRAI Jaipur conducted Operator Assisted Drive Test from 26<sup>th</sup> Aug 2023 covering Panipat to Ambala Highway. The performance of Airtel, BSNL, Vodafone Idea and Jio was monitored across various technologies (2G, 3G and 4G). The test results obtained from these drive tests were utilized to assess the network quality for Voice and Data services.

**Voice:** Coverage, Quality, Handover Success Rate, Call Setup Success Rate, Drop Call Rate and Block Call Rate.

Data: Download Throughputs, Upload Throughputs, Web Browsing Delay and Latency.

#### **Drive Test Details:**

**Voice Tests:** Calls were made for 90 sec duration with a wait time of 10 sec between calls in all technologies. The drive test covered a drive route of approximately 120 KMs. Approximately 80 calls were made for each of the TSPs networks: three 2G (Lock Mode) networks, One 3G (Dual mode) networks and three VoLTE networks covering 4 unique TSPs.

#### **Data Tests:**

Dynamic data test was conducted for 209 kms for download throughput in all technologies.

2G - measurement - UE Locked in 2G file size- 500KB

3G - measurement - UE in 3G File Size- 20MB

4G - measurement - UE in LTE File Size- 40MB

| Service      | Specifications  |  |  |  |  |  |  |
|--------------|---|--|--|--|--|--|--|
| Download     | 2G (Locked) - 500KB, 3G (Dual) - 20 MB, 4G (Free) - 40 MB                 |  |  |  |  |  |  |
| Upload       | 2G (Locked) - 100KB, 3G (Dual) - 5 MB, 4G (Free) - 10 MB                  |  |  |  |  |  |  |
| Web Browsing | 3 links of e/m commerce website www.amazon.in, www.flipkart.com and PayTm |  |  |  |  |  |  |
| Latency      | 32 Bytes on www.google.com  |  |  |  |  |  |  |

Overview Details

# Overview

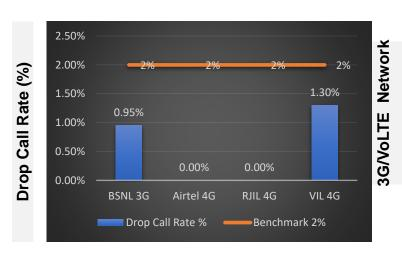
#### **Voice & Dynamic Data Test Drive Route**

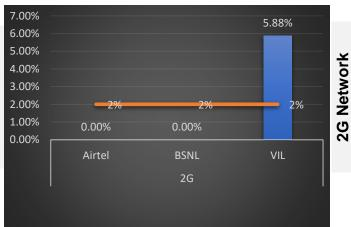


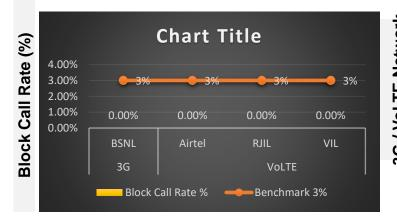
# Voice Calls

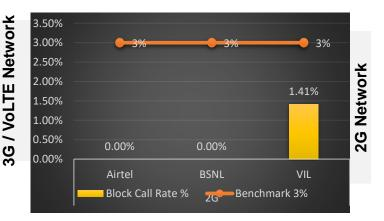
#### **Key Observations**

**QoS compliance** of the TSPs in Panipat to Ambala Highway for Voice across technologies 2G/3G/4G-VoLTE:









| KPIs              | 2G     |       |       |       | 3G     |       | 4G    |  |
|-------------------|--------|-------|-------|-------|--------|-------|-------|--|
| KPIS              | Airtel | BSNL  | VIL   | BSNL  | Airtel | RJIL  | VIL   |  |
| Drop Call Rate %  | 0.00%  | 0.00% | 5.88% | 0.95% | 0.00%  | 0.00% | 1.30% |  |
| Block Call Rate % | 0.00%  | 0.00% | 1.41% | 0.00% | 0.00%  | 0.00% | 0.00% |  |

- a) All TSPs have met the 2% QOS benchmark of Drop Call Rate (DCR%).
- b) Call Block Rate (CBR%) benchmark of 3% was achieved by all TSP's.

Voice Summary 4

# **Voice Calls**

#### **Key Observations**

#### Coverage

a) Percentage of coverage samples for 2G ≥ -85 dBm.

| TCDo       | 2G     |        |        |  |  |
|------------|--------|--------|--------|--|--|
| TSPs       | Airtel | BSNL   | VIL    |  |  |
| Coverage % | 99.69% | 89.33% | 90.00% |  |  |

b) Percentage of coverage samples for 3G ≥ -90 dBm

| TSPs       | 3G     |
|------------|--------|
|            | BSNL   |
| Coverage % | 78.83% |

c) Percentage of coverage samples for LTE ≥ -110 dBm.

| TSDc       |                     | VoLTE  |        |  |  |  |
|------------|---------------------|--------|--------|--|--|--|
| 1375       | TSPs Airtel JIO VII |        |        |  |  |  |
| Coverage % | 99.62%              | 99.48% | 98.00% |  |  |  |

d) Percentage of time spent on 3G/4G network

| TSPs                          | 3G     | VoLTE   |         |         |  |
|-------------------------------|--------|---------|---------|---------|--|
| 1375                          | BSNL   | Airtel  | VIL     |         |  |
| Time spent on 3G/4G Network % | 53.67% | 100.00% | 100.00% | 100.00% |  |

Voice Summary

# Data Services Dynamic

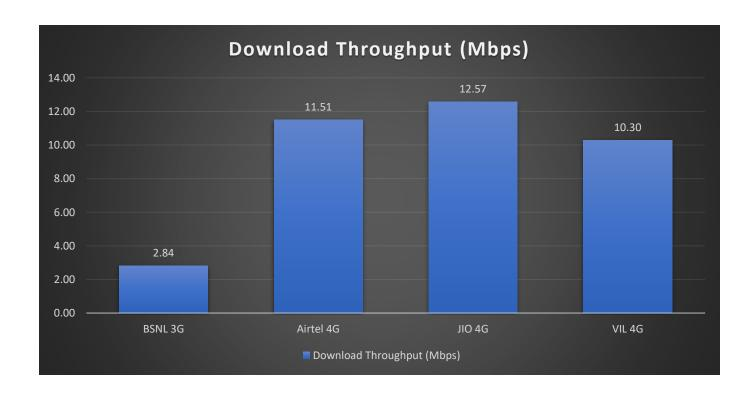
Key Observations

Dynamic Data was tested for whole voice route. Download Throughput was tested.

#### Data Download Performance (kbps) - Dynamic

#### 3G/4G/ Network:

|                            | 3G/VoLTE |           |        |        |  |  |
|----------------------------|----------|-----------|--------|--------|--|--|
| Data Services Dynamic      | BSNL 3G  | Airtel 4G | JIO 4G | VIL 4G |  |  |
| Download Throughput (Mbps) | 2.84     | 11.51     | 12.57  | 10.30  |  |  |



Data Summary 6

# Summary

# City Level Summary-Voice

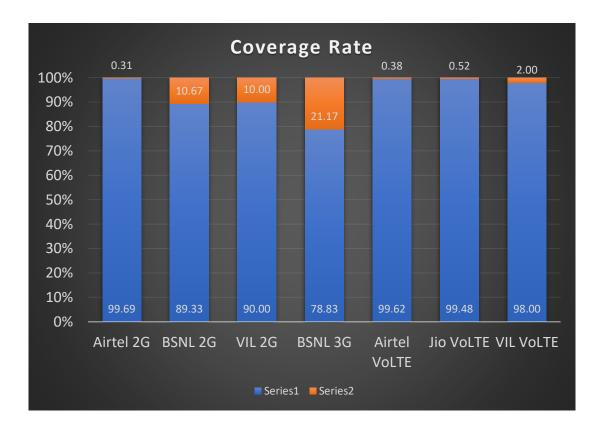
|                       | 2G      |         |        |  |  |  |
|-----------------------|---------|---------|--------|--|--|--|
| Voice Call            | Airtel  | BSNL    | VIL    |  |  |  |
| Call Attempt          | 76      | 105     | 71     |  |  |  |
| Blocked Call Rate (%) | 0.00%   | 0.00%   | 1.45%  |  |  |  |
| CSSR% (Accessibility) | 100.00% | 100.00% | 98.45% |  |  |  |
| Drop Call Rate (%)    | 0.00%   | 0.00%   | 5.88%  |  |  |  |
| Mobility HOSR (%)     | 100.00% | 98.40%  | 99.19% |  |  |  |
| Rx Quality (%)        | 91.04%  | 94.33%  | 95.00% |  |  |  |
| Average CST Sec       | 3.71    | 3.01    | 5.01   |  |  |  |

|                       | 3G/VoLTE |              |           |           |  |  |  |
|-----------------------|----------|--------------|-----------|-----------|--|--|--|
| Voice Call            | BSNL 3G  | Airtel VoLTE | JIO VoLTE | VIL VoLTE |  |  |  |
| Call Attempt          | 105      | 80           | 97        | 77        |  |  |  |
| Blocked Call Rate (%) | 0.00%    | 0.00%        | 0.00%     | 0.00%     |  |  |  |
| CSSR% (Accessibility) | 100.00%  | 100.00%      | 100.00%   | 100.00%   |  |  |  |
| Drop Call Rate (%)    | 0.95%    | 0.00%        | 0.00%     | 1.30%     |  |  |  |
| Mobility HOSR (%)     | 100.00%  | 99.80%       | 98.58%    | 99.31%    |  |  |  |
| Rx Quality (%)        | 89.58%   | 94.00%       | 91.07%    | 86.00%    |  |  |  |
| Average CST Sec       | 3.40     | 1.60         | 0.54      | 2.60      |  |  |  |

Summary 7

RF Coverage relates to the geographical footprint within the system that has sufficient RF signal strength to provide for a call session. The Coverage rate is calculated on the basis of % of samples in which the Rx level  $\geq$  -85 dBm, RSCP is  $\geq$  -90 dBm & RSRP  $\geq$  -110dBm. The details are as follows.

| TSP          | Coverage Rate % |
|--------------|-----------------|
| Airtel 2G    | 99.69%          |
| BSNL 2G      | 89.33%          |
| VIL 2G       | 90.00%          |
| BSNL 3G      | 78.83%          |
| Airtel VoLTE | 99.62%          |
| Jio VoLTE    | 99.48%          |
| VIL VoLTE    | 98.00%          |



100%

1182904

|       | TSP-AI     | RTEL               |              |        |         |  |
|-------|------------|--------------------|--------------|--------|---------|--|
|       | Technology | Covera             |              |        |         |  |
| i     | 2G         | 99.69              | 9%           |        |         |  |
| 2G    | VoLTE      | 99.62              | 2%           |        |         |  |
| 26    |            |                    | 2G           |        |         |  |
|       |            | Overall<br>RxLevel | #<br>Samples | % PDF  | Legends |  |
|       |            | [Max, >=-75]       | 564937       | 84.65% |         |  |
|       |            | [-75, >=-85)       | 100347       | 15.04% |         |  |
|       |            | [-85, >=-95)       | 2062         | 0.31%  |         |  |
|       |            | [-95, >=Min)       | 0            | 0%     |         |  |
|       | <b>,</b>   | Total              | 667346       | 100%   |         |  |
| VoLTE |            | VolTE              |              |        |         |  |
|       |            | Overall RSRP       | # Samples    | % PDF  | Legends |  |
|       |            | [Max, >=-80]       | 437537       | 36.99% |         |  |
|       |            | [-80, >=-90)       | 402512       | 34.03% |         |  |
|       |            | [-90, >=-110)      | 338345       | 28.60% |         |  |
|       | 7          | [-110, >=Min)      | 4510         | 0.38%  |         |  |

Coverage Details 9

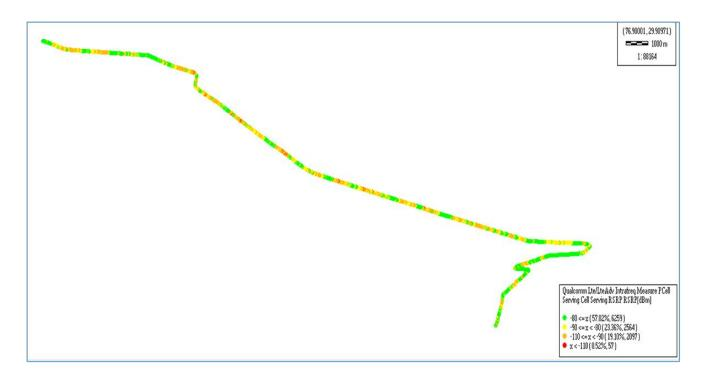
Total

#### **TSP-BSNL** Technology Coverage % 89.33% 2G 2G 3G 78.83% 3G A Tools Panipat-Ambala\_NH44\_1\_26Aug23 F X RSCP best active set (RSCP (dBm)) BSNL2G\_2023.nbf Sites X BSNL3G\_Updated-Nov2021.nbf Site( × X BSNL3G\_Updated-Nov2021.nbf Si ✓ X ▲ Events

|                 |                  |             | 2G     |        |         |
|-----------------|------------------|-------------|--------|--------|---------|
| Overall RxLevel | # Sam            | oles        | 9/     | 6 PDF  | Legends |
| [Max, >=-75]    | 1039             | )4          | 5      | 7.04%  |         |
| [-75, >=-85)    | 588              | 3           | 3      | 2.29%  |         |
| [-85, >=-95)    | 194 <sup>-</sup> | 1           | 1      | 0.65%  |         |
| [-95, >=Min)    | 4                |             | C      | ).02%  |         |
| Total           | 1822             | <b>22</b> 1 |        | 100%   |         |
|                 | 3                | G           |        |        |         |
| Overall RSCI    | P                | # S         | amples | % PDF  | Legends |
| [Max, >=-70]    |                  | •           | 1401   | 13.00% |         |
| [-70, >=-80)    |                  | 2           | 2878   | 26.72% |         |
| [-80, >=-90)    |                  | 4212        |        | 39.10% |         |
| [-90, >=Min)    |                  | 4           | 2281   | 21.18  |         |
|                 | Total            | 1           | 0772   | 100%   |         |

#### JIO

| Technology | Coverage % |
|------------|------------|
| VoLTE      | 99.48%     |



|               | VoLTE /5G |        |         |
|---------------|-----------|--------|---------|
| Overall RSRP  | # Samples | % PDF  | Legends |
| [Max, >=-80]  | 6259      | 57.02% |         |
| [-80, >=-90)  | 2564      | 23.36% |         |
| [-90, >=-110) | 2097      | 19.10% |         |
| [-110, >=Min) | 57        | .52%   |         |
| Total         | 10977     | 100%   |         |

| VIL        |                 |  |
|------------|-----------------|--|
| Technology | Coverage Rate % |  |
| 2G         | 90.00%          |  |
| VoLTE      | 98.00%          |  |

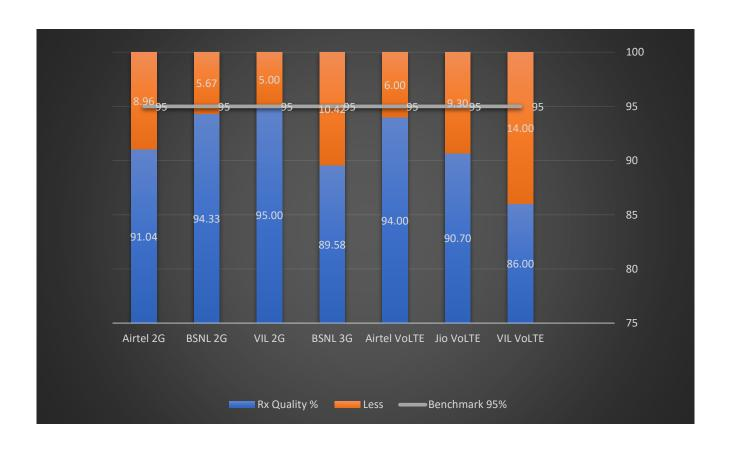


| 2G                 |           |       |         |
|--------------------|-----------|-------|---------|
| Overall<br>RxLevel | # Samples | % PDF | Legends |
| [Max, >=-75]       | 397501    | 66%   |         |
| [-75, >=-85)       | 141545    | 24%   |         |
| [-85, >=-95)       | 60218     | 10%   |         |
| [-95, >=Min)       | 2550      | 0%    |         |
| Total              | 601814    | 100%  |         |

| VoLTE         |           |       |         |
|---------------|-----------|-------|---------|
| Overall RSRP  | # Samples | % PDF | Legends |
| [Max, >=-80]  | 785460    | 71%   |         |
| [-80, >=-90)  | 118405    | 11%   |         |
| [-90, >=-110) | 153741    | 14%   |         |
| [-110, >=Min) | 54522     | 5%    |         |
| Total         | 1112128   | 100%  |         |

For measuring voice quality, as per the QoS norms, RxQual <=5 for GSM TSPs, EcNo >= -14 dBm for 3G TSP sand SINR >0 in case of VoLTE is considered to be good, where as quality beyond this benchmark is considered to be bad. The benchmark should usually be  $\geq 95\%$ .

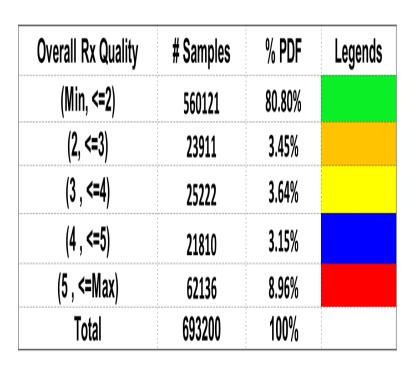
| <u>TSP</u>   | Rx Quality % |
|--------------|--------------|
| Airtel 2G    | 91.04%       |
| BSNL 2G      | 94.33%       |
| VIL 2G       | 95.00%       |
| BSNL 3G      | 89.58%       |
| Airtel VoLTE | 94.00%       |
| Jio VoLTE    | 91.07%       |
| VIL VoLTE    | 86.00%       |



#### Airtel

| Technology | Rx Quality % |
|------------|--------------|
| 2G         | 94.33%       |
| VoLTE      | 94.00%       |

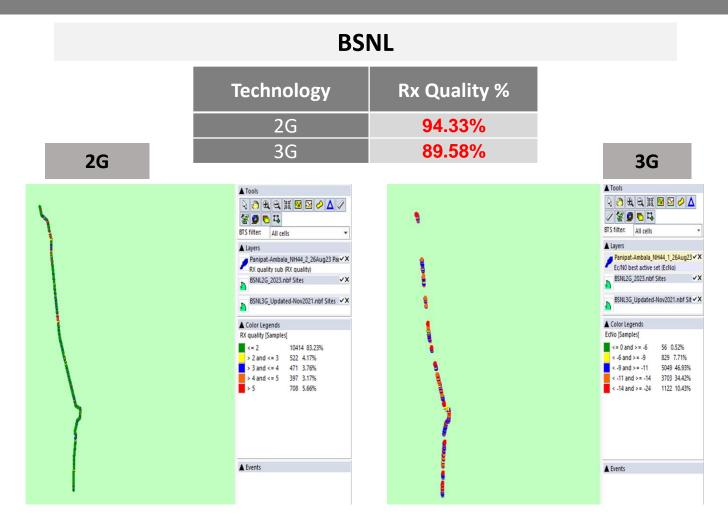
2G



VolTE



| Overall Rx<br>Quality | #<br>Samples | % PDF | Legend<br>s |
|-----------------------|--------------|-------|-------------|
| (Min, <=2)            | 73866        | 6%    |             |
| (0, <=5)              | 583236       | 48%   |             |
| (5, <=10)             | 323692       | 27%   |             |
| (10, <=15)            | 154146       | 13%   |             |
| (15, <=Max)           | 86497        | 7%    |             |
| Total                 | 1221437      | 100%  |             |

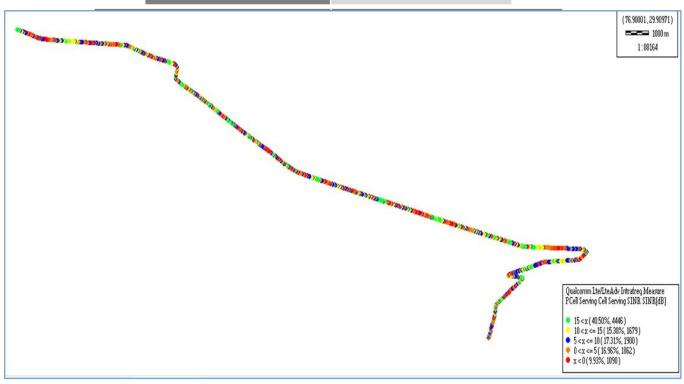


| Overall Rx Quality | # Samples | % PDF | Legends |
|--------------------|-----------|-------|---------|
| (Min, <=2)         | 10414     | 83.23 |         |
| (2, <=3)           | 522       | 4.17  |         |
| (3 , <=4)          | 471       | 3.76  |         |
| (4 , <=5)          | 397       | 3.17  |         |
| (5 , <=Max)        | 708       | 5.66  |         |
| Total              | 12512     | 100%  |         |

| Overall Ec/No | # Samples | % PDF | Legends |
|---------------|-----------|-------|---------|
| (Max, <=-6)   | 56        | 0.52  |         |
| (-6, <=-9)    | 829       | 7.71  |         |
| (-9, <=-11)   | 5049      | 46.93 |         |
| (-11, <=-14)  | 3703      | 34.41 |         |
| (-14, <= 24)  | 1122      | 10.43 |         |
| Total         | 10759     | 100%  |         |

For measuring voice quality, as per the QoS norms, RxQual <= 5 for GSM TSPs, EcNo >= -14 dBm for 3G TSP sand SINR >0 in case of VoLTE is considered to be good, whereas quality beyond this benchmark is considered to be bad. The benchmark should usually be  $\geq 95\%$ .

| Technology | Rx Quality % |
|------------|--------------|
| VoLTE      | 91.07%       |



| Overall SINR | # Samples | % PDF  | Legends |
|--------------|-----------|--------|---------|
| (Min, <=0)   | 1090      | 9.93%  |         |
| (0, <=5)     | 1862      | 16.96% |         |
| (5, <=10)    | 1900      | 17.31% |         |
| (10, <=15)   | 1679      | 15.30% |         |
| (15, <=Max)  | 4446      | 40.50% |         |
| Total        | 10977     | 100%   |         |

#### VIL

| Technology | Rx Quality % |
|------------|--------------|
| 2G         | 95.00%       |
| 4G         | 86.00%       |

2G



|                       | -:        |       | -:      |
|-----------------------|-----------|-------|---------|
| Overall Rx<br>Quality | # Samples | % PDF | Legends |
| (Min, <=2)            | 2119457   | 89.5% |         |
| (2, <=3)              | 53613     | 2.3%  |         |
| (3 , <=4)             | 53921     | 2.3%  |         |
| (4 , <=5)             | 43932     | 1.8%  |         |
| (5 , <=Max)           | 97124     | 4.1%  |         |
| Total                 | 2368047   | 100%  |         |

VoLTE

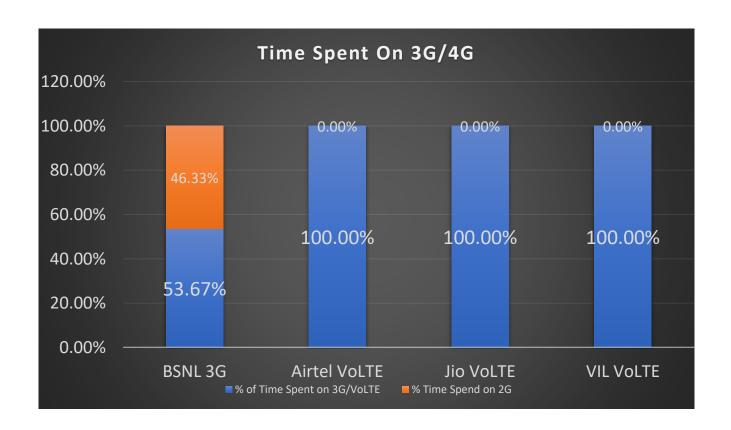


| Overall SINR | # Samples | % PDF | Legends |
|--------------|-----------|-------|---------|
| (Min, <=0)   | 914138    | 9%    |         |
| (0, <=5)     | 1232545   | 12%   |         |
| (5, <=10)    | 6421488   | 63%   |         |
| (10, <=15)   | 952695    | 9%    |         |
| (15, <=Max)  | 695484    | 7%    |         |
| Total        | 10216350  | 100%  |         |

17

#### **III. Technology Details**

| TSP          | % of Time Spent on 3G/VoLTE |
|--------------|-----------------------------|
| BSNL 3G      | 53.67%                      |
| Airtel VoLTE | 100.00%                     |
| Jio VoLTE    | 100.00%                     |
| VIL VoLTE    | 100.00%                     |



Technology Details 18