

Operator Assisted Drive Test Report

SANGAREDDY - SSA APRIL - 2023

(RO, Hyderabad)

<u>Key Performance Indicators:</u> All TSPs have met the Drop Call Rate (DCR) benchmark of 2% except BSNL 2G & 3G Networks. All TSPs have met the Call Setup Success Rate (CSSR) of 95%. All TSPs have met the Rx Quality of 95% except BSNL 2G & 3G, JIO VoLTE, VIL 2G & VoLTE networks.

The Operator Assisted Drive Test (OADT) has been carried out by TRAI RO Hyderabad with the help of Service Providers in Sangareddy City and Zaheerabad, Narsapur, Medak, Tupran, Patancheruvu, Gajwel & Siddipet from 9:00 AM to 8:00 PM during 25th to 28th April 2023. The drive test covered drive route of 485 KMs & 6 hotspot over a period of 4 days. Approximately 645 calls were made for each of the 7 networks: Three 2G networks, One 3G networks and Three LTE networks covering four TSPs.







Overview

TRAI RO Hyderabad conducted Operator Assisted Drive Test from 25th to 28th April 2023 covering various locations in Sangareddy City, Zaheerabad, Narsapur, Medak, Tupran, Patancheruvu, Gajwel & Siddipet. The performance of Airtel, BSNL, Jio and Vodafone Idea Limited were monitored across various technologies (2G, 3G, and 4G). The test results obtained from these drive tests were utilized to assess the network quality for Voice and Data services in terms of

Voice: Coverage, Quality, Handover Success Rate, Call Setup Success Rate, Drop Call Rate and Block Call Rate.

Data: Download and Upload Throughputs, Web Browsing Delay and Latency **Drive Test Details :**

Voice Tests: Calls were made for 90 sec duration with wait time of 10 sec between calls in all technologies. The drive test covered a drive route of approximately 485KMs over a period of 4 days from 25th to 28th April 2023. Approximately 645 calls were made for each of the 7 networks: three 2G (Lock Mode) networks, one 3G (Dual mode) networks and three VoLTE network covering 4 unique TSPs.

Data Tests:

1. Dynamic data test was conducted for 485KMs over a period of 3 days for download throughput for 3G & 4G technologies.

Data Tests were performed at 6 static locations for 2G, 3G & 4G technologies.

2. For Voice and Data KPI's, 2G measurement is done with UE locked mode, 3G measurement is done with UE in Dual mode (2G & 3G) and 4G measurement is done with UE in Free Mode.

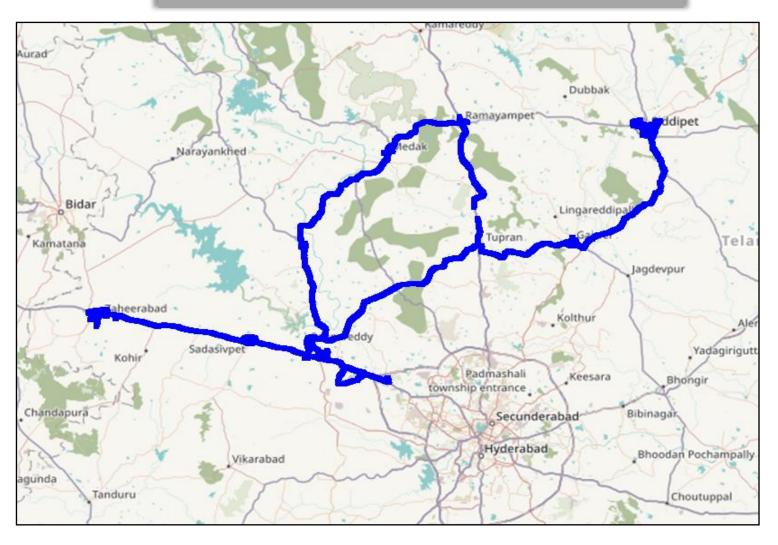
* 3G KPI's which are calculated from UE in Dual Mode (2G & 3G) includes samples and events of 2G.

* 4G KPI's which are calculated from the UE in Free Mode included samples and events of 2G & 3G.

Service	Specifications				
Download	2G (Locked) - 500KB, 3G (Dual) - 20 MB, 4G (Free) - 40 MB				
Upload	2G (Locked) - 100KB, 3G (Dual) - 5 MB, 4G (Free) - 10 MB				
Web Browsing	3 links of e/m commerce website www.amazon.in, www.flipkart.com and www.myntra.com				
Video Streaming	130 Sec Clip				
Latency	32 Bytes on www.google.com				

Overview

Voice & Dynamic Data Test Drive Route



Areas Covered –Sangareddy Town, Sangareddy to Zahirabad.				
Peddapur	Kamkole			
Sadashivpet	Digwal			
Budhera	Zahirabad			
	 Sangareddy to cheruvu 			
Kandi	Rudraram			
IIT Hyderabad Isnapur				
Koulampet Patancheruvu				
· · ·				

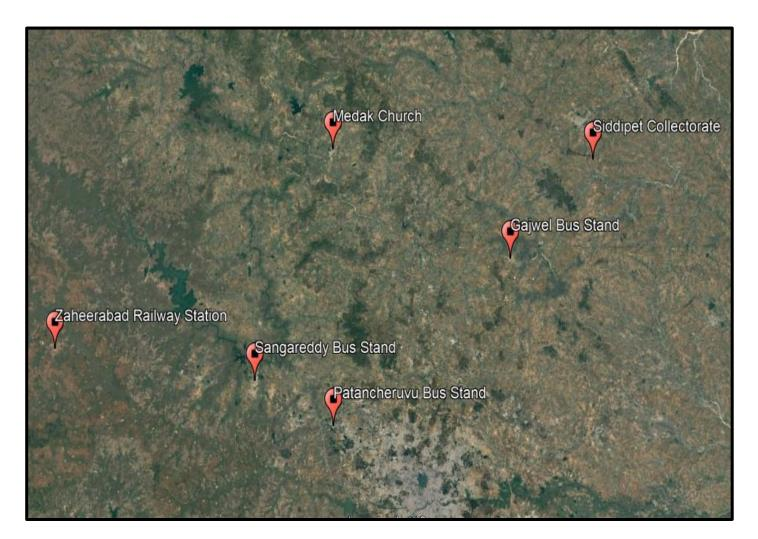
Areas Covered - Sangareddy to					
Ramayampet					
Patancheruvu	Ramayampet				
Ismailkhanpet	Narsingi				
Jogipet	Chegunta				
Rangampet	Tupran				
Pthamsettpally	Shivampet				
Medak	Narsapur				
Pathur	Doultabed				
Areas Covered -	Tupran to Siddipet				
Nacharam	Duddeda				
Gajwel	Ponnal				
Pragnapur	Siddipet				

Overview

Data Service Test- Static Locations

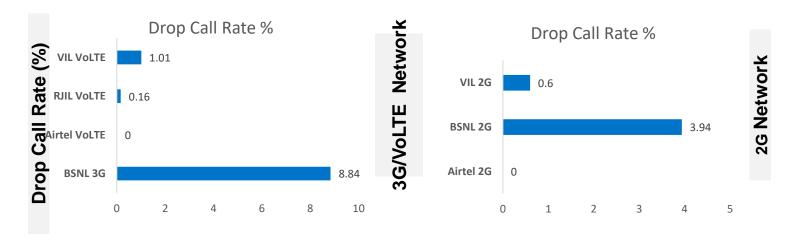
6 Static Locations

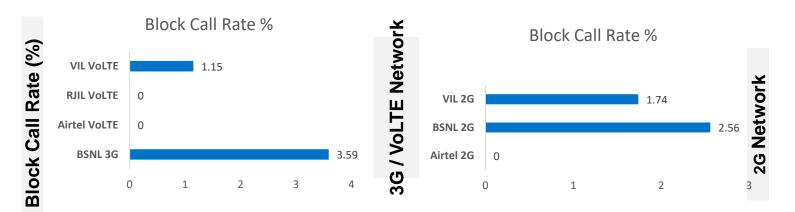
- 1.Zaheerabad Railway Station
- 2.Sangareddy Bus Stand
- 3.Patancheruvu Bus Stand
- 4.Medak Church
- 5.Gajwel Bus Stand
- 6.Siddipet Collectorate



Voice Calls

QoS compliance of the TSPs in Vizianagaram for Voice across technologies 2G/3G/4G-VoLTE:





KDIa			2G 3G		VoLTE		
KPIs	Airtel	BSNL	VIL	BSNL	Airtel	RJIL	VIL
Drop Call Rate %	0	3.94	0.60	8.84	0	0.16	1.01
Block Call Rate %	0	2.56	1.74	3.59	0	0	1.15

a) All TSPs have met the 2% QoS benchmark of Drop Call Rate (DCR%) except BSNL 2G & 3G networks

b) Call Block Rate (CBR%) benchmark of 3% was achieved by all TSP's except BSNL 3G network.

Voice Calls

Key Observations

Coverage

a) Percentage of coverage samples for $2G \ge -85$ dBm.

TSPS	2G			
1353	Airtel	BSNL	VIL	
Coverage %	84.4	97.4	71.2	

b)Percentage of coverage samples for $3G \ge -90dBm \& LTE \ge -110 dBm$.

TSP	3G Volte				
135	BSNL	Airtel JIO		VIL	
Coverage %	58.6	98.12	95.80	91.23	

c) Percentage of time spent on 3G/VoLTE network

	3G	VoLTE				VoLTE		
TSP	BSNL	Airtel	JIO	VIL				
Time spent %	100	100	100	98.7				

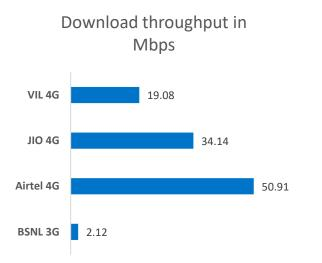
Data Services Static

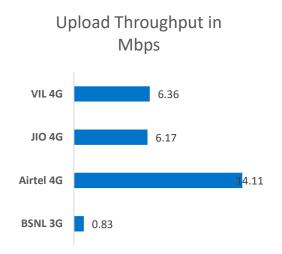
Key Observations (Average of 6 Hotspots)

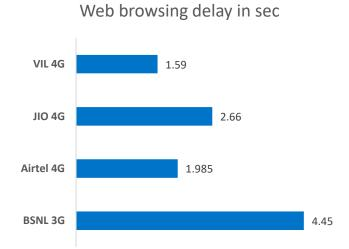
Data was tested at 6 locations .Following services were tested: Data Download/Upload, Latency (www.google.com), and Web browsing (Flipkart, Amazon, Myntra)

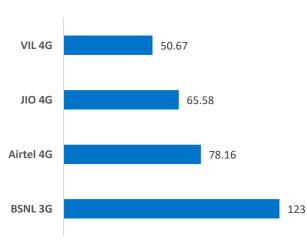
Data Download and Upload Performance (Mbps)

3G/4G Network:







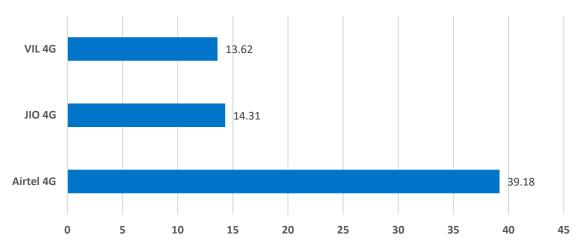


Latency in msec

Data Services Dynamic

Dynamic Data was tested for 485 KMs. Download Throughput was tested.

Data Download Performance (Mbps) - Dynamic



Download throughput in Mbps

Key

Observations

Data Services	3G/VoLTE			
Dynamic	Airtel 4G	JIO 4G	VIL 4G	
Download throughput in Mbps	39.18	14.31	13.62	

Summary

SSA Level Summary (Average of 6 Hotspots) - Data Services

Data Services Static	2G				
Data Services Static	Airtel	BSNL	VIL		
Download throughput in Kbps	164.8	54.36	145.00		
Upload Throughput in Kbps	42.9	30.23	61.88		
Web browsing delay in second	4.992	23.97	11.17		
Latency in (msec)	345.7	260.33	222.00		

	3G / VoLTE				
Data Services Static	BSNL 3G	Airtel VoLTE	JIO VoLTE	VIL VoLTE	
Download throughput in Mbps	2.12	50.91	34.14	19.08	
Upload Throughput in Mbps	0.83	14.11	6.17	6.36	
Video Streaming Delay in Sec	4.4	0	1.13	1.63	
Web browsing delay in sec	4.45	1.985	2.66	1.59	
Latency in msec	123	78.16	65.58	50.67	

Summary

SSA Level Summary-Voice

	2G			
Voice Calls	Airtel	BSNL	VIL	
Call attempts	644	391	693	
Block call rate %	0	2.56	1.15	
CSSR %	100	97.30	98.84	
Drop call rate %	0	3.94	1.01	
Mobility HOSR %	100	96.71	96.9	
Rx Quality %	96.09	89.0	80.62	

Voice Calls	3G	VoLTE		
TSP (For 3G)	BSNL	Airtel	JIO	VIL
Call attempts	223	665	629	600
Block call rate %	3.59	0	0	1.5
CSSR %	96.4	100	99.37	97.08
Drop call rate %	8.84	0	0.16	0.6
Mobility HOSR %	91.2	99.86	98.46	97.2
RX Quality %	94.5	96.28	85.29	85.6

Data Services Static

SSA Level Summary

Zahaarahad Dailway Station	2G		
Zaheerabad Railway Station	Airtel	BSNL	VIL
Download throughput in Kbps	181.8	52.07	121.4
Upload Throughput in Kbps	31.3	19.2	41.10
Web browsing delay in second	3.47	25.7	7.62
Latency in (msec)	328.72	251.0	187

Congoroddy Duo Stond	2G		
Sangareddy Bus Stand	Airtel	BSNL	VIL
Download throughput in Kbps	154.6	145.0	210.3
Upload Throughput in Kbps	34.6	106.0	66.2
Web browsing delay in second	6.29	18.4	11.33
Latency in (msec)	480.46	225.0	270

Patan Chervu Bus Stand	2G		
	Airtel	BSNL	VIL
Download throughput in Kbps	149.8	20.4	230.7
Upload Throughput in Kbps	41.4	11.8	39.1
Web browsing delay in second	5.7	24.8	9.68
Latency in (msec)	377.46	233.0	190

Madak Church	2G		
Medak Church	Airtel	BSNL	VIL
Download throughput in Kbps	170.0	61.2	125.3
Upload Throughput in Kbps	41.8	18.6	65.2
Web browsing delay in second	3.11	31.6	15.05
Latency in (msec)	232.84	278.0	280

Coivel Due Stand	2G		
Gajwel Bus Stand	Airtel	BSNL	VIL
Download throughput in Kbps	173.3	32.7	90.1
Upload Throughput in Kbps	39.5	14.6	82.9
Web browsing delay in second	5.9	20.11	13.35
Latency in (msec)	433.04	330.0	210

Siddipet collecorate	2G		
	Airtel	BSNL	VIL
Download throughput in Kbps	159.3	14.8	92.2
Upload Throughput in Kbps	68.8	11.19	76.8
Web browsing delay in second	5.48	23.26	10.01
Latency in (msec)	221.46	245.0	195

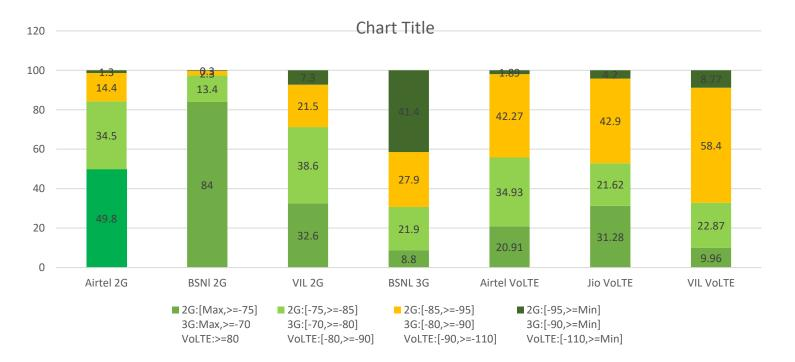
Data Services static

SSA Level Summary (contd.)

	3G		4G	1
Zaheerabad Railway Station	BSNL	Airtel	JIO	VIL
Download throughput in Mbps	2.23	42.56	56.07	21.56
Upload Throughput in Mbps	0.78	18.89	5.74	9.76
Web browsing delay in second	5.13	2.4	2.02	1.53
Latency in (msec)	145.0	72.6	63.5	56
Sangareddy Bus Stand			G	
	BSNL	Airtel	JIO	VIL
Download throughput in Mbps	7.13	54.81	63.29	25.53
Upload Throughput in Mbps	0.40	13.92	9.08	9.072
Web browsing delay in second	5.29	1.79	3.76	1.30
Latency in (msec)	140.0	91.44	72	53
	20		40	
Patan Chervu Bus Stand	3G	Airtel	4G JIO	VIL
Download throughout in Mhos	BSNL 1.77	45.81	20.46	
Download throughput in Mbps Upload Throughput in Mbps	1.02	45.81	20.40 3.7	19.42
Web browsing delay in second	4.82	2.6	2.63	13.01 1.02
Latency in (msec)	137.0	66.27	60.5	44
	107.0	00.27	00.5	
	3G	4G		
Medak Church	BSNL	Airtel	JIO	VIL
Download throughput in Mbps	2.309	49.18	11.35	11.98
Upload Throughput in Mbps	0.4	10.36	4.07	2.014
Web browsing delay in second	3.81	0.97	3.48	1.43
Latency in (msec)	158.0	94.85	63.5	49
Gajwel Bus Stand	3G		4G	
-	BSNL	Airtel	JIO	VIL
Download throughput in Mbps	1.87	46.71	13.28	19.74
Upload Throughput in Mbps	0.64	11.46	3.51	1.97
Web browsing delay in second	4.75	1.34	2.12	2.01
Latency in (msec)	81.0	62.86	66.50	56
	3G		4G	
Siddipet collecorate	BSNL	Airtel	JIO	VIL
Download throughput in Mbps	2.41	66.4	43.62	16.23
Upload Throughput in Mbps	1.31	15.08	6.45	2.32
Web browsing delay in second	3.76	2.81	2.37	2.23
Latency in (msec)	94.0	80.95	67.5	46

RF Coverage relates to the geographical footprint within the system that has sufficient RF signal strength to provide for a call session. The Coverage rate is calculated on the basis of % of samples in which the Rx level \geq -85 dBm, RSCP is \geq -90 dBm & RSRP \geq -110dBm. The details are as follows.

TSP	Coverage Rate %		
Airtel 2G	84.3		
BSNL 2G	84.0		
VIL 2G	71.2		
BSNL 3G	58.6		
Airtel VoLTE	98.12		
Jio VoLTE	95.80		
VIL VoLTE	91.23		

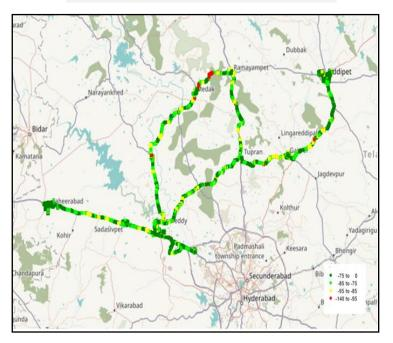


AIRTEL

Technology	Coverage Rate %
2G	84.4
VoLTE	98.12

Aurad

2G



	Dubbak
	Ramayamper
Narayankhed	atedak a
N M Charles	
Bidar	Lingareddipa
Kamatana	Tupran Gat Tel
W. C. S. Marker Marker	Jagdevpur
(Carriella	
Sadasiypet	Kolthur
Kohir	Yadagirig
	Padmashali Keesar rownship entrance rance Bhongir
Chandapura	Secunderabad Bibinagar
	-80 to 0
Vikarabad	Hyderabad -90 to -80 impa
agunda Tanduru	-120 to -110 -140 to -120
	and the second

VoLTE

-

Ya

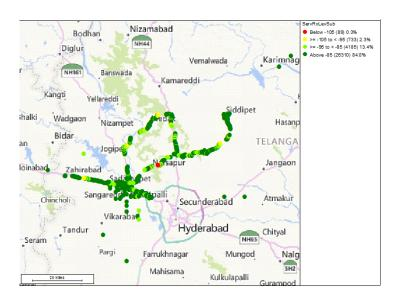
2G			
Overall RxLevel	# Samples	%	
[Max, >=-75]	3093333	49.8	
[-75, >=-85]	2142810	34.5	
[-85, >=-95]	891778	14.4	
[-95, >=Min]	78763	1.3	
Total	6206684		

VoLTE			
Overall RSRP	# Samples	%	
[Max, >=-80]	3655815	20.91	
[-80, >=-90]	6107339	34.93	
[-90, >=-110]	7393908	42.27	
[-110, >=-120]	301675	1.73	
[-120, >=Min]	27422	0.16	
Total	17486159		

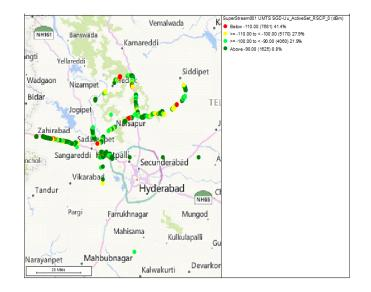
BSNL

Technology	Coverage Rate %
2G	84.0
3G	58.6

2**G**



3G (Dual mode)

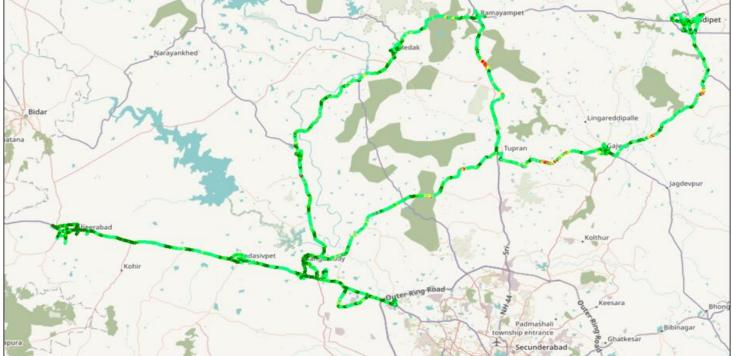


2G			
Overall RxLevel	# Samples	% PDF	
[Max, >=-85]	26310	84.0	
[-85, >=-95)	4185	13.4	
[-95, >=-105)	733	2.3	
[-105, >=Min)	89	0.3	
Total	31317	100	

	3G	
Overall RSCP	# Samples	% PDF
[Max, >=-90]	1625	8.8
[-90, >=-100)	4060	21.9
[-100,>=-110)	5170	27.9
[-110, >=Min)	7681	41.4
Total	18536	100

JIO

	Technology	Coverage Rate %
	VoLTE	95.80
Bidar	Narayankhed	Dubbak Bamayampet Diedak

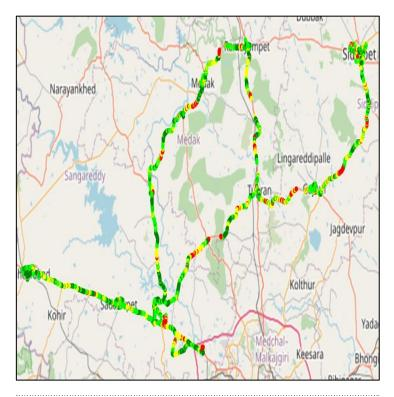


VoLTE		
Overall RSRP	# Samples	%
[Max, >=-80]	18785	31.28
[-80, >=-90]	12983	21.62
[-90, >=-110]	25763	42.90
[-110, >=-120]	1952	3.25
[-120, >=Min]	571	0.95
Total	60054	100

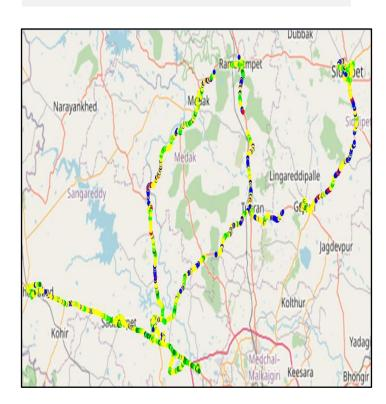
VIL

Technology	Coverage Rate %
2G	71.2
4G	91.3

2G



	2G		
Overall RxLevel	# Samples	% PDF	
[Max, >=-75]	134524	32.6	
[-75, >=-85)	159455	38.6	
[-85, >=-95)	88841	21.5	
[-95, >=Min)	30047	7.3	
Total	412867	100	



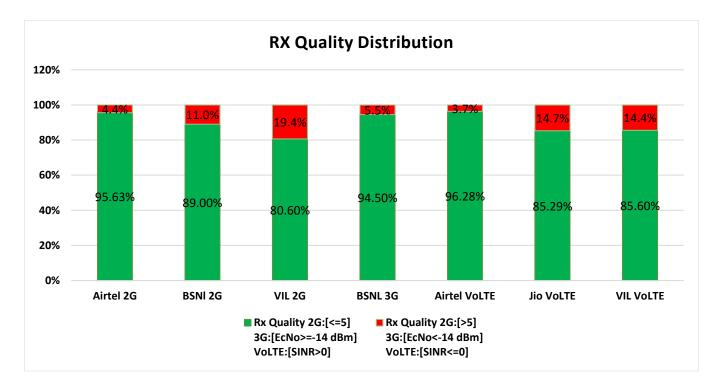
4G

4G		
Overall RSRP	# Samples	% PDF
[Max, >=-80]	101558	9.96
[-80, >=-90)	233114	22.87
[-90, >=-110)	595227	58.40
[-110, >=120)	85491	8.39
[-120, >=Min]	3918	0.38
Total	1019308	100

Coverage Details

For measuring voice quality, as per the QoS norms, RxQual <=5 for GSM TSPs, EcNo >= -14 dBm for 3G TSP sand SINR >0 in case of VoLTE is considered to be good, whereas quality beyond this benchmark is considered to be bad. The benchmark should usually be \ge 95%.

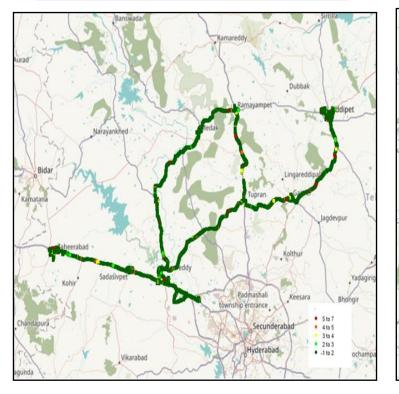
TSP	Rx Quality %
Airtel 2G	95.63
BSNL 2G	89.00
VIL 2G	80.60
BSNL 3G	94.50
Airtel VoLTE	96.28
Jio VoLTE	85.29
VIL VoLTE	85.60

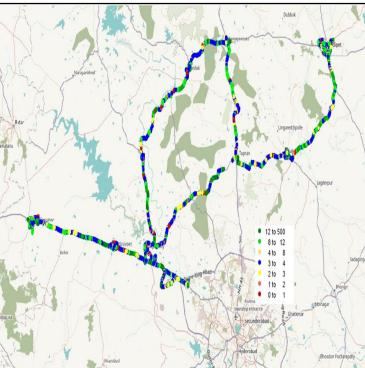


Airtel

Technology	Rx Quality %
2G	95.63
VoLTE	96.28

2G





VoLTE

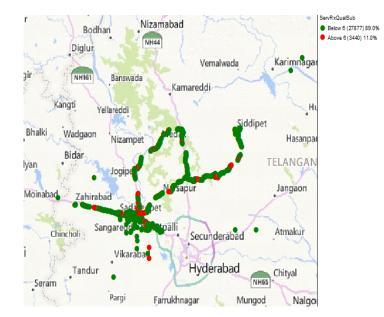
	Overall Rx Quality # Samples %		Overall SINR	# Samples	%
		%	(Min, <=-3)	200066	1.10
(Min, <=2)	4959894	88.75	(-3, <=0)	480066	2.63
(2, <=3)	132107	2.36	(0, <=5)	8751543	47.91
(3 , <=4)	134067	2.40	(5, <=10)	4711836	25.79
(4 , <=5)	118029	2.11	(10, <=15)	2276053	12.46
(5 , <=Max)	244425	4.37	(15, <=Max)	1847714	10.11
Total	5588522		Total	18267277	

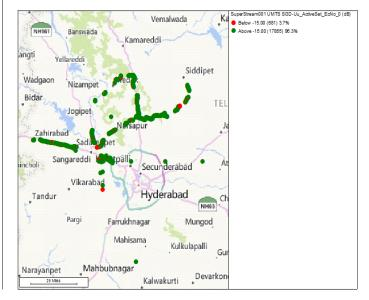
BSNL

Technology	Rx Quality %
2G	89.0
3G	94.5

2**G**







Overall Rx Quality	# Samples	% PDF
(Above 5)	3440	11.0%
4 to 5	1316	4.2%
Below 4	26561	84.8
Total	31,317	100%

Overall EcNo	# Samples	% PDF
(Above-10)	11339	64.8%
-10 TO -12	3681	21.6%
-12 TO -14	1515	8.1%
Below -14	968	5.5%
Total	17503	100%

JIO

Technology	Rx Quality %
VoLTE	85.29
Narayanikhed Narayanikhed SEbegrabad Kohir (Stasivper (Starada)	Dubbak Dubbak Ceredak Ungareddipale Topmship entrance Secunderabad

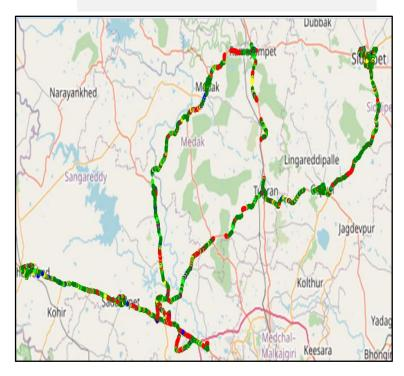
Overall SINR	# Samples	%
(Min, <=-3)	3344	5.57
(-3, <=0)	5495	9.15
(0, <=5)	14380	23.95
(5, <=10)	14106	23.49
(10, <=15)	10927	18.20
(15, <=Max)	11802	19.65
Total	60054	100

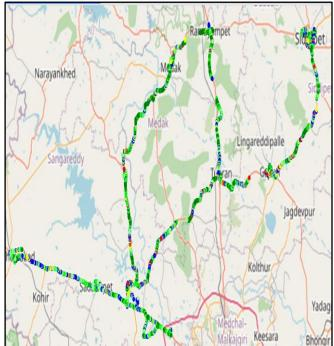
VIL

Technology	Rx Quality %
2G	80.60
3G	85.6

2**G**







Samples

31334

51329

119316

128815

108016

135782

574592

Overall Rx Quality	# Samples	% PDF	Overall SINR
(Min, <=2)	279988	71.71%	(Min, <= -3)
(2, <=3)	11025	2.82%	(-3, <=0)
(3 , <=4)	12245	3.14%	(0, <=5)
(4 , <=5)	11486	2.94%	(5, <=10)
(5 , <=Max)	75681	19.38%	(10, <=15)
(5, <=Iviax)	73081	19.30%	(15, <=Max)
Total	390425	100%	Total

% PDF

5.5%

8.9%

20.8%

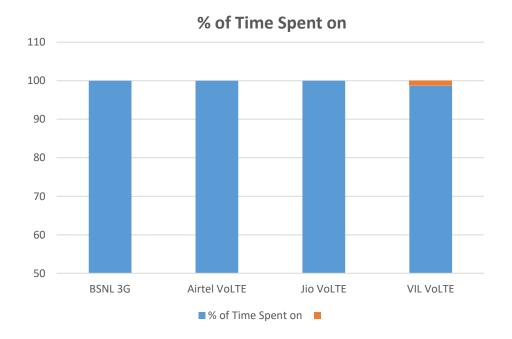
22.4%

18.8%

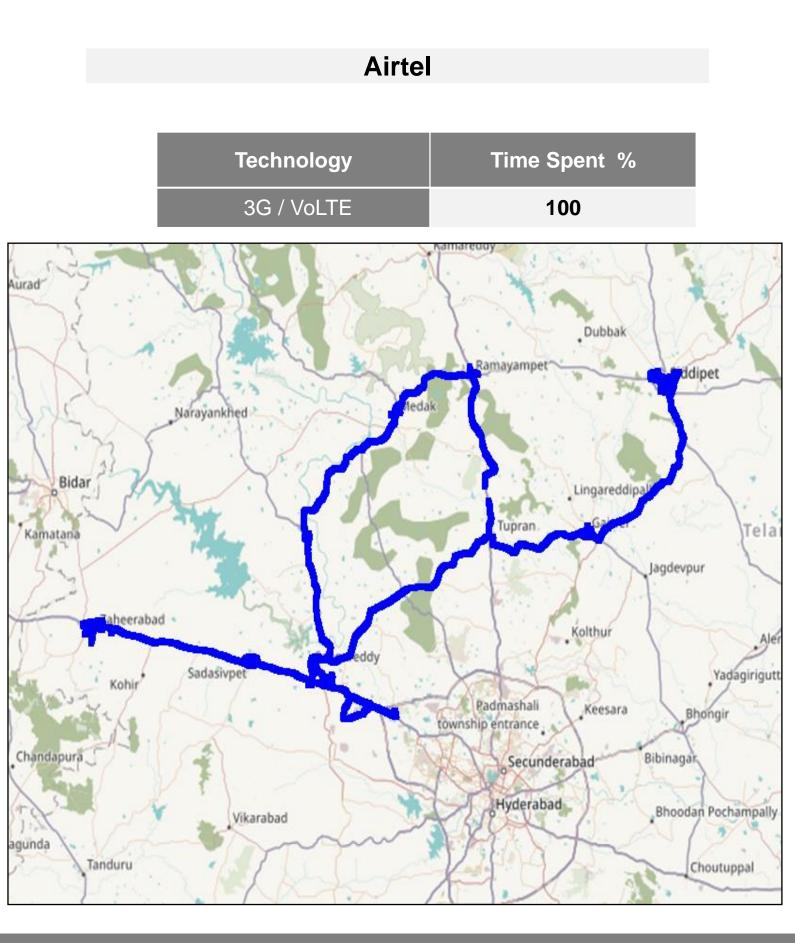
23.6%

100%

TSP	% of Time Spent on
BSNL 3G	100
Airtel VoLTE	100
Jio VoLTE	100
VIL VoLTE	98.7

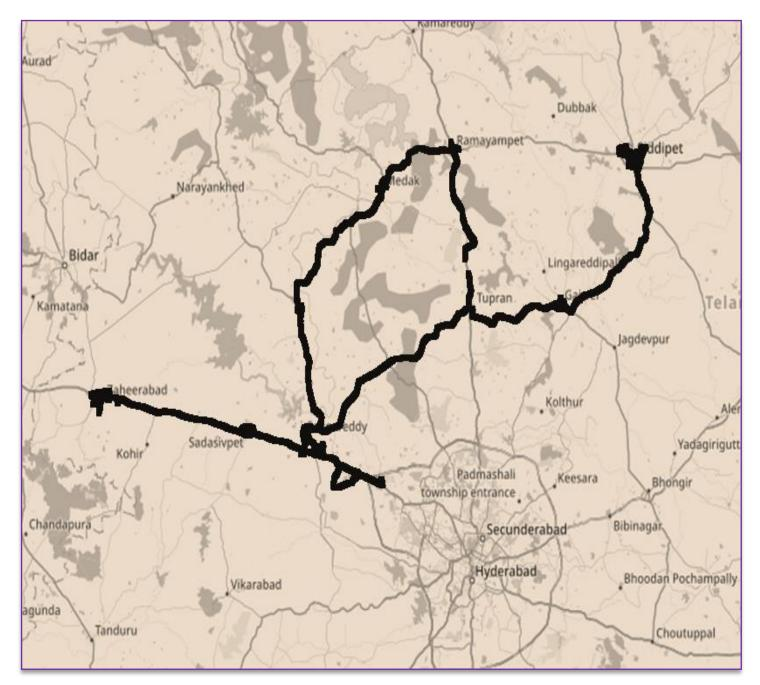


III. Technology Details



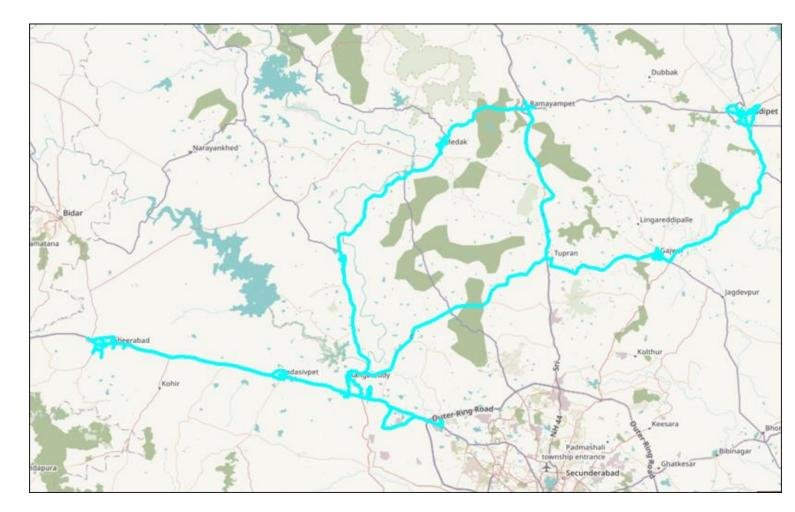
III. Technology Details

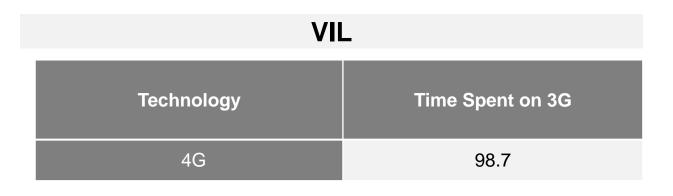




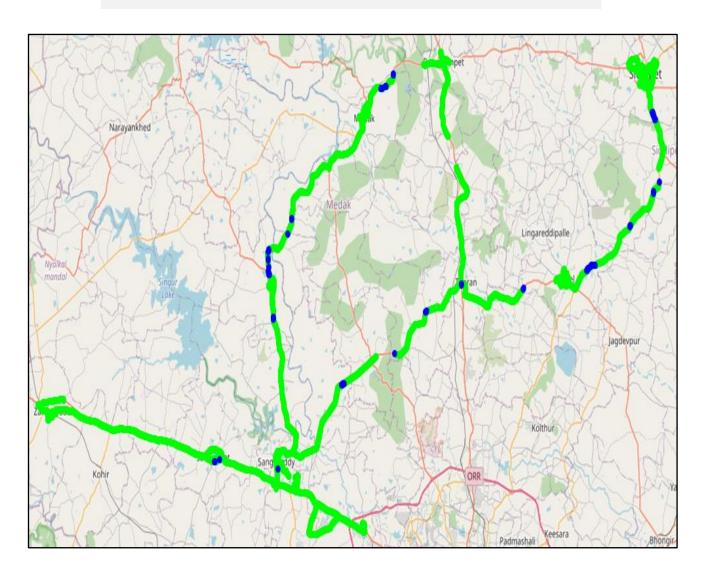
RJIO

Technology	Time Spent %
VoLTE	100





4G

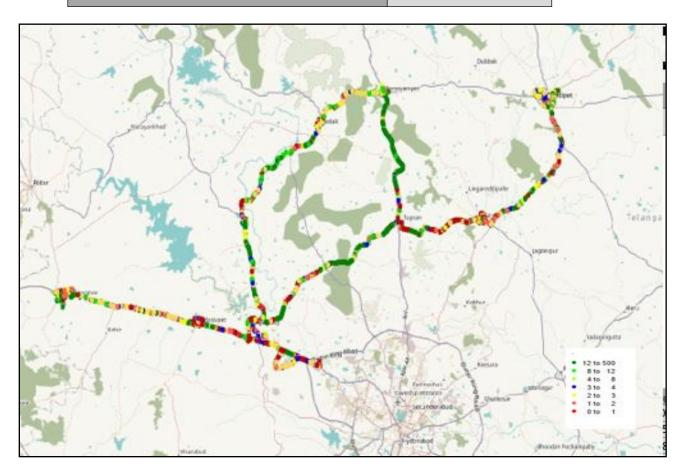


IV. Dynamic Data Test-4G DL Details

Airtel

Data Statistics - Dynamic Complete SSA 485 Kms

Data KPIs - Overall	4G
Download Throughput (Mbps)	39.18



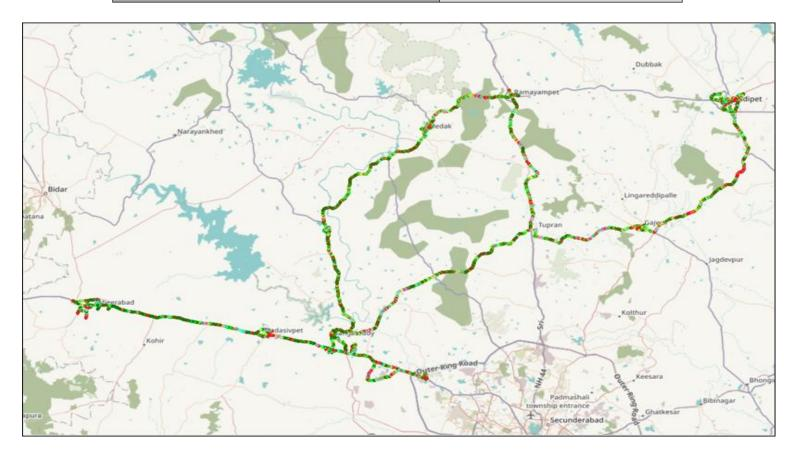
DL throughput	No of Sample	%
0 to 1 Mbps	2702539	18.8%
1 to 2 Mbps	1850191	12.9%
2 to 3 Mbps	1787314	12.4%
3 to 4 Mbps	1384382	9.6%
4 to 8 Mbps	3390069	23.6%
8 to 12 Mbps	1331688	9.3%
>12 Mbps	1926257	13.40%
Total	14372440	

IV. Dynamic Data Test-4G DL Details

RJIO

Data Statistics - Dynamic Complete SSA 485 Kms

Data KPIs - Overall	4G
Download Throughput (Mbps)	14.31



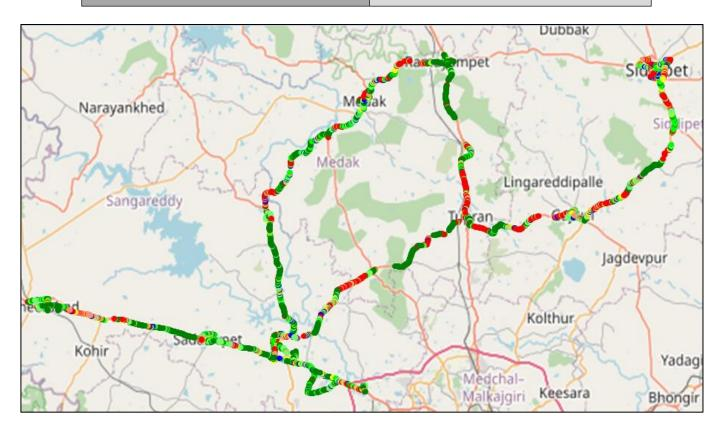
DL throughput	No. of Samples	%
0 to 1 Mbps	15676	22.65
1 to 2 Mbps	4762	6.88
2 to 3 Mbps	5034	7.27
3 to 4 Mbps	4899	7.08
4 to 8 Mbps	17589	25.43
8 to 12 Mbps	11573	16.72
>12 Mbps	9668	13.97
Total	69201	100

IV. Dynamic Data Test-4G DL Details

VIL

Data Statistics - Dynamic Complete SSA 485 Kms

Data KPIs - Overall	4G
Download Throughput (Mbps)	13.62



DL throughput	No of Sample	%
0 to 1 Mbps	4795	15.03%
1 to 2 Mbps	2273	7.12%
2 to 3 Mbps	1993	6.25%
3 to 4 Mbps	1963	6.15%
4 to 8 Mbps	6148	19.27%
8 to 12 Mbps	4671	14.64%
>12 Mbps	10060	31.53%
Total	31903	100%

Airtel

Technology - 4G	Zaheerabad Railway Station	Sangareddy Bus Stand	PatanChervu Bus Stand	Medak Church	Gajwel Bus Stand	Siddipet Collectorate
Download in Mbps	45.51	48.34	53.51	61.54	58.52	44.27
Upload in Mbps	16.97	8.70	17.01	16.99	56.12	09.59

BSNL

Technology - 3G/4G	Zaheerabad Railway Station	Sangareddy Bus Stand 4G	PatanChervu Bus Stand	Medak Church	Gajwel Bus Stand	Siddipet Collectorate
Download in Mbps	05.37	07.13	05.58	2.17	05.52	11.51
Upload in Mbps	02.31	0.40	02.01	02.23	01.69	02.08

JIO

Technology - 4G	Zaheerabad Railway Station	Sangareddy Bus Stand	PatanChervu Bus Stand	Medak Church	Gajwel Bus Stand	Siddipet Collectorate
Download in Mbps	85.05	96.92	85.32	93.22	92.94	93.84
Upload in Mbps	9.25	8.72	10.65	10.63	7.36	4.78

VIL

Technology - 4G	Zaheerabad Railway Station	Sangareddy Bus Stand	PatanChervu Bus Stand	Medak Church	Gajwel Bus Stand	Siddipet Collectorate
Download in Mbps	16.14	21.87	12.81	7.28	11.91	7.89
Upload in Mbps	6.97	14.13	10.63	6.61	7.32	5.79

NH/SH Routes covered in OADT by Airtel / BSNL / RJIL / VIL						
S.No	No of NH/SH routes NH routes		SH routes	Distance(Km)		
1	Sangareddy to Zaheerabad	NH 65,	NH 65,	56 kms		
2	Sangareddy to Pantancheruvu	NH 65	NH 65	25 kms		
3	Sangareddy to jogipet	NH 161	SH 58	38 kms		
4	Jogipet to medak	NH 161,NH 765D		40 kms		
5	Medak to Ramayanpet, chegunta	NH 7645d,NH 44	SH 15	45 kms		
6	Chegunta to Sangareddy	NH 161,NH 44	SH 17	98 kms		