

Operator Assisted Drive Test Report

Vellore SSA AUGUST 2023

(RO, HYDERABAD)

<u>Key Performance Indicators:</u> All TSPs have met the Drop Call Rate (DCR) benchmark of 2%. All TSPs have met the Call Setup Success Rate (CSSR) of 95%. All TSPs have met the Rx Quality of 95% except Airtel VoLTE & Jio VoLTE.

The Operator Assisted Drive Test has been carried out by Regional Office, Hyderabad with the help of Service Providers in Vellore, Ranipet, Tirupattur and Tiruvannamalai Districts from 9:00 AM to 8:00 PM during 22nd August to 25th August 2023. The drive test covered drive route of 450 KMs & 6 hotspots over a period of 4 days. Approximately 654 calls were made for each of the 8 networks: three 2G networks, two 3G networks and three LTE network covering four TSPs.





Overview

Regional Office, TRAI Hyderabad conducted Operator Assisted Drive Test from 22nd to 25th August 2023 covering various locations in Vellore, Ranipet, Tirupattur and Tiruvannamalai Districts. The performance of Airtel, BSNL, Vodafone Idea and Jio were monitored across various technologies (2G, 3G and 4G). The test results obtained from these drive tests were utilized to assess the network quality for Voice and Data services in terms of

Voice: Coverage, Quality, Handover Success Rate, Call Setup Success Rate, Drop Call Rate and Block Call Rate.

Data: Download and Upload Throughputs, Video Streaming Interruption delay, Web Browsing Delay and Latency.

Drive Test Details:

Voice Tests: Calls were made for 90 sec duration with wait time of 10 sec between calls in all technologies. The drive test covered a drive route of approximately 450 KMs over a period of 4 days from 22nd to 25th Aug 2023. Approximately 654 calls were made for each of the 8 networks: three 2G (Lock Mode) networks, two 3G (Dual mode) network and three VoLTE network covering 4 unique TSPs.

Data Tests:

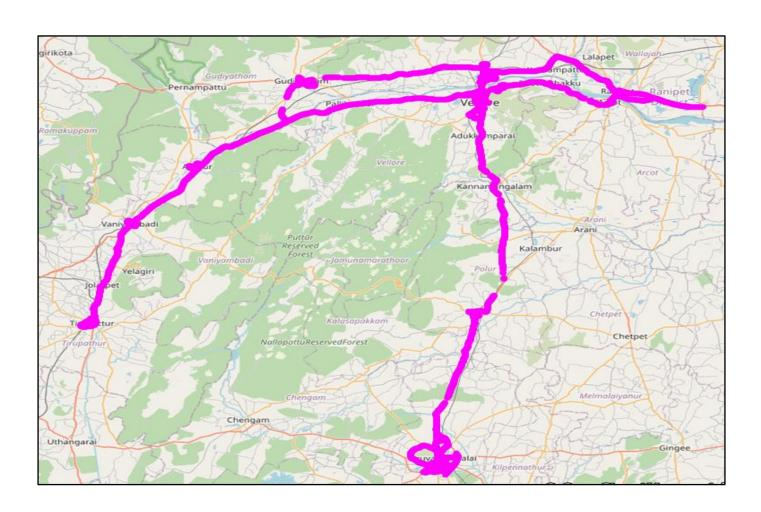
- 1. Dynamic data test was conducted for 450 kms over a period of 3 days for download throughput for 3G & 4G technologies.
- 2. Data Tests were performed at 6 static locations for 2G, 3G & 4G technologies.
- * For Voice and Data KPI's, 2G measurement is done with UE locked mode, 3G measurement is done with UE in Dual mode (2G & 3G) and 4G measurement is done with UE in Free Mode.
- * 3G KPI's which are calculated from UE in Dual Mode (2G & 3G) includes samples and events of 2G.
- * 4G KPI's which are calculated from the UE in Free Mode included samples and events of 2G & 3G.

Service	Specifications				
Download	2G (Locked) - 500KB, 3G (Dual) - 20 MB, 4G (Free) - 40 MB				
Upload	2G (Locked) - 100KB, 3G (Dual) - 5 MB, 4G (Free) - 10 MB				
Web Browsing	3 links of e/m commerce website www.amazon.in, www.flipkart.com and www.myntra.com.				
Latency	32 Bytes on www.google.com				

2 of 36 Page Overview Details

Overview

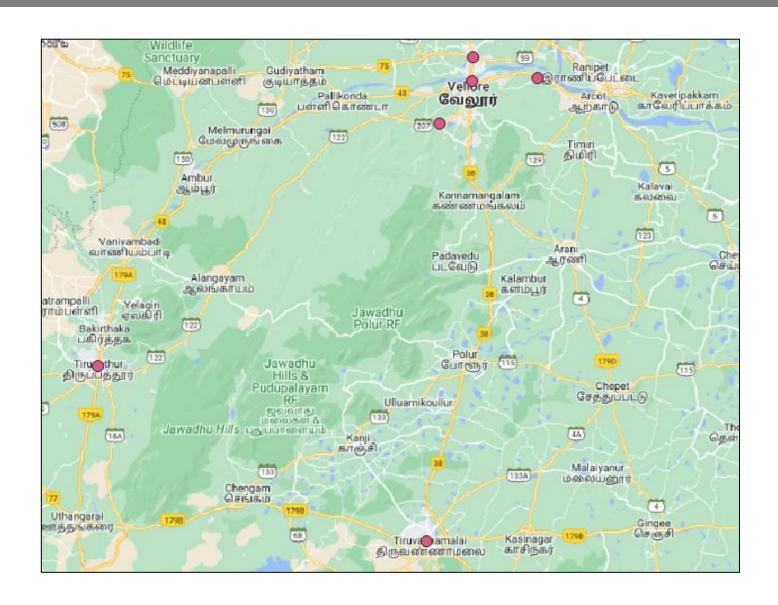
Voice & Dynamic Data Test Drive Route



Areas Covered – Vellore & Ranipet Town (Day 1)		Areas Covered-Tirupattur (Day 2)	Areas Covered-Tiruvannamalai (Day 3)	
Vellore Town	Sathuvacheri	Old Katpadi	Vellore Town	
Saidapet	Collector Office	Gudiyatham Road	Adukamparai	
CMC Hospital	Alamelumangapuram	Latteri	Kaniyampadi	
Salavanpet	Arapakkam	KV Kuppam	Kannmangalam	
Velapadi	Pootuthakku	Gudiyatham	Polur Town	
Otteri	Melvisharam	Mathanur	Kalasapakkam	
Kosapet	Arcot	Ambur Town	Tiruvannamalai Collectrate	
Allapuram	Ranipet	Vaniyambadi Town	Vengikal	
Ariyur	Muthukadai	Jolarpet	TVM Girivalam Road	
Pennathur	Narasingapuram	Tirupattur Town	New Bustsand	
VIT	BHEL Ranipet	Pallikondan	Maruthi Nagar	
Bagayam	Wallajah	Virinchipuram	Ramanashramam	
Konavattam	Kaveripakkam	Konavattam Highway	Kilnathur	

Overview Details Page 3 of 36

Static Data Test - Details



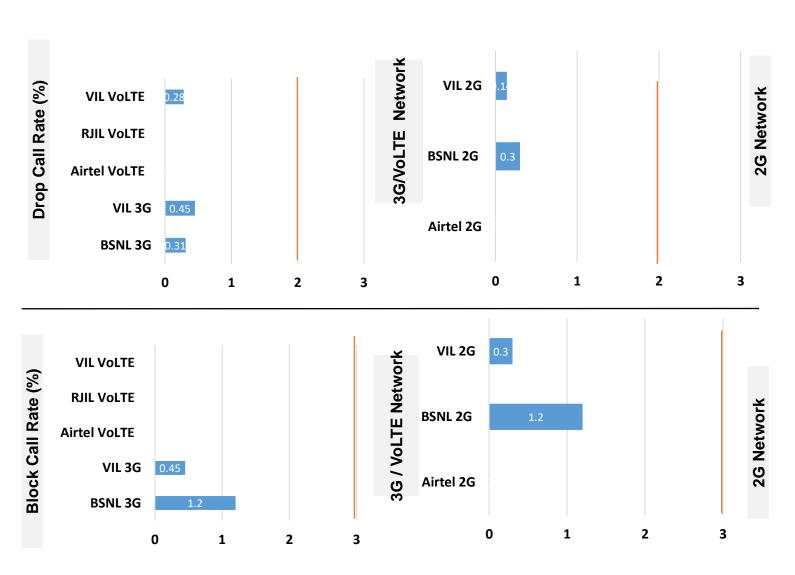
Data Service Test- Static Locations

Static Location
CMC Hospital-Ranipet
Thirupathur Collector Office
Thiruvannamalai Temple
Golden Temple- Vellore
Railway Station-Katpadi
New Bus Stand- Vellore

Voice Calls

Key Observations

QoS compliance of the TSPs in Trichy for Voice across technologies 2G/3G/VoLTE:



KPIs		2G		3G		3G Volte		
KFIS	Airtel	BSNL	VIL	BSNL	VIL	Airtel	RJIL	VIL
Drop Call Rate %	0	0.3	0.14	0.31	0.45	0	0	0.28
Block Call Rate %	0	1.2	0.30	1.2	0.45	0	0	0.00

- a) All TSPs have met the 2% QOS benchmark of Drop Call Rate (DCR%).
- b) Block Call Rate (CBR%) benchmark of 3% was achieved by all TSP's.

Voice Summary Page 5 of 36

Voice Calls

Key Observations

Coverage

a) Percentage of coverage samples for 2G ≥ -85 dBm.

TCDC		2G	
TSPS	Airtel	BSNL	VIL
Coverage %	91.13	93.38	96.27

b) Percentage of coverage samples for 3G ≥ -90 dBm & LTE ≥ -110 dBm

TCDo	3G/ VolTE	3G		VoLTE	
TSPs	BSNL	VIL	Airtel	JIO	VIL
Coverage %	91.95	84.4	99.80	98.83	98.9

c)) Percentage of time spent on 3G/VoLTE network

	3G/VoLTE			
TSPs	Airtel	BSNL	JIO	VIL
% of Time Spent on 3G/4G	100	86.64	100	99.02

Voice Summary Page 6 of 36

SSA Level Summary-Voice

Summary

Voice Call	2G			
	Airtel	BSNL	VIL	
Call Attempt	655	664	676	
Blocked Call Rate (%)	0.00	1.2	0.296	
CSSR% (Accessibility)	100	98.8	99.7	
Drop Call Rate (%)	0.00	0.30	0.148	
Mobility HOSR (%)	97.38	98.7	99.31	
Rx Quality (%)	95.18	99.51	99.33	

Voice Call	BSNL 3G	VIL 3G	VoLTE			
voice Cali	DOINE 30	VIL 3G	Airtel VoLTE	JIO VoLTE	VIL VoLTE	
Call Attempt	656	664	610	648	664	
Blocked Call Rate (%)	1.2	0.45	0.00	0	0	
CSSR% (Accessibility)	98.8	99.55	100	100	100	
Drop Call Rate (%)	0.31	0.45	0.00	0	0.30	
Mobility HOSR (%)	99.0	100	99.68	99.26	99.7	
Rx Quality (%)	98.97	96.1	86.40	92.92	97.47	

Summary Page 7 of 36

Key Observations

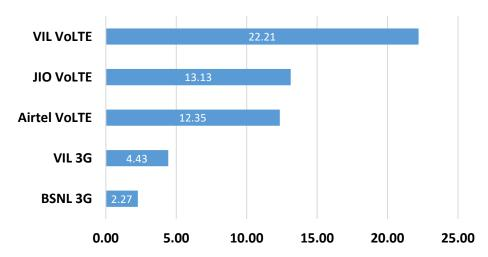
Data Services Dynamic

Dynamic Data was tested for 450Kms. Download Throughput was tested.

Data Download Performance (Mbps) - Dynamic

4G/3G Network:





3G / VOLTE						
Data Services Dynamic	BSNL 3G	VIL 3G	Airtel VoLTE	JIO VoLTE	VIL VoLTE	
Download Throughput (Mbps)	2.27	4.43	12.35	13.13	22.21	

Data Summary Page 8 of 36

Data Services Static

Key Observations(Average of 6 Hotspots

100

50

150

200

Data was tested at 6 locations .Following services were tested: Data Download/Upload, Latency (www.google.com), and Web browsing delay (Flipkart, Amazon, Myntra)

Data Download and Upload Performance (Mbps)

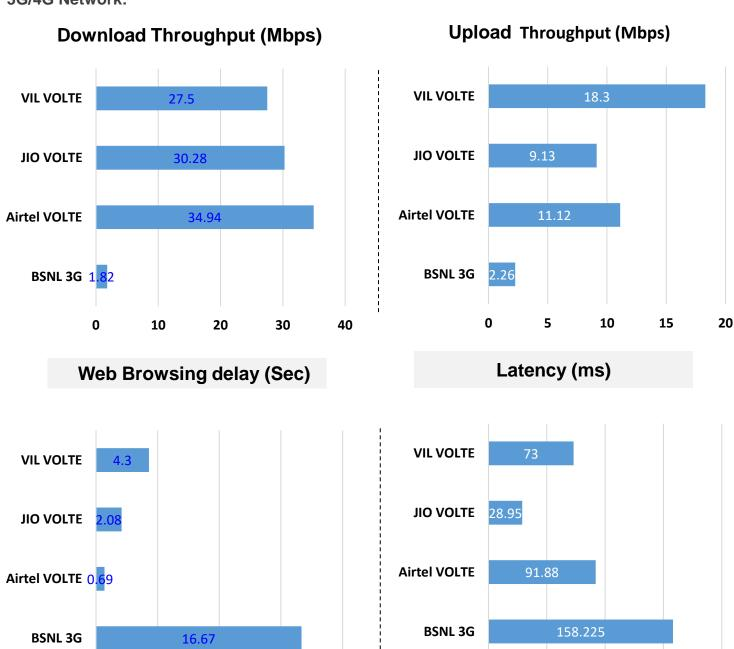
3G/4G Network:

0

5

10

15



Data Summary Page 9 of 36

20

Summary

SSA Level Summary-(Average of 6 hotspots)-Data Services

	2G			
Data Services Static	Airtel	BSNL	VIL	
Download Throughput (kbps)	80.29	126.74	144.6	
Upload Throughput (kbps)	70.02	155.885	80.0	
Web Browsing Delay (sec)	13.88	26.92	20.1	
Latency (msec)	305.94	309.47	287	

Data Services Static	3G		LTE	
	BSNL	Airtel	JIO	VIL
Download Throughput (Mbps)	1.82	34.94	30.28	27.5
Upload Throughput (Mbps)	2.26	11.12	9.13	18.3
Web Browsing Delay (sec)	16.67	0.69	2.08	4.3
Latency (msec)	158.225	91.88	28.95	73

Summary Page 10 of 36

SSA Level Summary

Data Services Static		OO/ LOVOI C	Jannia y
CMCH Ranipet		2 G	
	Airtel	BSNL	VIL
Download Throughput (kbps)	41	118.6	191.0
Upload Throughput (kbps)	42.33	163.28	106.5
Web Browsing Delay (sec)	12.882	28.40	8.1
Latency (msec)	303.33	362.33	367
0.11		2G	
Collectrate Tirupattur	Airtel	BSNL	VIL
Download Throughput (kbps)	79.5	122.06	101.4
Upload Throughput (kbps)	85.43	148.77	76.7
Web Browsing Delay (sec)	25.07	28.72	6.1
Latency (msec)	254.66	257.33	311
Tiruvannamalai Temple	Airtel	2G BSNL	VIL
Download Throughput (kbps)	76.76	126.1	164.5
Upload Throughput (kbps)	151.96	171.58	103.1
Web Browsing Delay (sec)	21.076	27.11	6.4
Latency (msec)	260	406.33	275
Golden Temple Vellore		2G	\ m
Download Throughput (kbps)	Airtel 41.2	BSNL	VIL 123.6
Upload Throughput (kbps)	34.36	198.29	50.2
		204.26	
Web Browsing Delay (sec)	12.241	25.59	6.9
Latency (msec)	340	260	232
Railway Station Katpadi	Airtel	2G BSNL	VIL
Download Throughput (kbps)	76.2	79.2	182.1
Upload Throughput (kbps)	73.56	79.2	53.7
Web Browsing Delay (sec)	6.57	27.49	24.5
Latency (msec)	298.66	203.5	283
		2G	
New Busstand Vellore	Airtel	BSNL	VIL
Download Throughput (kbps)	167.06	116.19	105.1
Upload Throughput (kbps)	32.46	168.22	89.7
Web Browsing Delay (sec)	5.417	24.19	68.4
Latency (msec)	369	357.33	243

Summary Page 11 of 36

Data Services static

SSA Level Summary(contd.)

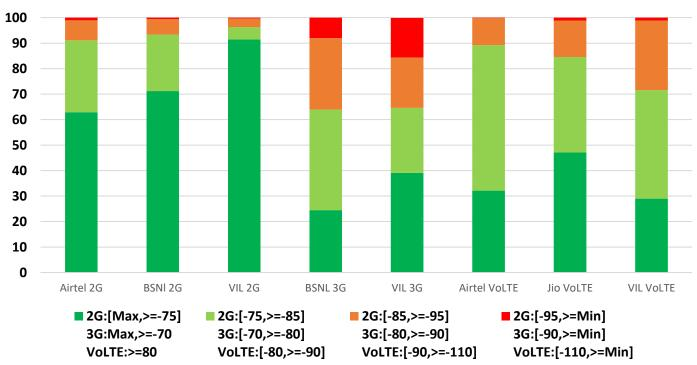
CMCH Ranipet	BSNL		LTE	
	3G	Airtel	JIO	VIL
Download Throughput (Mbps)	1.54	25.67	27.46	7.0
Upload Throughput (Mbps)	1.96	8.69	16.71	16.3
Web Browsing Delay (sec)	14.17	0.644	2.03	0.7
Latency (msec)	351	98.66	32.67	80
· · · · · · · · · · · · · · · · · · ·	331			
Collectrate Tirupattur	BSNL		LTE	
	3G	Airtel	JIO	VIL
Download Throughput (Mbps)	1.54	28.92	26.25	61.2
Upload Throughput (Mbps)	2.41	8.60	7.80	21.5
Web Browsing Delay (sec)	15.13	0.839	2.09	5.1
Latency (msec)	141.67	89	30.61	93
Tiruvannamalai Temple	BSNL		LTE	
	3G	Airtel	JIO	VIL
Download Throughput (Mbps)	0.98	20.29	46.98	25.9
Upload Throughput (Mbps)	1.25	12.59	8.68	18.7
Web Browsing Delay (sec)	17.43	0.712	2.05	4.9
Latency (msec)	149.67	90	26.17	51
Golden Temple Vellore	BSNL		LTE	
Golden Temple Vellore	BSNL 3G	Airtel	LTE	VIL
Golden Temple Vellore Download Throughput (Mbps)		Airtel 57.80		VIL 35.8
·	3G		JIO	
Download Throughput (Mbps)	3G 3.6	57.80	JIO 23.43	35.8
Download Throughput (Mbps) Upload Throughput (Mbps)	3G 3.6 4.08	57.80 17.18	JIO 23.43 7.97	35.8 8.5
Download Throughput (Mbps) Upload Throughput (Mbps) Web Browsing Delay (sec)	3G 3.6 4.08 8.60	57.80 17.18 0.657	JIO 23.43 7.97 2.12	35.8 8.5 47
Download Throughput (Mbps) Upload Throughput (Mbps) Web Browsing Delay (sec) Latency (msec)	3G 3.6 4.08 8.60 114.67	57.80 17.18 0.657	JIO 23.43 7.97 2.12 30.39	35.8 8.5 47
Download Throughput (Mbps) Upload Throughput (Mbps) Web Browsing Delay (sec) Latency (msec)	3G 3.6 4.08 8.60 114.67 BSNL	57.80 17.18 0.657 90.66	JIO 23.43 7.97 2.12 30.39	35.8 8.5 47 74
Download Throughput (Mbps) Upload Throughput (Mbps) Web Browsing Delay (sec) Latency (msec) Railway Station Katpadi	3G 3.6 4.08 8.60 114.67 BSNL	57.80 17.18 0.657 90.66	JIO 23.43 7.97 2.12 30.39 LTE	35.8 8.5 47 74
Download Throughput (Mbps) Upload Throughput (Mbps) Web Browsing Delay (sec) Latency (msec) Railway Station Katpadi Download Throughput (Mbps)	3G 3.6 4.08 8.60 114.67 BSNL 3G 1.95	57.80 17.18 0.657 90.66 Airtel 57.32.	JIO 23.43 7.97 2.12 30.39 LTE JIO 38.44	35.8 8.5 47 74 VIL 19.3
Download Throughput (Mbps) Upload Throughput (Mbps) Web Browsing Delay (sec) Latency (msec) Railway Station Katpadi Download Throughput (Mbps) Upload Throughput (Mbps)	3G 3.6 4.08 8.60 114.67 BSNL 3G 1.95 2.38	57.80 17.18 0.657 90.66 Airtel 57.32. 18.00	JIO 23.43 7.97 2.12 30.39 LTE JIO 38.44 6.28	35.8 8.5 47 74 VIL 19.3 30.9
Download Throughput (Mbps) Upload Throughput (Mbps) Web Browsing Delay (sec) Latency (msec) Railway Station Katpadi Download Throughput (Mbps) Upload Throughput (Mbps) Web Browsing Delay (sec)	3G 3.6 4.08 8.60 114.67 BSNL 3G 1.95 2.38 17.80 89.67 BSNL	57.80 17.18 0.657 90.66 Airtel 57.32. 18.00 0.676 91.66	JIO 23.43 7.97 2.12 30.39 LTE JIO 38.44 6.28 2.05 25.89 LTE	35.8 8.5 47 74 VIL 19.3 30.9 5.2 73
Download Throughput (Mbps) Upload Throughput (Mbps) Web Browsing Delay (sec) Latency (msec) Railway Station Katpadi Download Throughput (Mbps) Upload Throughput (Mbps) Web Browsing Delay (sec) Latency (msec) New Busstand Vellore	3G 3.6 4.08 8.60 114.67 BSNL 3G 1.95 2.38 17.80 89.67	57.80 17.18 0.657 90.66 Airtel 57.32. 18.00 0.676 91.66	JIO 23.43 7.97 2.12 30.39 LTE JIO 38.44 6.28 2.05 25.89 LTE JIO	35.8 8.5 47 74 VIL 19.3 30.9 5.2 73
Download Throughput (Mbps) Upload Throughput (Mbps) Web Browsing Delay (sec) Latency (msec) Railway Station Katpadi Download Throughput (Mbps) Upload Throughput (Mbps) Web Browsing Delay (sec) Latency (msec) New Busstand Vellore Download Throughput (Mbps)	3G 3.6 4.08 8.60 114.67 BSNL 3G 1.95 2.38 17.80 89.67 BSNL	57.80 17.18 0.657 90.66 Airtel 57.32. 18.00 0.676 91.66	JIO 23.43 7.97 2.12 30.39 LTE JIO 38.44 6.28 2.05 25.89 LTE	35.8 8.5 47 74 VIL 19.3 30.9 5.2 73
Download Throughput (Mbps) Upload Throughput (Mbps) Web Browsing Delay (sec) Latency (msec) Railway Station Katpadi Download Throughput (Mbps) Upload Throughput (Mbps) Web Browsing Delay (sec) Latency (msec) New Busstand Vellore	3G 3.6 4.08 8.60 114.67 BSNL 3G 1.95 2.38 17.80 89.67 BSNL 3G	57.80 17.18 0.657 90.66 Airtel 57.32. 18.00 0.676 91.66	JIO 23.43 7.97 2.12 30.39 LTE JIO 38.44 6.28 2.05 25.89 LTE JIO	35.8 8.5 47 74 VIL 19.3 30.9 5.2 73
Download Throughput (Mbps) Upload Throughput (Mbps) Web Browsing Delay (sec) Latency (msec) Railway Station Katpadi Download Throughput (Mbps) Upload Throughput (Mbps) Web Browsing Delay (sec) Latency (msec) New Busstand Vellore Download Throughput (Mbps)	3G 3.6 4.08 8.60 114.67 BSNL 3G 1.95 2.38 17.80 89.67 BSNL 3G 1.3	57.80 17.18 0.657 90.66 Airtel 57.32. 18.00 0.676 91.66	JIO 23.43 7.97 2.12 30.39 LTE JIO 38.44 6.28 2.05 25.89 LTE JIO 19.07	35.8 8.5 47 74 VIL 19.3 30.9 5.2 73

Summary Page 12 of 36

RF Coverage relates to the geographical footprint within the system that has sufficient RF signal strength to provide for a call session. The Coverage rate is calculated on the basis of % of samples in which the Rx level \geq -85 dBm, RSCP is \geq -90 dBm & RSRP \geq -110dBm. The details are as follows.

TSP	Coverage Rate %
Airtel 2G	91.13
BSNL 2G	93.38
VIL 2G	96.27
VIL 3G	84.4
BSNL 3G	91.95
Airtel VoLTE	99.80
Jio VoLTE	98.83
VIL VoLTE	98.9

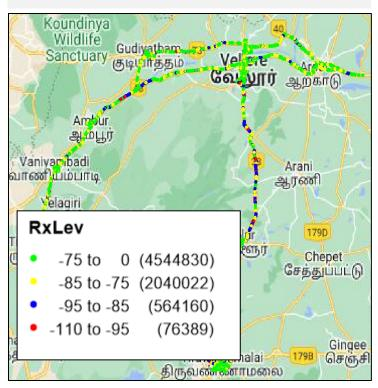


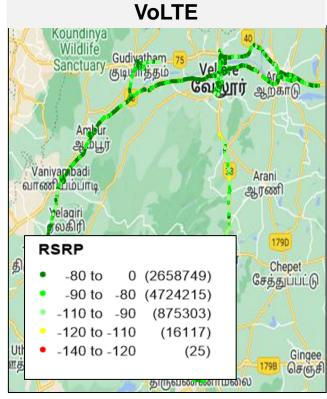


Coverage Details Page 13 of 36

AIRTEL Technology Coverage Rate % 2G 91.13 4G 99.80







Overall Rx Level	# Samples	% PDF
[Max, >=-75]	4544830	62.90
[-75, >=-85)	2040022	28.23
[-85, >=-95)	564160	7.81
[-95, >=Min)	76389	1.06
Total	7225401	100

Overall RSRP	# Samples	% PDF
[Max, >=-80]	2658749	32.13
[-80, >=-90)	4724215	57.09
[-90, >=-110)	875303	10.58
[-110, >=Min)	16142	0.2
Total	8274409	100

Coverage Details Page 14 of 16

BSNL

Technology	Coverage Rate %
2G	93.38
3G	91.95





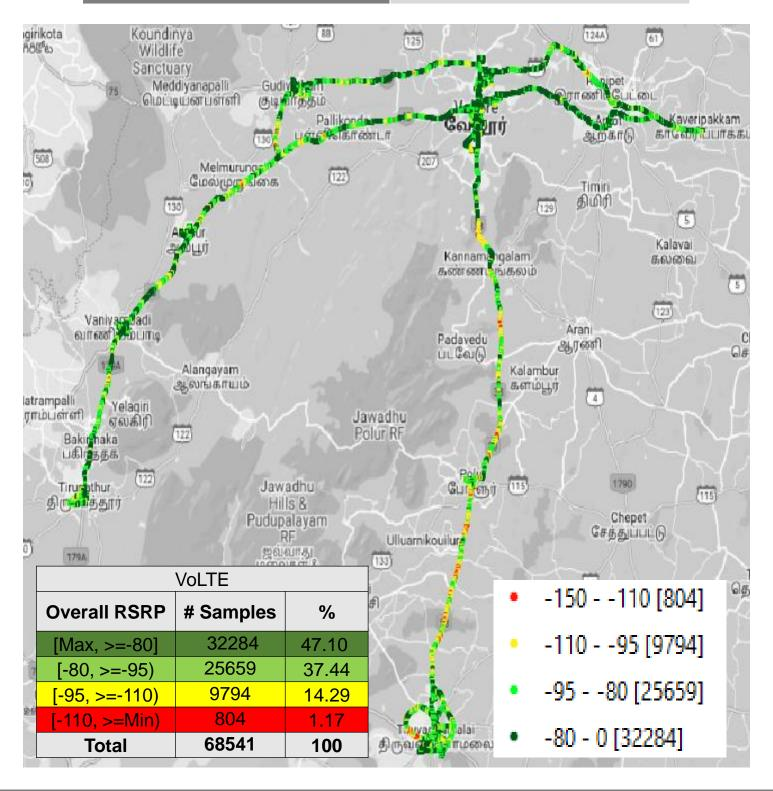
2	2 G		
Overall RxLevel	# Samples	% PDF	
[Max, >=-75]	50193	71.19	
[-75, >=-85)	15649	22.19	
[-85, >=-95)	4298	6.1	
[-95, >=Min)	369	0.52	
Total	70509	100	

3G		
Overall RSCP	# Samples	% PDF
[Max, >=-70]	15046	24.46
[-70, >=-80)	24272	39.46
[-80, >=-90)	17239	28.03
[-90, >=Min)	4952	8.05
Total	61509	100

Coverage Details Page 15 of 36

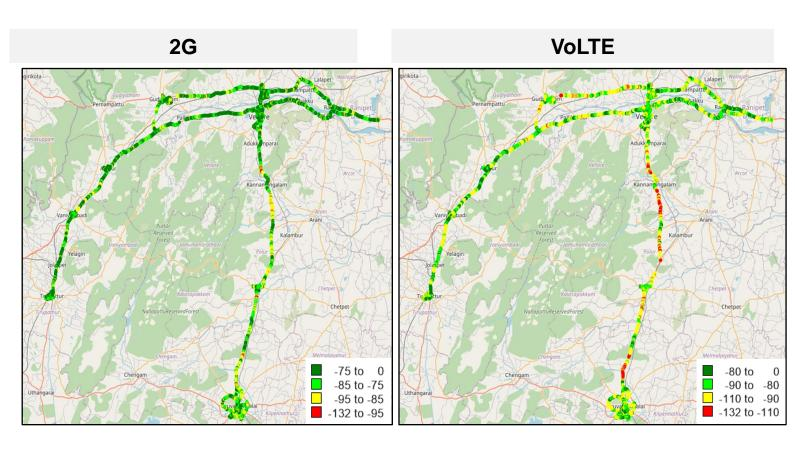
JIO

Technology	Coverage Rate %
VoLTE	98.83



VIL

TSP	Coverage Rate %
VIL 2G	96.27
VIL VoLTE	98.9



Overall Rx Level	# Samples	% PDF
[Max, >=-75]	20971548	91.5
[-75, >=-85)	1094956	4.8
[-85, >=-95)	784740	3.4
[-95, >=Min)	71308	0.3
Total	22922552	100

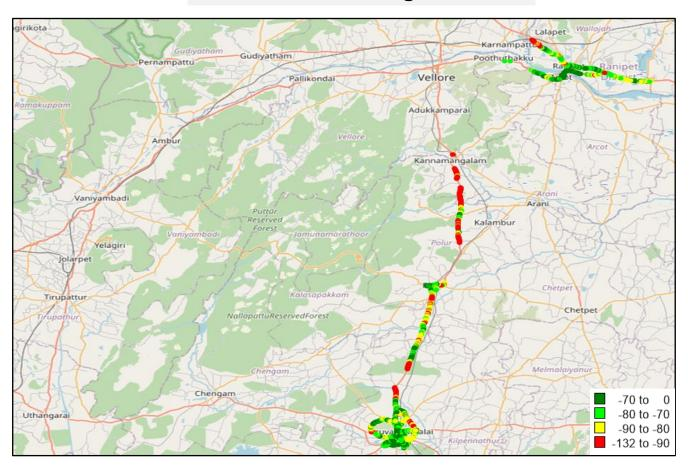
Overall RSRP	# Samples	% PDF
[Max, >=-80]	6669958	29
[-80, >=-90)	9762158	42.6
[-90, >=-110)	6249327	27.3
[-110, >=Min)	241109	1.1
Total	22922552	100

Coverage Details Page 17 of 36

VIL

TSP	Coverage Rate %
VIL 3G	84.4

3G Coverage



Overall RSCP	# Samples	% PDF
[Max, >=-70]	360944	39.1
[-70, >=-80)	242129	25.5
[-80, >=-90)	188187	19.8
[-90, >=Min)	147077	15.5
Total	948336	100.0

Coverage Details Page 18 of 36

For measuring voice quality, as per the QoS norms, Rx Qual <=5 for GSM TSPs, EcNo >= -14 dBm for 3G TSPs and SINR >0 in case of VoLTE is considered to be good, whereas quality beyond this benchmark is considered to be bad. The benchmark should usually be ≥ 95%.

TSP	Rx Quality %
Airtel 2G	95.18
BSNI 2G	99.02
VIL 2G	99.2
VIL 3G	99.9
BSNL 3G	98.98
Airtel VoLTE	86.40
Jio VoLTE	92.92
VIL VoLTE	97.4



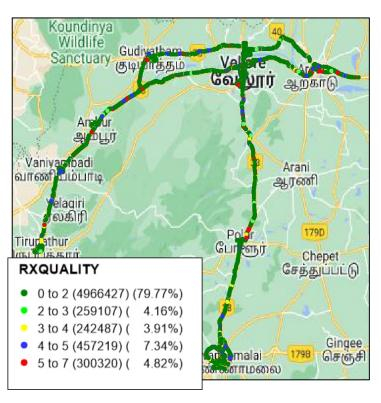
Quality Details Page 19 of 36

AIRTEL

Technology	Rx Quality %
2G	95.18
4G	86.40

2G

VoLTE



Koundinya Wildlife Sanctuary குடியித்தம் Anglur	Velere ஆகாடு
ஆம்பூர் Vaniyap badi வாணியம்பாடி Yelaqiri ஏல்கிரி	Arani ஆரணி Polar 1790
SINR 15 to 30 (539198) 10 to 15 (951364) 5 to 10 (1420983) 0 to 5 (4295120) -3 to 0 (631420) -30 to -3 (502791)	remij Chepet சேத்துப்பட்டு Gingee malai 1798 செஞ்சி

Overall Rx Quality	# Samples	% PDF
(Min, <=2)	4966427	79.77
(2, <=3)	259107	4.16
(3 , <=4)	242487	3.91
(4 , <=5)	457219	7.34
(5 , <=Max)	300320	4.82
Total	6225560	100

Overall SINR	# Samples	% PDF
(Min, <= -3)	502791	6.03
(-3, <=0)	631420	7.57
(0, <=5)	4295120	51.49
(5, <=10)	1420983	17.04
(10, <=15)	951364	11.41
(15, <=Max)	539198	6.46
Total	8340876	100

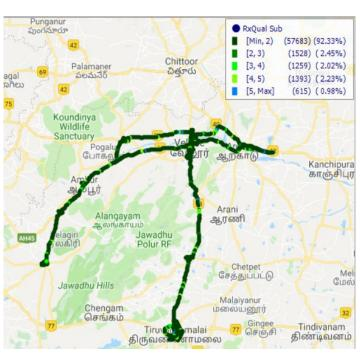
Quality Details Page 20 of 36

BSNL

Technology	Rx Quality %
2G	99.02
3G	98.98

2G

3G



Pun	ganur		1			
bagal 69 anneu	Az Palamaner పలమనేర్	Chittor చిత్తూర	[M] [-1] [-1]	in, -20) (0, -15) (5, -10) (0, -5) (1, -5)	Ec/Io (dB) (51) (0.08%) (581) (0.94%) (15862) (25.78%) (44134) (71.73%) (901) (1.46%)	Firuval நவள்
	Koundinya Wildlife Sanctuary Pogalu Gurragi	Vel vel	ு யர் ஆற்காடு			Sriperu நீபெரு
AH45	அப்பூர் Alangay ஆலங்க elagiri லகிரி		Arani ஆரணி			durantal
\\\\\\\\\\\\\\\\\\\\\\\\\\\\\\\\\\\\\\	Jawadhu Hills Chengam செங்கம்	ALA"	Chetpet சேத்துப்பட்(Malaiyanur மலையனூர் Ginge rமலை	e	Melmai மேல்மர 32 Tindivanam எண்டிவனம்	uvathu

Overall Rx Quality	# Samples	% PDF
(Min, <=2)	57683	92.33
(2, <=3)	1528	2.45
(3 , <=4)	1259	2.02
(4 , <=5)	1393	2.23
(5 , <=Max)	615	0.98
Total	62478	100.00

Overall EC/I0	# Samples	% PDF
[Min, -20)	51	0.08
[-20, -15)	581	0.94
[-15, -10)	15862	25.78
[-10, -5)	44134	71.73
[-5, Max]	901	1.46
Total	61529	100

Quality Details Page 21 of 36

10 - 15 [15606]

15 - 30 [16250]

JIO **Technology Rx Quality VoLTE** 92.92 irikota Koundinya (124A) 61 125 Been Wildlife Sanctuary Meddiyanapalli மெட்டியன்பள்ளி Pallikondown Kaveripak BITGOUT HILL 207 Melmurung மேல்முளுங்கை Timiri திமிரி Kalayai Kannamangalam கலைவை கண்ணடிங்கலம் 123 Vaniyagadi வாணிகம்பாடி Arani Padavedu ஆரணி படவேடு Alangayam Kalambur ஆலங்காயம் களம்பூர trampalli Yelagiri ாம்பள்ளி Jawadhu ஏலகிரி Polur RF 122 Bakinhaka பகிருத்தக (122) Tirumthur திரு**ச்**பத்தூர் Jawadhu 115 Hills & Chepet Pudupalayam சேத்துப்பட்டு RE Ulluarnikouilur ஜவவாது 133 **VoLTE** -20 - 0 [4854] **Overall SINR** # Samples % 0 - 5 [12832] 16250 (15, <= Max)23.71 15606 (10, <=15)22.77 5 - 10 [18999]

Coverage Details Page 22 of 36

37 ாமலை

27.72

18.72

7.08

100

(5, <=10)

(0, <=5)

(Min, <=0)

Total

18999

12832

4854

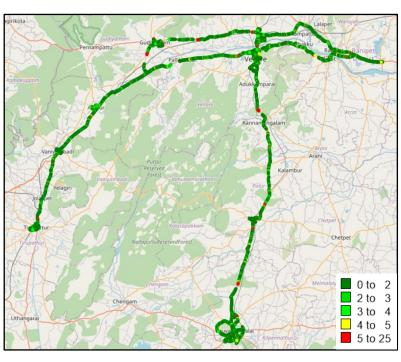
68541

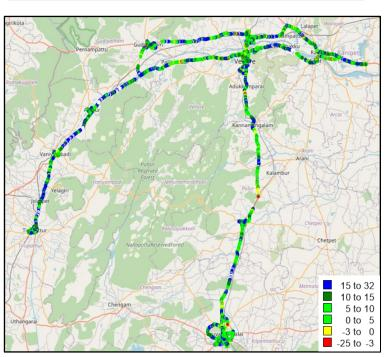
VIL

Technology	Rx Quality %
2G	99.2
VoLTE	97.4

2G

VoLTE





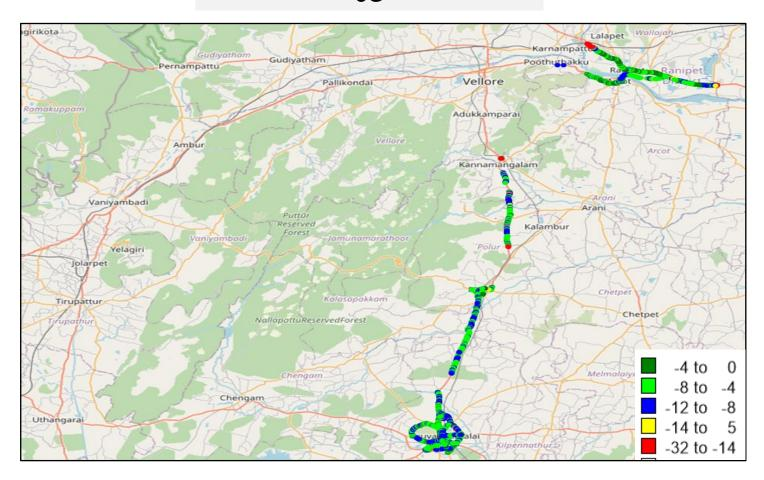
Overall Rx Quality	# Samples	% PDF
(Min, <=2)	22541170	98.3
(2, <=3)	64025	0.3
(3 , <=4)	67335	0.3
(4 , <=5)	69791	0.3
(5 , <=Max)	180231	0.8
Total	22922552	100

Overall SINR	# Samples	% PDF
(Min, <= -3)	416053	1.0
(-3, <=0)	670181	1.6
(0, <=5)	30574042	71.3
(5, <=10)	2973903	6.9
(10, <=15)	5423584	12.6
(15, <=Max)	2844789	6.6
Total	42902552	100

VIL

TSP	Quality %
VIL 3G	99.9

3G

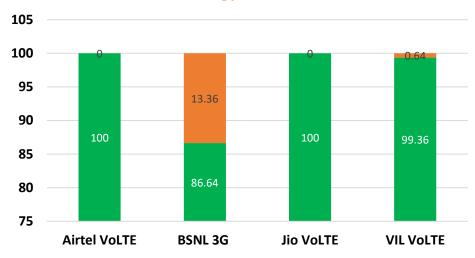


Overall Rx Quality	# Samples	% PDF
(Max, <=-4)	7135270	89.4
(-4, <=-8)	408913	5.1
(-8 , <=-12)	364784	4.7
(-12 , <=-14)	51071	0.6
(-14 , <=Min)	11520	0.1

Coverage Details Page 24 of 36

TSP	% of Time Spent on 3G/VoLTE
Airtel VoLTE	100
BSNL 3G	86.64
Jio VoLTE	100
VIL VoLTE	99.36

Technology Distribution

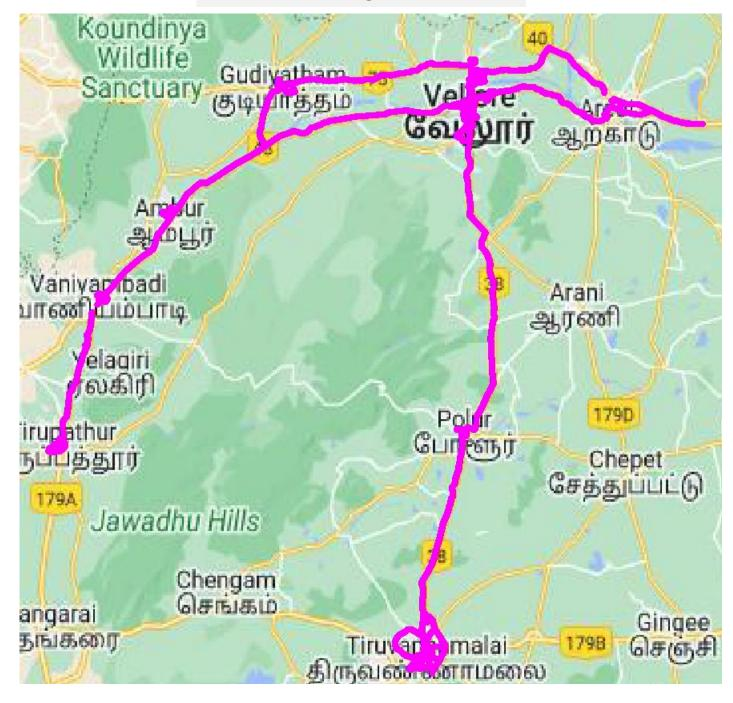


Technology Details Page 25 of 36

AIRTEL

Technology	%Time Spent on 4G
4G	100

4G

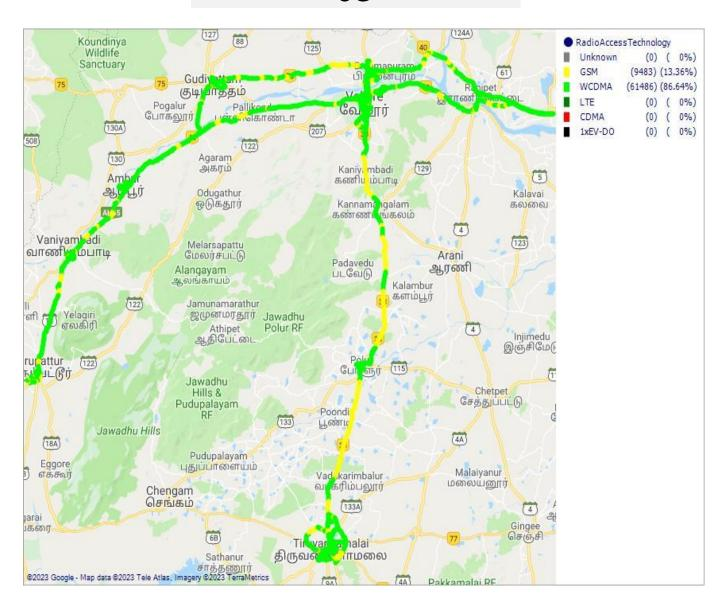


Technology Details Page 26 of 36

BSNL

Technology	%Time Spent on 3G
3G	86.64

3G

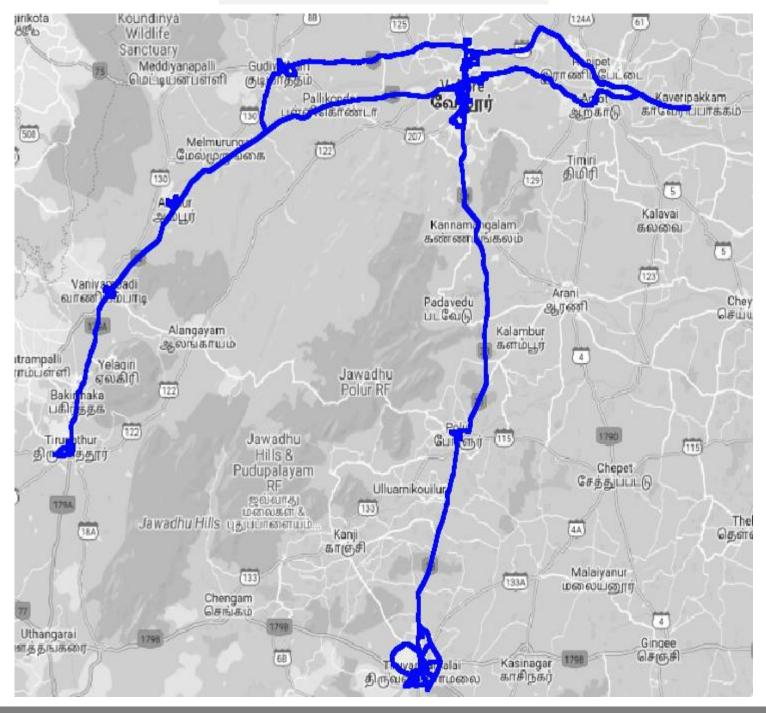


Technology Details Page 27 of 36

JIO

Technology	%Time Spent on 4G
4G	100

4G

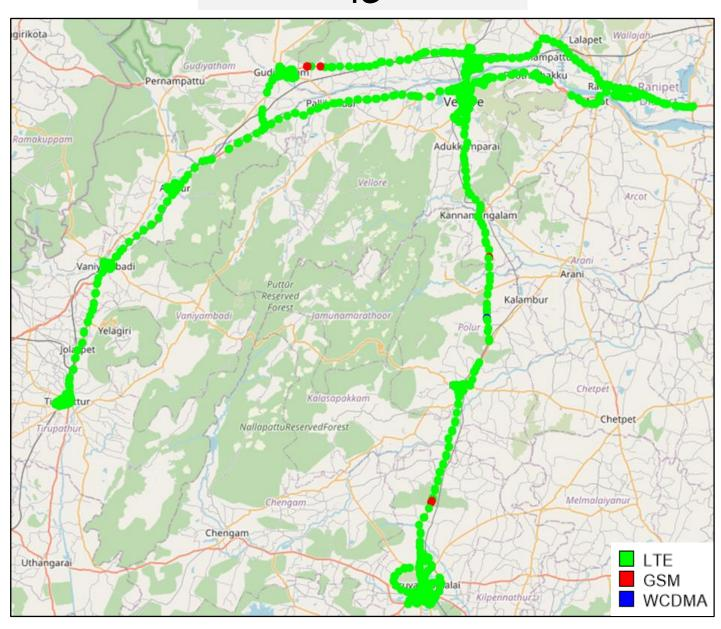


Technology Details Page 28 of 36

VIL

Technology	%Time Spent on 4G
4G	99.36

4G



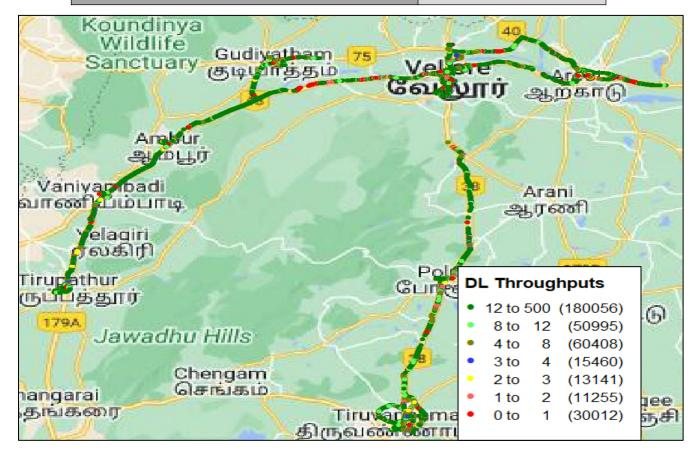
Technology Details Page 29 of 36

IV. Dynamic Data Test-4G DL Details

AIRTEL

Data Statistics - Dynamic Complete SSA - 450 Kms

Data KPIs - Overall	4G
Download Throughput (Mbps)	12.35 Mbps



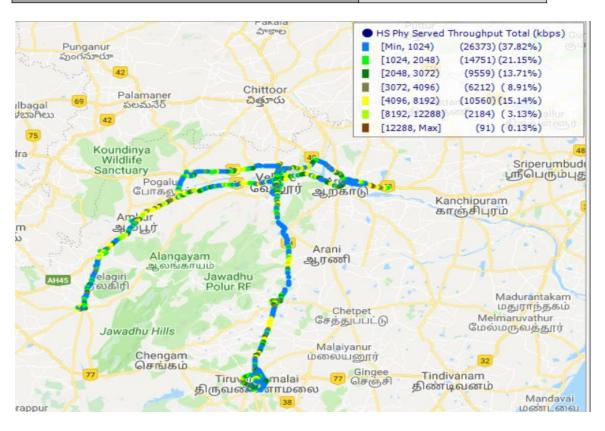
DL throughput	No of Sample	Percentage(%)
>12 Mbps	180056	49.83
8 to 12 Mbps	50995	14.11
4 to 8 Mbps	60408	16.72
3 to 4 Mbps	15460	4.28
2 to 3 Mbps	13141	3.64
1 to 2 Mbps	11255	2.64
0 to 1 Mbps	30012	8.26
Total	361327	100

IV. Dynamic Data Test-3G DL Details

BSNL

Data Statistics - Dynamic Complete SSA 450 Kms

Data KPIs – Overall	3G
Download Throughput (Mbps)	2.27

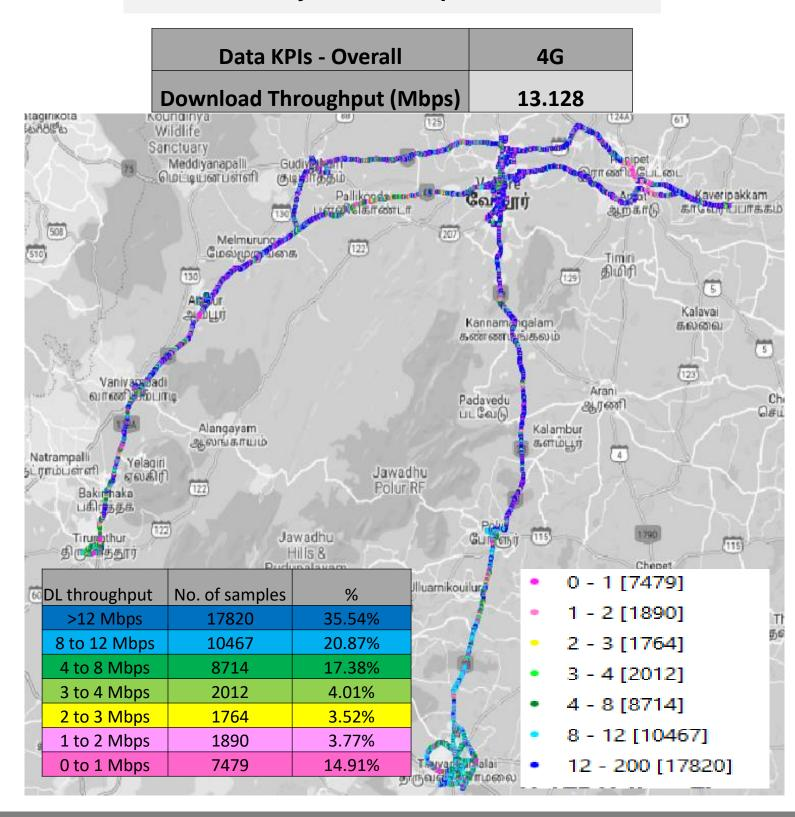


3G-DL throughput	No of Sample	%
0 to 1 Mbps	26363	36.82
1 to 2 Mbps	14751	21.15
2 to 3 Mbps	9559	13.71
3 to 4 Mbps	6212	8.91
4 to 8 Mbps	10560	15.14
8 to 12 Mbps	2184	3.14
>12 Mbps	91	0.13
Total	69730	100

IV. Dynamic Data Test-4G DL Details

JIO

Data Statistics - Dynamic Complete SSA - 450 Kms

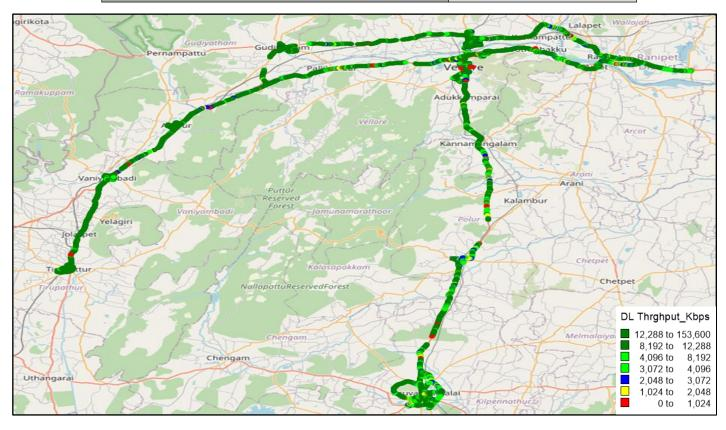


IV. Dynamic Data Test-4G DL Details

VIL

Data Statistics - Dynamic Complete SSA - 450Kms

Data KPIs – Overall	4G
Download Throughput (Mbps)	22.21



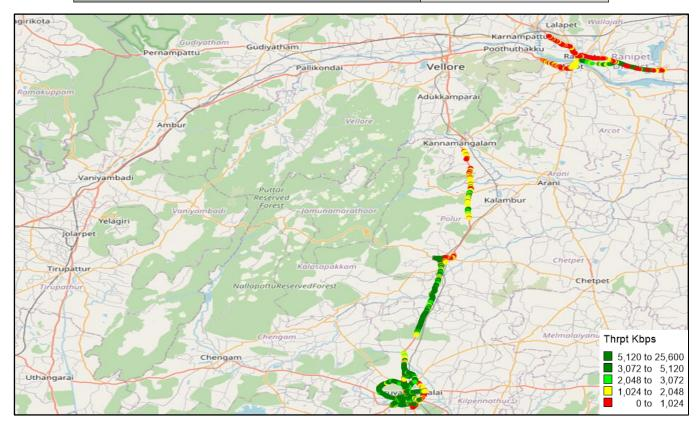
DL throughput	No of Sample	Percentage(%)
>12 Mbps	11053668	48.0
8 to 12 Mbps	1813634	7.9
4 to 8 Mbps	5846729	25.4
3 to 4 Mbps	3167853	13.7
2 to 3 Mbps	493614	2.1
1 to 2 Mbps	456788	2.0
0 to 1 Mbps	219331	1.0
Total	23051717	100

IV. Dynamic Data Test-3G DL Details

VIL

Data Statistics - Dynamic Complete SSA - 160Kms

Data KPIs – Overall	3G
Download Throughput (Mbps)	4.43



DL throughput	No of Sample	Percentage(%)
> 5 Mbps	323883	49.8
3 to 5 Mbps	113804	17.5
2 to 3 Mbps	54106	8.3
1 to 2 Mbps	46343	7.1
0 to 1 Mbps	112412	17.3
Total	650548	100

V. TRAI MySpeed App

AIRTEL

Technology- 4G	New Bus Stand- Vellore	Golden Temple- Vellore	Railway Junction- Katpadi	CMC- Vellore	District Collector Office- Thirupathur	Temple- Thiruvanna malai
Download Speed Mbps	24.11	36.14	50.01	22.74	27.28	26.03
Upload Speed Mbps	30.41	3.17	29.34	11.89	6.19	26.84

BSNL

Technology- 3G/4G	CMC Hospital, Ranipet	Tirupattur Collectorate, Tirupattur	Arunachala Temple, Tiruvannamalai	Golden Temple, Vellore	KATPADI JN, Vellore	NEW Busstand, Vellore
Download Speed Mbps	1.64	2.18	2.31	7.58	1.83	1.81
Upload Speed Mbps	1.32	1.56	1.69	1.70	1.77	1.03

JIO

Technology 4G	CMC HOSPITAL- RANIPET	THIRUPATHUR COLLECTOR OFFICE	THIRUVANNAMAL AI TEMPLE	GOLDEN TEMPLE- VELLORE	RAILWAY STATION- KATPADI	NEW BUS STAND- VELLORE
Download Speed Mbps	31.18	48.24	58.44	28.18	55.26	28.25
Upload Speed Mbps	4.81	7.67	8.87	8.52	8.75	20.24

VIL

Technology- 4G	CMCH Ranipet	Collectrate Tirupattur	Tiruvannamalai Temple	Golden Temple Vellore	Katpadi Railway Stn	New Busstand Vellore
Download Speed Mbps	8.19	17.42	10.06	19.0	24.06	20.91
Upload Speed Mbps	16.34	30.70	9.16	11.85	33.36	18.66

VI. NH/SH Routes covered

NH/SH Routes covered in OADT by Airtel / BSNL / RJIL / VIL						
S.No	No of NH/SH routes	NH routes	SH routes	Distance(Km)		
1	Vellore to Ranipet	NH	-	25		
2	Vellore to Gudiyatham	_	SH	33		
3	Vellore to Tirupattur	NH	SH	90		
4	Vellore to Tiruvannamalai	-	SH	92		